

# Temi di discussione

(Working Papers)

Forecasting US recessions: the role of economic uncertainty

by Valerio Ercolani and Filippo Natoli







# Temi di discussione

(Working Papers)

Forecasting US recessions: the role of economic uncertainty

by Valerio Ercolani and Filippo Natoli

Number 1299 - September 2020

*The papers published in the* Temi di discussione *series describe preliminary results and are made available to the public to encourage discussion and elicit comments.* 

The views expressed in the articles are those of the authors and do not involve the responsibility of the Bank.

*Editorial Board:* Federico Cingano, Marianna Riggi, Monica Andini, Audinga Baltrunaite, Marco Bottone, Davide Delle Monache, Sara Formai, Francesco Franceschi, Salvatore Lo Bello, Juho Taneli Makinen, Luca Metelli, Mario Pietrunti, Marco Savegnago. *Editorial Assistants:* Alessandra Giammarco, Roberto Marano.

ISSN 1594-7939 (print) ISSN 2281-3950 (online)

Printed by the Printing and Publishing Division of the Bank of Italy

### FORECASTING US RECESSIONS: THE ROLE OF ECONOMIC UNCERTAINTY\*

by Valerio Ercolani<sup>\*\*</sup> and Filippo Natoli<sup>\*\*</sup>

#### Abstract

This paper highlights the role of macroeconomic and financial uncertainty in predicting US recessions. In-sample forecasts using probit models indicate that these two variables are the best predictors of recessions at short horizons. Macroeconomic uncertainty has the highest predictive power up to 7 months ahead and becomes the second best predictor – after the yield curve slope – at longer horizons. Using data up to end-2018, out-of-sample forecasts show that uncertainty contributed significantly to lowering the probability of a recession in 2019, which indeed did not occur.

JEL Classification: D81, E32, E37, E44.

**Keywords**: macroeconomic and financial uncertainty, yield curve slope, recession, probit forecasting model.

**DOI:** 10.32057/0.TD.2020.1299

#### Contents

1.	Introduction	.5					
2.	Model and data	.6					
3.	Results	.6					
	3.1 Marginal effects	.7					
	3.2 Model selection and fit	.8					
	3.3 An out-of-sample forecasting exercise	.9					
4.	Conclusions	12					
References							

<sup>&</sup>lt;sup>\*</sup> This article is published in Economics Letters, Volume 193, August 2020.

<sup>\*\*</sup> Bank of Italy, Directorate General for Economics, Statistics and Research.

# **1** Introduction<sup>1</sup>

It is widely recognized that the yield curve slope has been a good predictor of US economic fluctuations since the 1950's (Estrella and Hardouvelis, 1991; Estrella and Mishkin, 1998, among others). More recently, Jurado et al. (2015) have emphasized the role of both macroeconomic and financial uncertainty as key drivers of the business cycle: higher uncertainty dampens investment and hiring hence harming growth. We thus investigate whether indicators of economic uncertainty can improve the prediction performance of the typical recession model that uses the yield slope alone in a probit framework.

The most general version of our empirical model includes, among the regressors, the yield curve slope, the macroeconomic and financial uncertainty indexes of Jurado et al. (2015) and other variables that have proven useful to forecast the business cycle, e.g., the policy uncertainty index as shown by Karnizova and Li (2014).

We find that higher levels of both macro and financial uncertainty raise the probability of a recession at different horizons. Evaluating in-sample predictive ability, we show that macroeconomic uncertainty is the best predictor of recessions occurring up to 7-months ahead, while it becomes the second best—after the yield curve slope—for longer horizons. Financial uncertainty is the second best predictor in the short run.

We then use our best model specifications, which always include macroeconomic uncertainty and the yield curve slope, to make out-of-sample forecasts based on observations ending in December 2018. Our augmented models imply a tiny probability of a recession at the end of 2019 (about 5%), much smaller than the roughly 30% probability predicted by a model based on the slope alone. Economic uncertainty is what makes the difference: accounting for the relatively low level of uncertainty in 2018 has significantly reduced the estimated probability of a subsequent recession. Notice that, indeed, there was no recession in 2019.

On the opposite side, the first quarter of 2020 saw a marked increase in economic uncertainty due to the Covid-19 outbreak. For example, Ercolani and Natoli (2020) show that the high level of the VIX index—which reached its historical peak in March—signals that the current recession could last beyond 2020.

<sup>&</sup>lt;sup>1</sup> The paper is published in Economics Letters, Volume 193, August 2020. We thank Andrea Finicelli and Luca Rossi for helpful comments but any errors remain our own. The views expressed in this paper are those of the authors and do not necessarily reflect those of the Bank of Italy. E-mail: valerio.ercolani@gmail.com, filippo.natoli@bancaditalia.it (corresponding author).

## 2 Model and data

In order to estimate the probability of recession in the US, we rely on the standard probit framework:

$$Prob_t(Rec_{t+h} = 1) = F(\alpha + \beta x_t)$$
(2.1)

where the dependent variable is a dummy equal to one (zero) if the economy is (is not) in an NBER recession (*Rec*) at time t + h, being h the forecast horizon; x represents the set of regressors; F(.) denotes the standard normal cumulative distribution function;  $\alpha$  is a constant.

The variable traditionally used to forecast recessions is the yield curve slope, proxied by the 10-year vs. 3-month yield spread. In addition, we consider the macroeconomic and financial uncertainty indexes developed by Jurado et al. (2015) as proxies for US domestic economic uncertainty; to the best of our knowledge, we are the first to use them within such a setting.<sup>2</sup>

We include other variables whose importance in predicting recessions has been documented in the literature: the US Economic Policy Uncertainty index (EPU); the monthly (log) return on the S&P500 index; the corporate bond spread (yield differential between Moody's AAA corporate bonds and 10-year Treasuries), proxying credit risk in the corporate sector; the 3-month T-bill rate minus expected inflation, i.e., the short-term real interest rate.<sup>3</sup>

## 3 Results

The model is estimated by maximum likelihood using monthly data from January 1972 to December 2018, where predictive horizons *h* range from 1 to 18 months ahead. While the most updated uncertainty series by Jurado et al. (2015) are available up to end-2019, we rely on the end-2018 vintage. Indeed, these series are not real time, but instead obtained as smoothed estimates using all observations; this fact only allows for an out-of-sample forecast that starts from the end of our sample. Therefore, using information up to December 2018, we compute the probability of a recession happening in 2019 and compare

<sup>&</sup>lt;sup>2</sup>Jurado et al. (2015) construct indicators at 1, 3 and 12 months. We use the 12-month ones that are correlated with those at 3-months at 99% (97%) for financial (macroeconomic) uncertainty.

<sup>&</sup>lt;sup>3</sup>The EPU index, together with stock market return, are proposed by Karnizova and Li (2014); real interest rates have been used as a control variable in Wright (2006). The corporate spread is present in Favara et al. (2016) — they include the excess bond premium of Gilchrist and Zakrajšek (2012) as a proxy but, unfortunately there are no recent updates for this series.

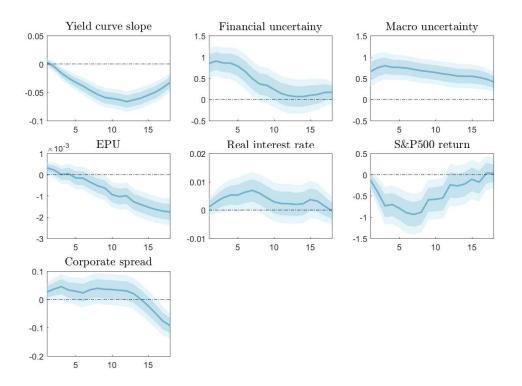


Figure 3.1: Average marginal effects, 1- to 18-month horizons. 68% and 90% confidence bands.

our forecasts with the observed dynamics of the US business cycle.

#### 3.1 Marginal effects

Figure 3.1 shows the average marginal effects of a specification including all the abovelisted variables for all horizons h, with 68% and 90% confidence bands. Our results confirm the predictive power of the slope of the yield curve, whose coefficient is negative and significant at all leads: a flatter yield curve increases the probability of a recession.

The sign of both macroeconomic and financial uncertainty are also expected. A higher uncertainty, both on the financial and macroeconomic side, increases the probability of a recession at any horizon; differently from financial uncertainty, which is significant only for short-run predictions, macroeconomic uncertainty is statistically significant at any horizon.

As for the EPU, the shape of the associated marginal effects is virtually identical to that found in Karnizova and Li (2014), suggesting that an increase in EPU signals a higher recession probability in the short run, whilst a lower probability in the longer run.

Concerning the other regressors, our results are in line with those found in the literature. For example, when significant, the coefficients associated to the S&P500 return is negative and that of the real interest rate is positive. The effect of the corporate spread is less straightforward: at shorter horizons it is positive, which fits with the intuition that higher spreads embody expectations and/or are the cause of worsening economic conditions; at longer horizons it is instead negative, in line with the idea of a financial cycle expansion sowing the seeds of a subsequent correction and, therefore, economic downturn (see, e.g. Borio et al., 2018).

## 3.2 Model selection and fit

In this section, we first test whether "augmented models", which include the uncertainty indexes and other variables on top of the yield curve slope, are better in anticipating recessions than the simplest specification—"slope model"—which features a constant and the slope. Further, we quantify the contribution of each regressor to the in-sample forecasting performance.

Augmented models										
horizon (months)	6	12	18							
regressors	slope real rate S&P500 FinUnc MacroUnc	slope EPU MacroUnc	slope EPU MacroUnc corp spread							
Pseudo R <sup>2</sup> BIC AUROC	0.36 -148.03 0.94	0.30 -157.70 0.91	0.32 -154.53 0.90							
	Slope	models								
horizon (months)	6	12	18							
regressors	slope	slope	slope							
Pseudo R <sup>2</sup> BIC AUROC	0.16 -188.26 0.80	0.27 -159.92 0.88	0.22 -171.37 0.86							

#### Table 1: Goodness-of-fit measures.

As for the first task, we consider three horizons (6, 12, and 18 months) and, for each of them, we select the most parsimonious specification by including only the regressors whose marginal effects are significant (e.g., slope, EPU, and macro uncertainty at 12-month horizon): these are the augmented models. Table 1 shows that the latter always perform better than slope models in terms of Pseudo  $R^2$ , BIC (Bayesian Information Cri-

horizons	1	2	3	4	5	6	7	8	9	10	11	12	13	14	15	16	17	18
slope	0.02	0.05	0.08	0.11	0.14	0.16	0.19	0.22	0.24	0.26	0.27	0.27	0.27	0.27	0.26	0.25	0.24	0.22
FinUnc	0.25	0.24	0.21	0.18	0.15	0.13	0.10	0.08	0.06	0.04	0.03	0.02	0.02	0.01	0.01	0.00	0.00	0.00
MacroUnc	0.35	0.34	0.32	0.30	0.27	0.25	0.22	0.19	0.17	0.15	0.13	0.12	0.11	0.10	0.09	0.08	0.07	0.05
EPU	0.07	0.06	0.05	0.04	0.02	0.02	0.01	0.00	0.00	0.00	0.00	0.00	0.01	0.01	0.02	0.03	0.04	0.05
Real inv cost	0.00	0.00	0.01	0.01	0.02	0.02	0.02	0.03	0.03	0.02	0.03	0.03	0.03	0.03	0.03	0.03	0.03	0.03
S&P500 ret	0.03	0.05	0.07	0.06	0.06	0.06	0.05	0.04	0.02	0.02	0.01	0.00	0.00	0.00	0.00	0.00	0.00	0.00
corp spr	0.03	0.02	0.01	0.01	0.00	0.00	0.00	0.00	0.01	0.01	0.01	0.02	0.02	0.03	0.04	0.05	0.07	0.08

Table 2: Pseudo R<sup>2</sup> of single-variable models. First (second) best highlighted in dark (light) brown.

terion) and AUROC (Area Under ROC curve), where higher values are associated with higher predictive power.<sup>4</sup> Notice that macro uncertainty is present in all the augmented specifications, which highlights its empirical relevance in anticipating recessions; at the 6-month horizon, financial uncertainty is also present.

Concerning the second point, Table 2 shows Pseudo  $R^2$  for models containing only one regressor at a time, on top of the constant, for horizons up to 18 months. The results are overall consistent with those of Table 1. Macroeconomic uncertainty is the best predictor up to the 7-month horizon, while it becomes the second best, after the slope, from 8 months onwards. Financial uncertainty is the second best predictor up to the 5-month horizon.

## 3.3 An out-of-sample forecasting exercise

Out-of-sample forecasts are produced using the slope model and the augmented specifications of Table 1, as well as a model including only macroeconomic and financial uncertainty ("uncertainty model"). Figure 3.2 shows predictions at 6, 12 and 18 months. The out-of-sample period, starting in January 2019, is denoted by gray shaded areas; the slope, augmented and uncertainty model(s) are represented by blue, orange and green lines. As common practice, probabilities are shifted *h* months ahead to be located exactly when recession is predicted.

Two results stand out. First, except at the very end of the 6-month forecast, the augmented models imply a much lower recession probability than what the slope model does. For example, at 12-month horizon—which ended in December 2019 without recessions—

<sup>&</sup>lt;sup>4</sup>The Pseudo  $R^2$  is the one proposed by Estrella (1998). The BIC, that penalizes the inclusion of additional regressors, is computed as in Wright (2006). As for the AUROC, we compute the so-called ROC (Receiver Operating Characteristics) curve following Berge and Jordà (2011); the AUROC is the area below such a curve, ranging between 0 and 1.

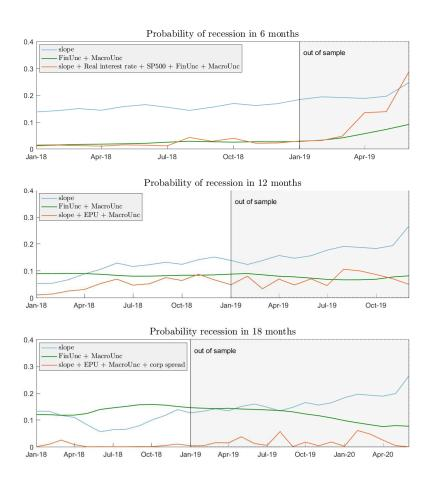


Figure 3.2: Recession probabilities at different horizons. Slope model (blue lines), augmented model (red lines) and uncertainty model (green lines).

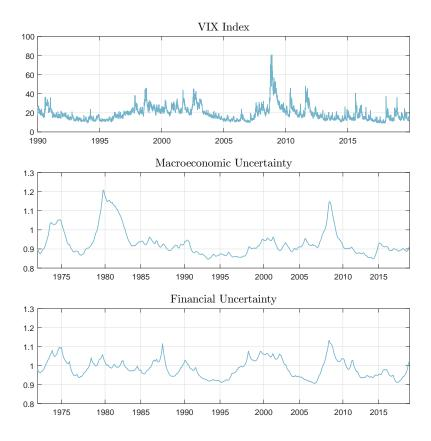


Figure 3.3: Uncertainty measures over time.

the slope model predicts recession with probability close to 30%, while the augmented model with probability around 5%.<sup>5</sup>

Second, macroeconomic and financial uncertainty significantly contribute to reduce recession probabilities, especially in the out-of-sample period where green lines are substantially below blue lines (at any horizon). Arguably, this can be accounted for by the relatively low levels of macro and financial uncertainty prevailing during the last part of the sample. As Figure 3.3 shows both variables, as well as the popular VIX index, have remained around their historically low levels during the last years. According to the literature, low uncertainty sustains economic growth, therefore shrinking recession probabilities in our model.

Finally, Figure 3.4 shows that, for the 12-month horizon, recession probabilities associated to the augmented model are statistically different from the ones of the slope model.

<sup>&</sup>lt;sup>5</sup>Notice that 2020:Q2, which subsumes the last observations of our 18-month forecast, is characterized by a recession due to the effects of Covid-19. Obviously, this fact could not be forecasted with information up to end-2018.

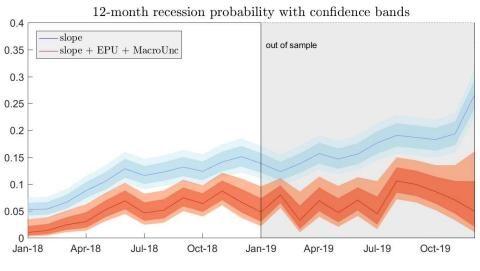


Figure 3.4: Out-of-sample forecasts. 68% and 90% confidence bands.

We indeed report 68% and 90% bands as shaded areas around estimated probabilities.

## 4 Conclusions

We have shown that both macroeconomic and financial uncertainty can play an important role, together with the yield curve slope, in predicting economic downturns in the United States. Using data up to December 2018, uncertainty indicators have contributed to significantly reduce the estimated probability of a recession during 2019, which ended with no recession.

## References

- Berge, T. J., Jordà, Ó., 2011. Evaluating the classification of economic activity into recessions and expansions. American Economic Journal: Macroeconomics 3 (2), 246–77.
- Borio, C. E., Drehmann, M., Xia, F. D., 2018. The financial cycle and recession risk. BIS Quarterly Review December.
- Ercolani, V., Natoli, F., May 2020. Market volatility and the length of the covid-19 recession. Econbrowser.
- Estrella, A., 1998. A new measure of fit for equations with dichotomous dependent variables. Journal of business & economic statistics 16 (2), 198–205.

- Estrella, A., Hardouvelis, G. A., 1991. The term structure as a predictor of real economic activity. The journal of Finance 46 (2), 555–576.
- Estrella, A., Mishkin, F. S., 1998. Predicting us recessions: Financial variables as leading indicators. Review of Economics and Statistics 80 (1), 45–61.
- Favara, G., Gilchrist, S., Lewis, K. F., Zakrajsek, E., et al., 2016. Recession risk and the excess bond premium. Tech. rep., Board of Governors of the Federal Reserve System (US).
- Gilchrist, S., Zakrajšek, E., 2012. Credit spreads and business cycle fluctuations. American Economic Review 102 (4), 1692–1720.
- Jurado, K., Ludvigson, S. C., Ng, S., 2015. Measuring uncertainty. American Economic Review 105 (3), 1177–1216.
- Karnizova, L., Li, J. C., 2014. Economic policy uncertainty, financial markets and probability of us recessions. Economics Letters 125 (2), 261–265.
- Wright, J. H., 2006. The yield curve and predicting recessions. FEDs Working Paper.

#### RECENTLY PUBLISHED "TEMI" (\*)

- N. 1271 An analysis of sovereign credit risk premia in the euro area: are they explained by local or global factors?, by Sara Cecchetti (March 2020).
- N. 1272 Mutual funds' performance: the role of distribution networks and bank affiliation, by Giorgio Albareto, Andrea Cardillo, Andrea Hamaui and Giuseppe Marinelli (April 2020).
- N. 1273 Immigration and the fear of unemployment: evidence from individual perceptions in Italy, by Eleonora Porreca and Alfonso Rosolia (April 2020).
- N. 1274 Bridge Proxy-SVAR: estimating the macroeconomic effects of shocks identified at high-frequency, by Andrea Gazzani and Alejandro Vicondoa (April 2020).
- N. 1275 Monetary policy gradualism and the nonlinear effects of monetary shocks, by Luca Metelli, Filippo Natoli and Luca Rossi (April 2020).
- N. 1276 Spend today or spend tomorrow? The role of inflation expectations in consumer behaviour, by Concetta Rondinelli and Roberta Zizza (April 2020).
- N. 1277 Going the extra mile: effort by workers and job-seekers, by Matthias S. Hertweck, Vivien Lewis and Stefania Villa (June 2020).
- N. 1278 *Trainspotting: board appointments in private firms*, by Audinga Baltrunaite and Egle Karmaziene (June 2020).
- N. 1279 *The role of bank supply in the Italian credit market: evidence from a new regional survey*, by Andrea Orame (June 2020).
- N. 1280 The non-linear effects of the Fed asset purchases, by Alessio Anzuini (June 2020).
- N. 1281 The effects of shop opening hours deregulation: evidence from Italy, by Lucia Rizzica, Giacomo Roma and Gabriele Rovigatti (June 2020).
- N. 1282 *How do house prices respond to mortgage supply*?, by Guglielmo Barone, Francesco David, Guido de Blasio and Sauro Mocetti (June 2020).
- N. 1283 *The macroeconomics of hedging income shares*, by Adriana Grasso, Juan Passadore and Facundo Piguillem (June 2020).
- N. 1284 Uncertainty matters: evidence from a high-frequency identification strategy, by Piergiorgio Alessandri, Andrea Gazzani and Alejandro Vicondoa (June 2020).
- N. 1285 *The economic drivers of volatility and uncertainty*, by Andrea Carriero, Francesco Corsello and Massimiliano Marcellino (July 2020).
- N. 1286 *Protectionism and the effective lower bound in the euro area*, by Pietro Cova, Alessandro Notarpietro and Massimiliano Pisani (July 2020).
- N. 1287 *Court efficiency and aggregate productivity: the credit channel*, by Guzmán González-Torres and Giacomo Rodano (July 2020).
- N. 1288 *The time-varying risk of Italian GDP*, by Fabio Busetti, Michele Caivano, Davide Delle Monache and Claudia Pacella (July 2020).
- N. 1289 *Trade shocks and credit reallocation*, by Stefano Federico, Fadi Hassan and Veronica Rappoport (July 2020).
- N. 1290 The impact of the IRB approach on the relationship between the cost of credit for public companies and financial market conditions, by Raffaele Gallo (July 2020).

<sup>(\*)</sup> Requests for copies should be sent to:

Banca d'Italia – Servizio Studi di struttura economica e finanziaria – Divisione Biblioteca e Archivio storico – Via Nazionale, 91 – 00184 Rome – (fax 0039 06 47922059). They are available on the Internet www.bancaditalia.it.

2018

- ACCETTURO A., V. DI GIACINTO, G. MICUCCI and M. PAGNINI, Geography, productivity and trade: does selection explain why some locations are more productive than others?, Journal of Regional Science, v. 58, 5, pp. 949-979, WP 910 (April 2013).
- ADAMOPOULOU A. and E. KAYA, *Young adults living with their parents and the influence of peers*, Oxford Bulletin of Economics and Statistics, v. 80, pp. 689-713, WP 1038 (November 2015).
- ANDINI M., E. CIANI, G. DE BLASIO, A. D'IGNAZIO and V. SILVESTRINI, *Targeting with machine learning:* an application to a tax rebate program in Italy, Journal of Economic Behavior & Organization, v. 156, pp. 86-102, WP 1158 (December 2017).
- BARONE G., G. DE BLASIO and S. MOCETTI, *The real effects of credit crunch in the great recession: evidence from Italian provinces*, Regional Science and Urban Economics, v. 70, pp. 352-59, **WP 1057 (March 2016)**.
- BELOTTI F. and G. ILARDI Consistent inference in fixed-effects stochastic frontier models, Journal of Econometrics, v. 202, 2, pp. 161-177, WP 1147 (October 2017).
- BERTON F., S. MOCETTI, A. PRESBITERO and M. RICHIARDI, *Banks, firms, and jobs,* Review of Financial Studies, v.31, 6, pp. 2113-2156, WP 1097 (February 2017).
- BOFONDI M., L. CARPINELLI and E. SETTE, *Credit supply during a sovereign debt crisis*, Journal of the European Economic Association, v.16, 3, pp. 696-729, WP 909 (April 2013).
- BOKAN N., A. GERALI, S. GOMES, P. JACQUINOT and M. PISANI, EAGLE-FLI: a macroeconomic model of banking and financial interdependence in the euro area, Economic Modelling, v. 69, C, pp. 249-280, WP 1064 (April 2016).
- BRILLI Y. and M. TONELLO, Does increasing compulsory education reduce or displace adolescent crime? New evidence from administrative and victimization data, CESifo Economic Studies, v. 64, 1, pp. 15–4, WP 1008 (April 2015).
- BUONO I. and S. FORMAI *The heterogeneous response of domestic sales and exports to bank credit shocks,* Journal of International Economics, v. 113, pp. 55-73, WP 1066 (March 2018).
- BURLON L., A. GERALI, A. NOTARPIETRO and M. PISANI, Non-standard monetary policy, asset prices and macroprudential policy in a monetary union, Journal of International Money and Finance, v. 88, pp. 25-53, WP 1089 (October 2016).
- CARTA F. and M. DE PHLIPPIS, You've Come a long way, baby. Husbands' commuting time and family labour supply, Regional Science and Urban Economics, v. 69, pp. 25-37, WP 1003 (March 2015).
- CARTA F. and L. RIZZICA, *Early kindergarten, maternal labor supply and children's outcomes: evidence from Italy*, Journal of Public Economics, v. 158, pp. 79-102, WP 1030 (October 2015).
- CASIRAGHI M., E. GAIOTTI, L. RODANO and A. SECCHI, A "Reverse Robin Hood"? The distributional implications of non-standard monetary policy for Italian households, Journal of International Money and Finance, v. 85, pp. 215-235, WP 1077 (July 2016).
- CIANI E. and C. DEIANA, *No Free lunch, buddy: housing transfers and informal care later in life*, Review of Economics of the Household, v.16, 4, pp. 971-1001, **WP 1117 (June 2017).**
- CIPRIANI M., A. GUARINO, G. GUAZZAROTTI, F. TAGLIATI and S. FISHER, *Informational contagion in the laboratory*, Review of Finance, v. 22, 3, pp. 877-904, WP 1063 (April 2016).
- DE BLASIO G, S. DE MITRI, S. D'IGNAZIO, P. FINALDI RUSSO and L. STOPPANI, *Public guarantees to SME borrowing*. A RDD evaluation, Journal of Banking & Finance, v. 96, pp. 73-86, WP 1111 (April 2017).
- GERALI A., A. LOCARNO, A. NOTARPIETRO and M. PISANI, *The sovereign crisis and Italy's potential output*, Journal of Policy Modeling, v. 40, 2, pp. 418-433, **WP 1010 (June 2015).**
- LIBERATI D., An estimated DSGE model with search and matching frictions in the credit market, International Journal of Monetary Economics and Finance (IJMEF), v. 11, 6, pp. 567-617, WP 986 (November 2014).
- LINARELLO A., Direct and indirect effects of trade liberalization: evidence from Chile, Journal of Development Economics, v. 134, pp. 160-175, WP 994 (December 2014).
- NATOLI F. and L. SIGALOTTI, *Tail co-movement in inflation expectations as an indicator of anchoring,* International Journal of Central Banking, v. 14, 1, pp. 35-71, WP 1025 (July 2015).
- NUCCI F. and M. RIGGI, *Labor force participation, wage rigidities, and inflation,* Journal of Macroeconomics, v. 55, 3 pp. 274-292, WP 1054 (March 2016).
- RIGON M. and F. ZANETTI, *Optimal monetary policy and fiscal policy interaction in a non\_ricardian economy,* International Journal of Central Banking, v. 14 3, pp. 389-436, WP 1155 (December 2017).

SEGURA A., Why did sponsor banks rescue their SIVs?, Review of Finance, v. 22, 2, pp. 661-697, WP 1100 (February 2017).

2019

- ALBANESE G., M. CIOFFI and P. TOMMASINO, *Legislators' behaviour and electoral rules: evidence from an Italian reform*, European Journal of Political Economy, v. 59, pp. 423-444, **WP 1135 (September 2017).**
- APRIGLIANO V., G. ARDIZZI and L. MONTEFORTE, Using the payment system data to forecast the economic activity, International Journal of Central Banking, v. 15, 4, pp. 55-80, WP 1098 (February 2017).
- ARNAUDO D., G. MICUCCI, M. RIGON and P. ROSSI, Should I stay or should I go? Firms' mobility across banks in the aftermath of the financial crisis, Italian Economic Journal / Rivista italiana degli economisti, v. 5, 1, pp. 17-37, WP 1086 (October 2016).
- BASSO G., F. D'AMURI and G. PERI, *Immigrants, labor market dynamics and adjustment to shocks in the euro area,* IMF Economic Review, v. 67, 3, pp. 528-572, WP 1195 (November 2018).
- BATINI N., G. MELINA and S. VILLA, *Fiscal buffers, private debt, and recession: the good, the bad and the ugly,* Journal of Macroeconomics, v. 62, WP 1186 (July 2018).
- BURLON L., A. NOTARPIETRO and M. PISANI, *Macroeconomic effects of an open-ended asset purchase programme*, Journal of Policy Modeling, v. 41, 6, pp. 1144-1159, WP 1185 (July 2018).
- BUSETTI F. and M. CAIVANO, Low frequency drivers of the real interest rate: empirical evidence for advanced economies, International Finance, v. 22, 2, pp. 171-185, WP 1132 (September 2017).
- CAPPELLETTI G., G. GUAZZAROTTI and P. TOMMASINO, *Tax deferral and mutual fund inflows: evidence from a quasi-natural experiment*, Fiscal Studies, v. 40, 2, pp. 211-237, **WP 938 (November 2013).**
- CARDANI R., A. PACCAGNINI and S. VILLA, Forecasting with instabilities: an application to DSGE models with financial frictions, Journal of Macroeconomics, v. 61, WP 1234 (September 2019).
- CHIADES P., L. GRECO, V. MENGOTTO, L. MORETTI and P. VALBONESI, Fiscal consolidation by intergovernmental transfers cuts? The unpleasant effect on expenditure arrears, Economic Modelling, v. 77, pp. 266-275, WP 985 (July 2016).
- CIANI E., F. DAVID and G. DE BLASIO, *Local responses to labor demand shocks: a re-assessment of the case of Italy*, Regional Science and Urban Economics, v. 75, pp. 1-21, WP 1112 (April 2017).
- CIANI E. and P. FISHER, *Dif-in-dif estimators of multiplicative treatment effects*, Journal of Econometric Methods, v. 8. 1, pp. 1-10, WP 985 (November 2014).
- CIAPANNA E. and M. TABOGA, *Bayesian analysis of coefficient instability in dynamic regressions*, Econometrics, MDPI, Open Access Journal, v. 7, 3, pp.1-32, WP 836 (November 2011).
- COLETTA M., R. DE BONIS and S. PIERMATTEI, *Household debt in OECD countries: the role of supply-side* and demand-side factors, Social Indicators Research, v. 143, 3, pp. 1185–1217, **WP 989 (November** 2014).
- COVA P., P. PAGANO and M. PISANI, *Domestic and international effects of the Eurosystem Expanded Asset Purchase Programme*, IMF Economic Review, v. 67, 2, pp. 315-348, WP 1036 (October 2015).
- ERCOLANI V. and J. VALLE E AZEVEDO, *How can the government spending multiplier be small at the zero lower bound?*, Macroeconomic Dynamics, v. 23, 8. pp. 3457-2482, **WP 1174 (April 2018).**
- FERRERO G., M. GROSS and S. NERI, *On secular stagnation and low interest rates: demography matters,* International Finance, v. 22, 3, pp. 262-278, **WP 1137 (September 2017).**
- FOA G., L. GAMBACORTA, L. GUISO and P. E. MISTRULLI, *The supply side of household finance*, Review of Financial Studies, v.32, 10, pp. 3762-3798, **WP 1044 (November 2015).**
- GIORDANO C., M. MARINUCCI and A. SILVESTRINI, *The macro determinants of firms' and households' investment: evidence from Italy*, Economic Modelling, v. 78, pp. 118-133, WP 1167 (March 2018).
- GOMELLINI M., D. PELLEGRINO and F. GIFFONI, *Human capital and urban growth in Italy*,1981-2001, Review of Urban & Regional Development Studies, v. 31, 2, pp. 77-101, **WP 1127 (July 2017).**
- MAGRI S., Are lenders using risk-based pricing in the Italian consumer loan market? The effect of the 2008 crisis, Journal of Credit Risk, v. 15, 1, pp. 27-65, WP 1164 (January 2018).
- MAKINEN T., A. MERCATANTI and A. SILVESTRINI, *The role of financial factors for european corporate investment*, Journal of International Money and Finance, v. 96, pp. 246-258, **WP 1148 (October 2017).**
- MIGLIETTA A., C. PICILLO and M. PIETRUNTI, *The impact of margin policies on the Italian repo market*, The North American Journal of Economics and Finance, v. 50, **WP 1028 (October 2015).**

- MONTEFORTE L. and V. RAPONI, Short-term forecasts of economic activity: are fortnightly factors useful?, Journal of Forecasting, v. 38, 3, pp. 207-221, WP 1177 (June 2018).
- NERI S. and A. NOTARPIETRO, Collateral constraints, the zero lower bound, and the debt-deflation mechanism, Economics Letters, v. 174, pp. 144-148, WP 1040 (November 2015).
- PEREDA FERNANDEZ S., *Teachers and cheaters. Just an anagram?*, Journal of Human Capital, v. 13, 4, pp. 635-669, WP 1047 (January 2016).
- RIGGI M., Capital destruction, jobless recoveries, and the discipline device role of unemployment, Macroeconomic Dynamics, v. 23, 2, pp. 590-624, WP 871 (July 2012).

2020

- BRIPI F., D. LOSCHIAVO and D. REVELLI, Services trade and credit frictions: evidence with matched bank *firm data*, The World Economy, v. 43, 5, pp. 1216-1252, WP 1110 (April 2017).
- COIBION O., Y. GORODNICHENKO and T. ROPELE, *Inflation expectations and firms' decisions: new causal evidence*, Quarterly Journal of Economics, v. 135, 1, pp. 165-219, WP 1219 (April 2019).
- CORSELLO F. and V. NISPI LANDI, *Labor market and financial shocks: a time-varying analysis*, Journal of Money, Credit and Banking, v. 52, 4, pp. 777-801, **WP 1179 (June 2018).**
- D'IGNAZIO A. and C. MENON, *The causal effect of credit Guarantees for SMEs: evidence from Italy,* The Scandinavian Journal of Economics, v. 122, 1, pp. 191-218, **WP 900 (February 2013).**
- RAINONE E. and F. VACIRCA, *Estimating the money market microstructure with negative and zero interest rates*, Quantitative Finance, v. 20, 2, pp. 207-234, WP 1059 (March 2016).
- RIZZICA L., Raising aspirations and higher education. Evidence from the UK's widening participation policy, Journal of Labor Economics, v. 38, 1, pp. 183-214, WP 1188 (September 2018).

#### FORTHCOMING

- ARDUINI T., E. PATACCHINI and E. RAINONE, *Treatment effects with heterogeneous externalities*, Journal of Business & Economic Statistics, **WP 974 (October 2014).**
- BALTRUNAITE A., C. GIORGIANTONIO, S. MOCETTI and T. ORLANDO, *Discretion and supplier selection in public procurement*, Journal of Law, Economics, and Organization, WP 1178 (June 2018).
- BOLOGNA P., A. MIGLIETTA and A. SEGURA, *Contagion in the CoCos market? A case study of two stress events*, International Journal of Central Banking, WP 1201 (November 2018).
- BOTTERO M., F. MEZZANOTTI and S. LENZU, *Sovereign debt exposure and the Bank Lending Channel: impact on credit supply and the real economy,* Journal of International Economics, **WP 1032 (October 2015).**
- BRONZINI R., G. CARAMELLINO and S. MAGRI, Venture capitalists at work: a Diff-in-Diff approach at latestages of the screening process, Journal of Business Venturing, WP 1131 (September 2017).
- BRONZINI R., S. MOCETTI and M. MONGARDINI, *The economic effects of big events: evidence from the Great Jubilee 2000 in Rome*, Journal of Regional Science, WP 1208 (February 2019).
- COVA P. and F. NATOLI, *The risk-taking channel of international financial flows*, Journal of International Money and Finance, **WP 1152 (December 2017).**
- COVA P., P. PAGANO, A. NOTARPIETRO and M. PISANI, Secular stagnation, R&D, public investment and monetary policy: a global-model perspective, Macroeconomic Dynamics, WP 1156 (December 2017).
- DEL PRETE S. and S. FEDERICO, *Do links between banks matter for bilateral trade? Evidence from financial crises*, Review of World Economics, WP 1217 (April 2019).
- GERALI A. and S. NERI, *Natural rates across the Atlantic*, Journal of Macroeconomics, WP 1140 (September 2017).
- LIBERATI D. and M. LOBERTO, *Taxation and housing markets with search frictions*, Journal of Housing Economics, WP 1105 (March 2017).
- LOSCHIAVO D., Household debt and income inequality: evidence from Italian survey data, Review of Income and Wealth, WP 1095 (January 2017).
- MOCETTI S., G. ROMA and E. RUBOLINO, *Knocking on parents' doors: regulation and intergenerational mobility*, Journal of Human Resources, WP 1182 (July 2018).

- NISPI LANDI V. and A. SCHIAVONE, *The effectiveness of capital controls*, Open Economies Review, **WP 1200** (November 2018).
- PANCRAZI R. and M. PIETRUNTI, *Natural expectations and home equity extraction*, Journal of Housing Economics, WP 984 (November 2014).
- PEREDA FERNANDEZ S., Copula-based random effects models for clustered data, Journal of Business & Economic Statistics, WP 1092 (January 2017).

RAINONE E., The network nature of otc interest rates, Journal of Financial Markets, WP 1022 (July 2015).

- SANTIONI, R., F. SCHIANTARELLI and P. STRAHAN, *Internal capital markets in times of crisis: the benefit of group affiliation*, Review of Finance, WP 1146 (October 2017).
- SCHIANTARELLI F., M. STACCHINI and P. STRAHAN, Bank Quality, judicial efficiency and loan repayment delays in Italy, Journal of Finance, WP 1072 (July 2016).