

# Temi di discussione

(Working Papers)

How do house prices respond to mortgage supply?

by Guglielmo Barone, Francesco David, Guido de Blasio and Sauro Mocetti





# Temi di discussione

(Working Papers)

How do house prices respond to mortgage supply?

by Guglielmo Barone, Francesco David, Guido de Blasio and Sauro Mocetti

Number 1282 - June 2020

The papers published in the Temi di discussione series describe preliminary results and are made available to the public to encourage discussion and elicit comments.

The views expressed in the articles are those of the authors and do not involve the responsibility of the Bank.

Editorial Board: Federico Cingano, Marianna Riggi, Monica Andini, Audinga BALTRUNAITE, MARCO BOTTONE, DAVIDE DELLE MONACHE, SARA FORMAI, FRANCESCO FRANCESCHI, SALVATORE LO BELLO, JUHO TANELI MAKINEN, LUCA METELLI, MARIO PIETRUNTI, MARCO SAVEGNAGO. Editorial Assistants: Alessandra Giammarco, Roberto Marano.

ISSN 1594-7939 (print) ISSN 2281-3950 (online)

Printed by the Printing and Publishing Division of the Bank of Italy

## HOW DO HOUSE PRICES RESPOND TO MORTGAGE SUPPLY?

by Guglielmo Barone<sup>\*</sup>, Francesco David<sup>\*\*</sup>, Guido de Blasio<sup>\*\*\*</sup> and Sauro Mocetti<sup>\*\*\*</sup>

#### Abstract

We examine the impact of household mortgages on house prices. Using biannual data on Italian cities for the years 2003-2015, we build an exogenous and fully data-driven indicator of mortgage supply stances and use it as an instrument for actual extended mortgages. Our results indicate that mortgages have a positive and significant causal effect on house prices, with an estimated elasticity of around 0.1. The estimated effect is larger during the expansionary phase of the housing cycle. We also find evidence of significant spatial heterogeneity: mortgages push real estate values higher in cities where the housing supply curve is less elastic or households are more dependent on external finance.

JEL Classification: G21, R21, R51.

**Keywords**: mortgage supply, house prices, local housing market. **DOI:** 10.32057/0.TD.2020.1282

#### Contents

1.	Introduction	5
2.	Data	7
3.	Empirical strategy	10
4.	Results	12
	4.1 Predicted and actual mortgage supply	12
	4.2 The causal effect of mortgages on house prices	15
	4.3 Heterogeneous effects	17
5.	Implications and conclusions	20
Re	eferences	22

<sup>&</sup>lt;sup>\*</sup> University of Padua, Department of Economics and Management.

<sup>\*\*</sup> Bank of Italy, Regional Economic Research Division, Palermo Branch.

<sup>\*\*\*\*</sup> Bank of Italy, DG for Economics, Statistics and Research, Structural Economic Analysis Directorate.

#### 1. Introduction<sup>1</sup>

In the last two decades, real estate and mortgage markets in advanced economies have been characterized by large co-movements: while before the Great Recession the housing boom has been accompanied by easy access for households to the mortgage market, these trends have reversed in the following years.

Understanding whether and to what extent credit supply affects house prices is of the utmost importance since real estate plays a key role along several dimensions. Under the urban economics perspective, the cost of housing largely shapes households' mobility and firms' location choices. However, house prices play a crucial role also at the macroeconomic level. For example, property values affect households' consumption through wealth effects. Moreover, real estate is typically used as collateral, thus having feedback effects on credit supply and amplifying the business cycle. Therefore, and unsurprisingly, house prices have gained increasing attention among monetary authorities and financial regulators.

From an empirical point of view, establishing a causal link between lending policies and the real estate market is very challenging as reverse causality and omitted variable biases are both rampant issues. On the one hand, there could be reverse causation: surging house prices may lead households to demand larger mortgages, as they cannot finance the increased cost of housing. Moreover, the credit supply likely depends on the price of assets, which may be used as collateral (i.e., lenders may be willing to lend more when collateral values increase). On the other hand, the omitted variable bias is also likely to be at work: both house prices and credit volumes are of course (simultaneously) exposed to other economic conditions, such as an income or a population shock.

These identification issues have hampered credible empirical studies, which are relatively few. Mian and Sufi (2009) show that in the years preceding the financial crisis, within a given county in the US, house prices increase disproportionately more for ZIP codes with a disproportionately large share of subprime borrowers. Glaeser et al. (2013) show that interest rates and approval

<sup>&</sup>lt;sup>1</sup> We thank Gabriel Ahlfeldt, Vernon Henderson, Tullio Jappelli, Paolo Mistrulli, Alfonso Rosolia, Annalisa Scognamiglio, Paolo Sestito, Enrico Sette and participants at the 7<sup>th</sup> European Meeting of the Urban Economics Association (Copenhagen, May 2017), the 26<sup>th</sup> International Rome Conference on Money, Banking and Finance (Palermo, December 2017), the Meeting of the Household Finance and Consumption Network (Krakow, June 2019) and at seminars at the Bank of Italy and University of Barcelona for their useful comments. The views expressed in this paper are those of the authors and do not necessarily reflect those of the institutions to which they belong.

rates are correlated with house prices in the US but they cannot explain most of their variation, even though their estimated impact varies considerably according to the temporal window they consider. According to Favara and Imbs (2015), none of the previous empirical papers convincingly identified a causal nexus. They exploit the post-1994 US branching deregulation to compare the mortgage origination of previously regulated and hence affected lenders to that of independent mortgage lenders, included in the control group. They find that the increase in mortgage supply attributable to branching deregulation raised annual house price growth, with an estimated elasticity slightly larger than 0.1. Di Maggio and Kermani (2017) exploit the fact that in the US, starting from 1999, some states adopted antipredatory-lending (APL) laws limiting mortgages to riskier borrowers and that, in 2004, national banks were exempted from state-level APL laws. They find that the increase in house price growth.<sup>2</sup>

In this paper, we provide causal evidence on the effect of mortgage supply on house price using a different empirical strategy. We look at Italian cities in the 2003-2015 period and adopt an instrumental variable approach, inspired by Greenstone et al. (2020), and used by Barone et al. (2018) and Berton et al. (2018). The intuition underlying our identification strategy is as follows: first, by examining the dynamics of mortgages extended by different banks to the same city (therefore facing the same local demand) we obtain a proxy of the tightness of lending policies for each bank; second, each city is exposed to overall tighter lending policies if banks with tighter credit orientation have a greater market share. More formally, our strategy exploits bank-city-time data on mortgage dynamics to isolate the portion that can be attributed to supply factors. Then, we map bank-time supply stances into the citytime dimension by means of the beginning-of-the-period bank-city shares. Finally, the predicted city-time mortgage growth rate is used as instrument for the actual one. We find that changes in house prices are causally affected by changes in household mortgages, with a positive and mild elasticity (around 0.1). Interestingly, the impact on house prices is higher during housing market boom periods, thus suggesting that easier lending conditions can underpin "irrational exuberance" and housing price growth. Exploring cross-sectional heterogeneity, we show that the impact of mortgage supply on house prices is higher in more densely populated

<sup>&</sup>lt;sup>2</sup> Basten and Koch (2015) examine the causal effect in the opposite direction, i.e. from house prices to mortgage demand by exploiting immigration as exogenous shock to house prices. However, one may argue that demographic shock may also affect credit demand.

cities: this result might reflect the fact that cities with a lower extent of developable land, and therefore with a more rigid housing supply, are more sensitive to variation in the housing demand. Finally, we show that the impact of mortgage supply is higher in cities that are more dependent upon external finance, i.e. cities with a lower per capital financial wealth with respect to housing cost, because of the more binding role of liquidity constraints.

We contribute to the literature on two main aspects. Firstly, with respect to previous contributions that exploit quasi-experimental settings due to changes in the regulation of banking activity, our approach has the advantage of being easily replicable across different periods and different countries since it is not chained to specific policy changes. Beyond being more generalizable, this exogenous source of variation is appealing also because it allows studying the impact of mortgages for both normal times and exceptional circumstances. Indeed, we show that the impact of mortgages on house prices might vary considerably over the business cycle. Secondly, we study a country other than the US that shares the main features of the housing market in other EU countries such as lower household indebtedness and lower housing supply elasticity (Caldera and Johansson, 2013). It is worth noting that these structural features might lead to asymmetric impacts of the same credit shock on house prices across areas. As a matter of fact, our results suggest that local characteristics, such as the elasticity of housing supply and financial constraints, are key mediating factors in the relation between the supply of mortgages and property values.

The remainder of the paper is structured as follows. In Section 2 we describe the data and provide some descriptive evidence. In Section 3 we discuss the empirical strategy and the identification issues. Section 4 presents the results. Section 5 concludes the paper.

#### 2. Data

Our dataset is based on two main data sources. First, outstanding mortgages are drawn from the Credit Register (CR) database, managed by the Bank of Italy (BoI). For each borrower, banks have to report to the Register, on a monthly basis, the amount of each credit position for all loans exceeding a minimum threshold (above 75,000 Euros until December 2008 and above 30,000 afterwards), plus all nonperforming loans. These data can be taken as a census of the outstanding mortgages to households. By using the residence of the borrower, we aggregate

these individual-level data at the local labour market (LLM) level.<sup>3</sup> We have about 600 LLMs<sup>4</sup>, which represent our (functional) definition of the city.

Second, data on house prices per square metre are drawn from the Real Estate Archive (OMI is the Italian acronym). The OMI dataset is managed by the Italian Revenue Agency and includes the selling prices of properties twice a year, covering almost completely the entire national territory with a very detailed breakdown by location. Data availability starts from the beginning of the 2000s. Prices are a combination of data from various sources: the direct survey of actual prices quoted by market operators or detailed in administrative archives is combined with the assessments of local experts aimed at correcting imperfections in the survey of basic data and also at attributing a reference price whenever a low number of transactions limits the representativeness of the prices reported.<sup>5</sup> Data are provided at the submunicipality level and we aggregate them at the LLM level, using the housing stock in 2001 as weight in the aggregation process.<sup>6</sup>

Both credit and house price variables are available on a biannual basis and cover the period 2003-I to 2015-II.

In the paper, we also show the heterogeneity of our results according to the (beginning-of-period) population density and local degree of bank dependence. Geographical and demographic data are drawn from the Italian Statistical Institute (ISTAT). Bank dependence is defined as the ratio between financial wealth per capita and cost of housing, assuming that cities with higher endowments of financial resources have less liquidity constraints and less dependence upon external finance. It is estimated by using proprietary information owned by the Bank of Italy on

<sup>&</sup>lt;sup>3</sup> Local Labour Markets (LLMs) are sub-regional geographical areas where the bulk of the labour force lives and works. LLMs are defined on a functional basis, the key criterion being the proportion of commuters who cross the LLM boundary on their way to work, and they are not designed to respect administrative boundary constraints.

<sup>&</sup>lt;sup>4</sup> Our results are based on the 2011 definition of LLMs; similar results can be obtained using the 2001 definition.

<sup>&</sup>lt;sup>5</sup> More precisely, house price values are based on individual transaction data taken from various sources, such as purchase and sale transactions (around 40% of cases), real estate agencies (around 30%), specialized magazines and other sources of information (the remaining 30%). If the number of transactions is less than 5, the OMI estimates the price, exploiting the expertise of local technicians specialized in real estate.

<sup>&</sup>lt;sup>6</sup> For each zone, the OMI provides the price of each particular type of building (e.g. flats, villas, cottages, etc.) and quality status (whether very good, good or poor quality). In order to prevent house prices variations reflecting changes in the composition of the houses sold in a particular semester, we compute price changes using only those cells (defined by type, quality, etc.,) sold in two consecutive semesters. The main findings are confirmed if we do not take into account this composition effect and we compute simple (weighted) average prices of real estate transactions.

financial wealth at the local level.<sup>7</sup> In Table 1 we report the summary statistics of the main variables used in the paper.

The average growth rate of house prices was nearly 2% with divergent patterns over the housing market cycle (the growth rate was above 4% during the expansion phase and negative in the downturn). The average growth rate of outstanding mortgages was larger than that of house prices (6.4%) and it also diminished significantly moving from the boom period to the bust period (from nearly 11% to 1%; see also Figure 1).

Variable: [Source]	Mean	St. dev.	10 <sup>th</sup> pct.	90 <sup>th</sup> pct.
Growth rate of house price [OMI]	0.019	0.057	-0.040	0.090
Growth rate of mortgages [BoI]	0.064	0.139	-0.046	0.183
Mortgage supply index	-0.004	0.054	-0.067	0.062
Population density [ISTAT]	2.070	2.940	0.342	4.270
Bank dependence [BoI]	0.364	0.156	0.186	0.565
Age index [ISTAT]	1.534	0.574	0.902	2.303

**Table 1. Descriptive statistics** 

The table reports the main descriptive statistics of the main variables used in the analysis. For each variable, we report the name (with the corresponding data source in squared brackets), the mean, the standard deviation and the first and last decile. Figures for population density, bank dependence and the age index (i.e. ratio between population over 65 and under 15) are computed at the beginning of the period.

In the same period, the mortgage supply indicator moved from being positive to negative; interestingly, our mortgage supply index shows a huge variability, thus signalling that different cities in different periods are exposed to largely differentiated supply stances.

<sup>&</sup>lt;sup>7</sup> See Albareto et al. (2008) for more details on the estimation of financial wealth at the regional level in Italy. These data are then translated at the city level using information on bank deposits at that level.

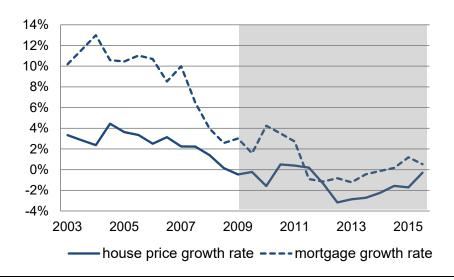


Figure 1. House price and mortgage dynamics

House price and mortgage growth rate; the shaded area indicates the bust period.

## 3. Empirical strategy

We estimate the effect of outstanding mortgage dynamics on the growth rate of house prices by running the following regression:

$$p_{lt} = \alpha + \gamma_l + \mu_t + \beta M_{lt} + \delta X_{lt} + \varepsilon_{lt}$$
(1)

where  $p_{lt}$  is the growth rate of house prices in LLM *l* at time (year-semester) *t*;  $\gamma_l$  and  $\mu_t$  are LLM- and time-fixed effects (aimed at capturing local time-invariant structural differences and trends in prices common to all LLMs);  $M_{lt}$  is the outstanding mortgage growth rate and  $\beta$  the key parameters of interest;  $X_{lt}$  include time fixed effects interacted with city size (LLMs are grouped in 4 quartiles depending on the beginning-of-the-period population), and with geographical area (North-West, North-East, Centre and South). Standard errors are clustered at the LLM level to account for serial correlation.

The instrumental variable for *M* is built in the spirit of the "Bartik instrument" and leverages the fact that banks with different lending policies usually lend in many LLMs and, at the same time, each LLM is served by many banks whose market shares vary across LLMs.<sup>8</sup> The instrument is built in two steps. First, we isolate nationwide

<sup>&</sup>lt;sup>8</sup> The classic reference is Bartik (1991), who combines the local industry composition with national changes in employment across industries to isolate local labour demand shocks. Since then, a similar shift-share strategy has been used in very different settings such as, for example, the impact of immigration (Card, 2001), trade shock (Autor et al., 2013) or credit supply (Greenstone et al., 2020; Barone et al., 2018; Berton et al., 2018).

time-varying bank lending policies towards households from the following regression:

$$M_{blt} = \alpha + \gamma_{lt} + \rho_{bl} + \delta_{bt} + \varepsilon_{blt}$$
(2)

where *b* indexes banks and  $M_{blt}$  is the growth rates of mortgages at the bank-LLMtime level;  $\gamma_{lt}$  are the fixed effects capturing the variation in mortgages due to local economic factors (i.e. households' local demand);  $\rho_{bl}$  are the fixed effects capturing structural differences of the lending policies of the same bank across the different markets in which it operates (e.g. lending policies may differ in the LLM where the bank's headquarter is located); finally,  $\delta_{bt}$  are the fixed effects capturing the (nationwide) banks' stance towards lending to households.

The identification of both  $\gamma_{lt}$  and  $\delta_{bt}$  is guaranteed by the presence of multiple banks in each LLM (i.e. many banks exposed to the same local demand shock) and the presence of each bank in multiple LLMs (i.e. multiple areas exposed to the same bank supply conditions). Indeed, at the beginning of the period, each bank was active, on average, in 16 different LLMs. Those with a more limited geographical radius were typically small, and therefore, accounted for a limited fraction of lending and credit supply. Using a different but complementary perspective, in each LLM there were on average 9 different banks.<sup>9</sup>

Second, we construct an LLM-time level mortgage supply index by aggregating the  $\widehat{\delta_{bt}}$  estimated above using the beginning-of-the-period bank market shares in the LLMs as weights ( $\omega_{blt_0}$ ); formally:

$$S_{lt} = \sum_{b} \omega_{blt_0} \hat{\delta}_{bt} \tag{3}$$

therefore,  $S_{lt}$  captures the stance of the mortgage supply after purging any change in lending due to local economic factors as well as any bank-LLM idiosyncratic factors. Its source of variability is the substantial heterogeneity in lending standards across banks-times and the (initial) variation in bank market shares across LLMs.

Very importantly, bank-fixed effects used to build *S* in LLM *l* in equation (3) are estimated from equation (2) including all LLMs but *l*. This choice is aimed at preventing unobservable shocks in LLM *l* from affecting (nationwide) lending

<sup>&</sup>lt;sup>9</sup> In an unreported analysis (available upon request), we find, as expected, that bank-time fixed effects carry significant information about observed mortgage patterns. Namely, the p-value of the F-test on the coefficients of the bank-time fixed effects being jointly different from zero is far below 0.01. Moreover, we find that bank-time fixed effects explain a non-trivial amount of the variation in mortgage patterns, and that their contribution to overall variation of mortgage patterns at the LLM-bank-time level is much higher with respect to those referred to LLM-bank and LLM-time fixed effects.

policies of banks operating in that local market. This may occur when an LLM is sufficiently large with respect to the national market of a certain bank (e.g. small banks are typically geographically concentrated in few municipalities) and, therefore, it may affect its lending policy.

#### 4. Results

In this section, we first discuss the exogeneity of the mortgage supply indicator and show to what extent observed mortgage dynamics are driven by predicted lending policies (Section 4.1). Then we estimate equation (1) in a 2SLS framework using  $S_{lt}$  as instrument for  $M_{lt}$  (Section 4.2).

## 4.1 Predicted and actual mortgage supply

The validity of our instrument depends on two requirements: it must be exogenous – meaning that it has no direct effect on house price dynamics but that mediated by the variation in mortgages – and highly correlated with the observed mortgage growth rate.

Let us start with the former issue. Conditions under which Bartik-type instruments are credibly exogenous has been recently better understood (Borusyak et al., 2018; Goldsmith-Pinkham et al., 2018; Adão et al., 2019). Basically, the exogeneity of  $S_{lt}$  relies on the assumptions that both the beginning-of-the-period bank local market shares ( $\omega_{blt_0}$ ) and nationwide bank lending policies ( $\hat{\delta}_{bt}$ ) are not correlated with house price trends at the city level. As to the first term, our assumption is that the lagged bank local market shares, once we have controlled for LLM-fixed effects, are not correlated with the outcome at the LLM level. As far as the second term is concerned, bank-fixed effects are very likely to be exogenous because (i) they are purged of any unobserved LLM-time factor, and (ii) are estimated excluding, for each LLM, the observations referred to the same LLM (see above). Another potential concern is that bank-fixed effects might be correlated with certain bank characteristics and these characteristics, in turn, might be correlated with the outcome variable. For example, if larger banks were more likely exposed to a negative shock (e.g. the liquidity drought in the interbank market after Lehman's collapse) and they were also more concentrated in more densely populated cities which have been characterized by different price dynamics with respect to the others (Glaeser et al., 2012), this would invalidate our identification strategy. To gain some insights on whether local mortgage supply shocks are as good as

randomly assigned, we correlate the average *S* over the entire period (i.e. the overall exposure to mortgage supply stance) with some relevant LLM socio-demographic characteristics observed at the beginning of the period (Table 2, top panel). The results show that the latter are well balanced across quartiles of our credit supply index and the estimated correlation is not economically (and hardly statistically) different from zero. For a subset of (larger) cities (i.e., province capitals), we are able to examine whether the house price growth in the previous years was correlated with the exposure to the future credit supply shock (Table 2, bottom panel).<sup>10</sup> We compute the house price growth in the 5 and 10 years preceding the temporal window of our analysis and we find that it is not correlated with the exposure to the credit supply shock in the following years, thus suggesting that cities differently exposed to the credit supply shock did not display a divergent trend in the pre-treatment period.

		-				
Dependent variable:	Quartile of S				Regression	Standard
Dependent variable.	1	2	3	4	coefficient	error
Log of house price	6.960	7.000	7.028	6.918	0.000	0.001
Population density	2.263	2.029	2.295	1.651	-0.000**	0.000
Bank dependence	0.370	0.377	0.390	0.317	-0.003	0.003
South	0.471	0.392	0.320	0.658	0.001	0.001
Age index	1.610	1.516	1.566	1.442	-0.000	0.001
	Pre-trend					
House price growth 1998-2003	0.058	0.051	0.054	0.055	-0.010	0.018
House price growth 1993-2003	0.049	0.049	0.051	0.052	0.001	0.029

**Table 2. Balancing properties** 

The table reports the mean values of each variable (observed at the beginning of the period) for different LLMs grouped on the basis of the quartiles of the mortgage supply index (averaged over the entire period considered in the empirical analysis); the last two columns report regression coefficients and standard errors of a regression with *S* as dependent variable and the variables reported in each row as regressor. The pre-trend analysis is restricted to the 103 province capitals for reasons of data availability. Standard errors clustered at the LLM level in parentheses. \*\*\* p<0.01, \*\* p<0.05, \* p<0.10.

Following Greenstone et al. (2020), we also perform some further tests to examine whether banks with negative shocks are systematically sorted into areas with negative shocks. First, we calculate the correlation between LLM-fixed effects (the average over the period of  $\hat{\gamma}_{lt}$  in equation 2) and the market share-weighted average fixed effect of banks located in that area (i.e., the average over the period of

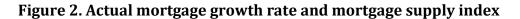
<sup>&</sup>lt;sup>10</sup> House prices are calculated using data from *Il Consulente Immobiliare*, a semiannual survey conducted for a review published by *Il Sole 24 Ore* media group (see Muzzicato et al., 2008).

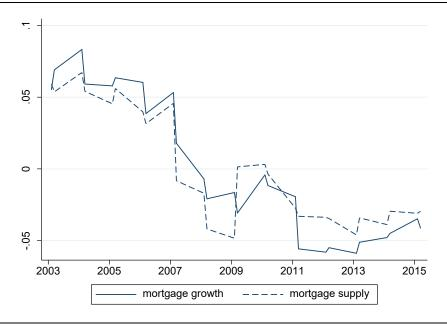
 $S_{lt}$ ) and we find that they are almost uncorrelated (the correlation is 0.03 and is not statistically different from zero). This confirms our assumption that the cumulative supply response of banks in an LLM, as estimated by our model, is not affected by local economic shocks. Second, we examine (i) for each LLM *l*, the correlation between the fixed effect of the bank with the largest market share and the fixed effect of the bank with the second largest market share; and (ii) for each bank *b*, the correlation between the fixed effect of the bank and the (weighted) average of the fixed effects of other banks in each LLM in which the bank *b* operates (using as weights the loans extended by bank *b* in each LLM). In both cases we consider fixed effects as average over the entire time period considered in the analysis. The correlations are not different from zero both from an economic and a statistical point of view (the correlation is equal to -0.02 and 0.07, respectively).

Concerning relevance, mortgage supply stance is very likely to affect the actual change in outstanding loans. Italy's mortgage market is characterized by a high degree of sluggishness, also due to the reduced financial education that impacts on the ability of borrowers to properly consider alternative choices with respect to their financial debt (Bajo and Barbi, 2018). Finally, there are switching costs as for other bank products (Barone et al., 2011). However, in the case of Italy, the bank providing the mortgage requires the customer to have an account with it. Therefore, checking account-switching costs (Guiso et al., 2017), in addition to mortgage switching charges, have also to be considered.

On an empirical ground, we show that our credit supply indicator is predictive of actual change in outstanding loans; we start with a graphical analysis in which we show that, at the national level, the dynamics of outstanding mortgages for households closely mirrors the credit supply indicator (Figure 2).

Moving to a regression analysis, our LLM-time level credit supply index predicts fairly well the loan growth rate at the same level for the period 2003-2015 (Table 3, top panel). According to our findings, the elasticity of household mortgages to the credit supply is highly significant and is around 0.5. The coefficients are pretty stable to the inclusions of several group-time fixed effects aimed at capturing demand shocks that are common to clusters of LLM identified by their main geographical and demographic characteristics.





Dynamics of outstanding loans to households and the credit supply indicator at the national level. Both figures are measured as deviation from the mean.

# 4.2 The causal effect of mortgages on house price

Coming to the main equation, the mortgage growth rate is positively correlated with house price dynamics (Table 3, middle panel) while IV estimates revise upwardly this association and reveal a causal nexus between the two variables (Table 3, bottom panel). The first stage F statistics are largely reassuring in all specifications.

Our IV estimates indicate that the elasticity of house prices to mortgages is nearly 0.13 and it is significant at the 1 percent level. If we saturate the model with group-time fixed effects capturing time-varying demand shocks that are common to narrowly defined clusters of LLMs (based on beginning-of-the-period sociodemographic characteristics), the coefficient of interest remains positive and significant, even if its magnitude slightly decreases.<sup>11</sup>

Several factors might explain why the IV coefficient is larger than the OLS one. First, there might be a possible measurement error of the endogenous variable. For example, in our data the geographical location of a mortgage refers to the residence

<sup>&</sup>lt;sup>11</sup> It is also worth noting that the magnitude of our estimated elasticity is in line with Favara and Imbs (2015), whose estimates range between 0.12 and 0.14. Our results are not comparable with those in Di Maggio and Kermani (2017), who estimate a different functional form in which house price growth

is regressed on log loans.

of the person requesting the loan; if she/he obtains the mortgage from her/his trusted bank, located in the city where she/he resides, to buy a second home in another place then we would have a measurement error which would result in an attenuation bias. An additional source of mismeasurement might have to do with the minimum loan threshold (see Section 2) envisaged for data collection. Second, there might be omitted variables leading to a downward bias. For example, a positive income or wealth shock might lead to a greater demand for houses and a lesser need to apply for a mortgage. Finally, IV estimate may be interpreted as a Local Average Treatment Effect (LATE), i.e. it measures the impact for the population mostly affected by the change in credit supply (the subset of "compliers"). In this case, one should be cautious about comparing IV estimates to those referring to the wider population that is considered under the OLS.

	1	00	115		
		First	stage		
ependent variable: Mortgage growth rate				Ŋ	
Mortgage supply index (S)	0.561***	0.541***	0.484***	0.464***	
	(0.045)	(0.044)	(0.046)	(0.045)	
		OLS estimates			
Dependent variable:House price growth rate (p)					
Mortgage growth rate ( <i>M</i> )	0.030***	0.028***	0.027***	0.025***	
	(0.007)	(0.007)	(0.008)	(0.008)	
		IV estimates			
Dependent variable:	House price growth rate (p)				
Mortgage growth rate ( <i>M</i> )	0.125***	0.116***	0.103**	0.084**	
	(0.035)	(0.035)	(0.043)	(0.043)	
Time FEs	YES	YES	YES	YES	
LLM FEs	YES	YES	YES	YES	
City size-Time FEs	NO	YES	NO	YES	
Area-Time FEs	NO	NO	YES	YES	
First stage F statistics	278.5	248.0	192.7	170.0	
Observations	14,527	14,527	14,527	14,527	

Table 3. House prices and mortgage supply

The key variables are house price growth rate p (outcome variable), mortgage growth rate M (endogenous variable) and mortgage supply index S (instrumental variable). As control variables (interacted with time fixed effects) we include city size (LLMs are grouped in 4 quartiles depending on the beginning-of-the-period population), and geographical area (North-West, North-East, Centre and South). Standard errors clustered at the LLM level in parentheses. \*\*\* p<0.01, \*\* p<0.05, \* p<0.10.

#### 4.3 Heterogeneous effects

We have shown that an increase in mortgages due to banks' lending standards results in a rise in house prices. Now we investigate whether this result varies according to the point in the housing cycle and some relevant local features, such as the elasticity of housing supply and financial constraints.

The rather long time span allows us to test whether there are differences in the estimated elasticity according to the housing cycle. In our sample, we can distinguish between an expansionary and contractionary cycle, as discussed in Section 2. After splitting the sample according to the nationwide level housing cycles, our results show that the impact of mortgages on house prices is much larger during the boom periods (Table 4). This result suggests that lending standards have asymmetric impacts. Financial regulators should be aware that during a bust the possibility of keeping house prices at a "safe" level might be severely impaired.

A number of empirical papers including Mian and Sufi (2009), Keys et al. (2010) and Mian and Sufi (2011) have stressed the role of mortgage finance in amplifying housing boom and bust cycles. For example, during booms, lending standards are more likely to be relaxed so allowing marginal borrowers, whose housing demand is more elastic, to enter the market (Dell'Ariccia et al., 2012). Mian and Sufi (2018) make a similar point by showing that credit supply expansion may induce speculative behaviours amongst households, fuelling boom-bust dynamics in the market. More specifically, they provide evidence that, during the 2003-2006 boom, U.S. ZIP codes more exposed to an acceleration of credit supply saw a relative increase in homes purchased with a mortgage, and that the increase was driven by riskier individuals.<sup>12</sup> Beyond reasons related to the behavioural reactions of agents, there is also a further accounting-based rule that can help rationalize why in our sample differences can emerge with respect to the housing cycle. Households usually finance house purchase with a mix of mortgage and available financial assets. During boom periods, external financial needs increase if the value of financial assets goes up less than that referred to housing. By the same token, during bust periods, dependence on mortgage supply decreases if the value of financial assets falls *less* than that referred to housing. This is exactly what occurred in our setting: the growth rate of the value of households' dwellings was higher than the corresponding figure for financial assets in the boom period, thus suggesting a

<sup>&</sup>lt;sup>12</sup> In a similar vein, Mocetti and Viviano (2017) show that during the bust periods there is a weakening of (supply-driven) mortgage origination and a strengthening of the (positive) selection of borrowers.

larger need for external finance, and vice versa in the bust period.<sup>13</sup>

Dependent variable:	Н	House price growth rate (p)				
Housing cycle	Bo	Boom Bust				
Mortgage growth rate ( <i>M</i> )	0.219***	0.179**	0.045	-0.008		
	(0.071)	(0.077)	(0.039)	(0.071)		
Time FEs	YES	YES	YES	YES		
LLM FEs	YES	YES	YES	YES		
City size-Time FEs	NO	YES	NO	YES		
Area-Time FEs	NO	YES	NO	YES		
First stage F statistics	67.7	47.5	197.4	63.3		
Observations	7,228	7,228	7,255	7,255		

Table 4. House prices and mortgage supply over the cycle

The key variables are house price growth rate (outcome variable), mortgage growth rate (endogenous variable) and mortgage supply index (instrumental variable). As control variables (interacted with time fixed effects) we include city size (LLMs are grouped in 4 quartiles depending on the beginning-of-the-period population), and geographical area (North-West, North-East, Centre and South). Standard errors clustered at the LLM level in parentheses. \*\*\* p<0.01, \*\* p<0.05, \* p<0.10.

Now we turn our attention to spatial heterogeneity and examine the role of the responsiveness of housing supply; the underlying idea is that the impact of mortgages on house prices is mediated by the elasticity of the supply curve in the housing markets: a more rigid supply schedule should imply larger effects on prices. We proxy housing supply elasticity with population density, under the plausible assumption that a lower extent of developable land corresponds to a lower elasticity of housing supply. In Figure 3, we provide evidence on the relationship between housing supply elasticity and population density, either at the cross-country level or across (US) cities.

After dividing cities according to the terciles of population density measured at the beginning of the sample, it turns out that, consistently with prior studies, the effect is larger in cities in which the housing supply curve is more rigid while the effect is smaller but still highly significant for the intermediate group (Table 5, top panel). On the other hand, in cities with very elastic supply, it reacts to upward shifts in the demand curve so that the impact of mortgages on house prices is positive but statistically indistinguishable from zero.

<sup>&</sup>lt;sup>13</sup> More precisely, between 2005 and 2009, the yearly average growth rate of the value of households' dwellings was 5.3%, much higher than the corresponding figure for financial assets (-0.8%). In the following bust period (up to 2015), on the contrary, both figures are -0.9% and 1.7%. Data are publicly available at <a href="https://www.bancaditalia.it/pubblicazioni/ricchezza-famiglie-societa-non-fin/2017-ricchezza-famiglie-societa-non-fin/index.html?com.dotmarketing.htmlpage.language=1">https://www.bancaditalia.it/pubblicazioni/ricchezza-famiglie-societa-non-fin/index.html?com.dotmarketing.htmlpage.language=1</a>.

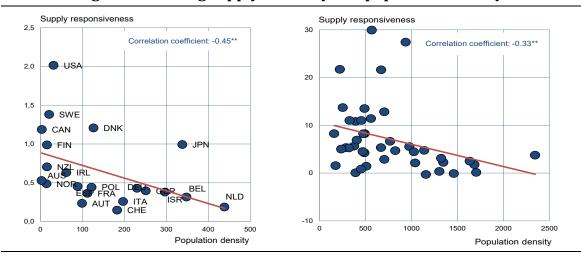


Figure 3. Housing supply elasticity and population density

Cities also differ in terms of financial constraints. More liquid households should be less sensitive to mortgage supply because they can, in principle, finance their purchase with their own funds. We proxy bank dependence at the city level with the beginning-of-period ratio between financial wealth per capita and housing cost and again divide our statistical units according to terciles. Table 5, bottom panel, shows that in the low-dependence subsample the estimate effect is smaller and has no statistical significance. Mortgage supply matters in cities hosting households more dependent on external finance, even if the relationship is not monotone.<sup>14</sup>

Correlation between housing supply elasticity and population density. Figure on the left shows cross-country correlation using estimates of house supply responsiveness taken from Caldera and Johansson (2013), while figure on the right shows correlation across US cities using estimates of supply responsiveness taken from Green et al. (2005). \*\*\* p<0.01, \*\* p<0.05, \* p<0.10.

<sup>&</sup>lt;sup>14</sup> In our sample the correlation between housing supply elasticity and bank dependence is very low (-0.13), signalling that the two spatial dimensions of heterogeneity we investigate are genuinely different. Results are qualitatively similar if we use the specification with city size-time and geographical area-time fixed effects.

			<u> </u>
Dependent variable:	price growth r	ate ( <i>p</i> )	
By extent of developable land:	Low	Medium	High
Mortgage growth rate ( <i>M</i> )	0.180***	0.126**	0.056
	(0.069)	(0.059)	(0.055)
Time FEs	YES	YES	YES
LLM FEs	YES	YES	YES
First stage F statistics	127.2	93.3	92.1
Observations	4,855	4,820	4,408
By extent of bank dependence:	Low	Medium	High
Mortgage growth rate ( <i>M</i> )	0.041	0.185***	0.126**
	(0.073)	(0.056)	(0.063)
Time FEs	YES	YES	YES
LLM FEs	YES	YES	YES
First stage F statistics	102.8	84.8	106.5
Observations	4,842	4,810	4.830

Table 5. House prices and mortgage supply: spatial heterogeneity

The key variables are house price growth rate (outcome variable), mortgage growth rate (endogenous variable) and mortgage supply index (instrumental variable). The cities are divided in terciles (low, medium and high) of the relevant variable. Standard errors clustered at the LLM level in parentheses. \*\*\* p<0.01, \*\* p<0.05, \* p<0.10.

### 5. Implications and conclusions

Understanding the *causal* link between mortgage supply and house prices is a topic of the utmost importance that has gained increased attention, especially among urban economists but also monetary authorities and financial regulators. By using an exogenous and replicable measure of mortgage supply stance, the paper shows that mortgages do affect house prices. According to our estimates, a 10% increase in outstanding mortgages entails around a 1% rise in house prices. We also show that the impact is heterogeneous depending on the economic conditions of the housing market. Namely, the impact is larger during its expansionary phases. This aspect is relevant for policies aimed at mitigating the risk of financial instability. It suggests that regulators have to pay attention at the growth phase of property values, when their action can have a payoff in terms of cooling down market overheating. On the other hand, they might lack the ability to pursue the reverse course of action, that is stimulating property prices through credit supply during a housing downturn.

Our investigation can also provide additional useful insights on geographical areas characterized by significant heterogeneity. We have shown that a rigid

housing supply and high financial constraints act as factors that magnify house prices' response to mortgage supply. From a policy perspective, this suggests that a single monetary or regulatory policy affecting mortgage supply is likely to have spatial asymmetric effects, which could be mitigated by means of different local policy instruments.

Finally, our empirical framework has the advantage of being replicable, provided that the spatial structure of the credit market allows the implementation of our identification strategy. Basically, the requirement is likely to be satisfied: there must be intermediaries that serve different local markets and local markets differently exposed to intermediaries' lending policies. In contrast, replicability is not an option for studies that elaborate on country- and time-specific episodes of regulatory changes to derive exogenous source of variation for the supply of mortgages.

#### References

Adão R., M. Kolesár and E. Morales (2019), Shift-Share Designs: Theory and Inference, *Quarterly Journal of Economics*, vol. 134, pp. 1949-2010.

Albareto, G., R. Bronzini, D. Caprara, A. Carmignani and A. Venturini (2008), La Ricchezza Reale e Finanziaria delle Famiglie Italiane per Regione dal 1998 al 2005, *Rivista economica del Mezzogiorno*, vol. 22, pp. 127-161.

Autor, D.H., D. Dorn and G.H. Hanson (2013), The China Syndrome: Local Labor Market Effects of Import Competition in the United States, *American Economic Review*, vol. 103, pp. 2121-2168.

Bajo. E. and M. Barbi (2018), Financial illiteracy and mortgage refinancing decisions, *Journal of Banking and Finance*, vol. 94, pp. 279-296.

Barone, G., G. de Blasio and S. Mocetti (2018), The Real Effects of Credit Crunch in the Great Recession: Evidence from Italian Provinces, *Regional Science and Urban Economics*, vol. 70, pp. 352-359.

Barone G., R. Felici and M. Pagnini (2011), Switching costs in local credit markets, *International Journal of Industrial Organization*, vol. 29, pp. 694-704.

Bartik, T. J. (1991), Who Benefits from State and Local Economic Development Policies, W.E. Upjohn Institute for Employment Research: Kalamazoo.

Basten, C. and C. Koch (2015), The Causal Effect of House Prices on Mortgage Demand and Mortgage Supply: Evidence from Switzerland, *Journal of Housing Economics*, vol. 30, pp. 1-22.

Berton, F., A. Presbitero, S. Mocetti and M. Richiardi (2018), Banks, Firms, and Jobs, *Review of Financial Studies*, vol. 31, pp. 2113-2156.

Borusyak K., P. Hull, and X. Jaravel (2018), Quasi-Experimental Shift-Share Research Designs, NBER Working Paper no. 24997.

Caldera, A. and Å. Johansson (2013), The Price Responsiveness of Housing Supply in OECD Countries, *Journal of Housing Economics*, vol. 22, pp. 231-249.

Card, D. (2001), Immigrant Inflows, Native Outflows, and the Local Labor Market Impacts of Higher Immigration, *Journal of Labor Economics*, vol. 19, pp. 22-64.

Dell'Ariccia, G., D. Igan and L. Laeven (2012), Credit Booms and Lending Standards: Evidence from the Subprime Mortgage Market, *Journal of Money, Credit and Banking*, vol. 44, pp. 367-384.

Di Maggio, M. and A. Kermani (2017), Credit-Induced Boom and Bust, Review

of Financial Studies, vol. 30, pp. 3711-3758.

Favara, G. and J. Imbs (2015), Credit Supply and the Price of Housing, *American Economic Review*, vol. 105, pp. 958-992.

Glaeser, E.L., J.D. Gottlieb and J. Gyourko (2013), Can Cheap Credit Explain the Housing Boom? In E.L. Glaeser and T. Sinai (eds.), *Housing and the financial crisis*, University of Chicago Press.

Glaeser, E.L., J.D. Gottlieb and K. Tobio (2012), Housing Booms and City Centers, *American Economic Review*, vol. 102, pp. 127-133.

Goldsmith-Pinkham, P., I. Sorkin and H. Swift (2018), Bartik Instruments: What, When, Why, and How, NBER Working Paper no. 24408.

Green, R.K., S. Malpezzi and S.K. Mayo (2005), Metropolitan-Specific Estimates of the Price Elasticity of Supply of Housing and their Sources, *American Economic Review*, vol. 95, pp. 334-339.

Greenstone, M., A. Mas and H-L. Nguyen (2020), Do Credit Market Shocks Affect the Real Economy? Quasi-Experimental Evidence from the Great Recession and 'Normal' Economic Times, *American Economic Journal: Economic Policy*, vol. 12, pp. 200-225.

Guiso L., A. Pozzi, A. Tsoy, L. Gambacorta and P. Mistrulli (2017), The Cost of Distorted Financial Advice: Evidence from the Mortgage Market, EIEF Working Papers Series no. 17/13.

Keys, B.J., T. Mukherjee, A. Seru and V. Vig (2010), Did Securitization Lead to Lax Screening? Evidence from Subprime Loans, *Quarterly Journal of Economics*, vol. 125, pp. 307-362.

Mian, A. and A. Sufi (2009), The Consequences of Mortgage Credit Expansion: Evidence from the U.S. Mortgage Default Crisis, *Quarterly Journal of Economics*, vol. 124, pp. 1449-1496.

Mian, A. and A. Sufi (2011), House Prices, Home Equity-Based Borrowing, and the U.S. Household Leverage Crisis, *American Economic Review*, vol. 101, pp. 2132-2156.

Mian, A. and A. Sufi (2018), Credit Supply and Housing Speculation, NBER Working Paper no. 24823.

Mocetti, S. and E. Viviano (2017), Looking Behind Mortgage Delinquencies, *Journal of Banking and Finance*, vol. 75, pp. 53-63.

Muzzicato, S., R. Sabbatini and F. Zollino (2008), Prices of Residential Property in Italy: Constructing a New Indicator, Bank of Italy Occasional Paper no. 17.

#### RECENTLY PUBLISHED "TEMI" (\*)

- N. 1257 Labour productivity and the wageless recovery, by Antonio M. Conti, Elisa Guglielminetti and Marianna Riggi (December 2019).
- N. 1258 Corporate leverage and monetary policy effectiveness in the Euro area, by Simone Auer, Marco Bernardini and Martina Cecioni (December 2019).
- N. 1259 *Energy costs and competitiveness in Europe*, by Ivan Faiella and Alessandro Mistretta (February 2020).
- N. 1260 Demand for safety, risky loans: a model of securitization, by Anatoli Segura and Alonso Villacorta (February 2020).
- N. 1261 The real effects of land use regulation: quasi-experimental evidence from a discontinuous policy variation, by Marco Fregoni, Marco Leonardi and Sauro Mocetti (February 2020).
- N. 1262 Capital inflows to emerging countries and their sensitivity to the global financial cycle, by Ines Buono, Flavia Corneli and Enrica Di Stefano (February 2020).
- N. 1263 *Rising protectionism and global value chains: quantifying the general equilibrium effects*, by Rita Cappariello, Sebastián Franco-Bedoya, Vanessa Gunnella and Gianmarco Ottaviano (February 2020).
- N. 1264 The impact of TLTRO2 on the Italian credit market: some econometric evidence, by Lucia Esposito, Davide Fantino and Yeji Sung (February 2020).
- N. 1265 *Public credit guarantee and financial additionalities across SME risk classes*, by Emanuele Ciani, Marco Gallo and Zeno Rotondi (February 2020).
- N. 1266 Determinants of the credit cycle: a flow analysis of the extensive margin, by Vincenzo Cuciniello and Nicola di Iasio (March 2020).
- N. 1267 Housing supply elasticity and growth: evidence from Italian cities, by Antonio Accetturo, Andrea Lamorgese, Sauro Mocetti and Dario Pellegrino (March 2020).
- N. 1268 Public debt expansions and the dynamics of the household borrowing constraint, by António Antunes and Valerio Ercolani (March 2020).
- N. 1269 *Expansionary yet different: credit supply and real effects of negative interest rate policy*, by Margherita Bottero and Enrico Sette (March 2020).
- N.1270 Asymmetry in the conditional distribution of euro-area inflation, by Alex Tagliabracci (March 2020).
- N. 1271 An analysis of sovereign credit risk premia in the euro area: are they explained by local or global factors?, by Sara Cecchetti (March 2020).
- N. 1272 Mutual funds' performance: the role of distribution networks and bank affiliation, by Giorgio Albareto, Andrea Cardillo, Andrea Hamaui and Giuseppe Marinelli (April 2020).
- N. 1273 Immigration and the fear of unemployment: evidence from individual perceptions in Italy, by Eleonora Porreca and Alfonso Rosolia (April 2020).
- N. 1274 Bridge Proxy-SVAR: estimating the macroeconomic effects of shocks identified at high-frequency, by Andrea Gazzani and Alejandro Vicondoa (April 2020).
- N. 1275 *Monetary policy gradualism and the nonlinear effects of monetary shocks*, by Luca Metelli, Filippo Natoli and Luca Rossi (April 2020).
- N. 1276 Spend today or spend tomorrow? The role of inflation expectations in consumer behaviour, by Concetta Rondinelli and Roberta Zizza (April 2020).

<sup>(\*)</sup> Requests for copies should be sent to:

Banca d'Italia – Servizio Studi di struttura economica e finanziaria – Divisione Biblioteca e Archivio storico – Via Nazionale, 91 – 00184 Rome – (fax 0039 06 47922059). They are available on the Internet www.bancaditalia.it.

2018

- ACCETTURO A., V. DI GIACINTO, G. MICUCCI and M. PAGNINI, Geography, productivity and trade: does selection explain why some locations are more productive than others?, Journal of Regional Science, v. 58, 5, pp. 949-979, WP 910 (April 2013).
- ADAMOPOULOU A. and E. KAYA, *Young adults living with their parents and the influence of peers*, Oxford Bulletin of Economics and Statistics, v. 80, pp. 689-713, WP 1038 (November 2015).
- ANDINI M., E. CIANI, G. DE BLASIO, A. D'IGNAZIO and V. SILVESTRINI, *Targeting with machine learning:* an application to a tax rebate program in Italy, Journal of Economic Behavior & Organization, v. 156, pp. 86-102, WP 1158 (December 2017).
- BARONE G., G. DE BLASIO and S. MOCETTI, *The real effects of credit crunch in the great recession: evidence from Italian provinces*, Regional Science and Urban Economics, v. 70, pp. 352-59, **WP 1057 (March 2016)**.
- BELOTTI F. and G. ILARDI Consistent inference in fixed-effects stochastic frontier models, Journal of Econometrics, v. 202, 2, pp. 161-177, WP 1147 (October 2017).
- BERTON F., S. MOCETTI, A. PRESBITERO and M. RICHIARDI, *Banks, firms, and jobs,* Review of Financial Studies, v.31, 6, pp. 2113-2156, WP 1097 (February 2017).
- BOFONDI M., L. CARPINELLI and E. SETTE, *Credit supply during a sovereign debt crisis*, Journal of the European Economic Association, v.16, 3, pp. 696-729, WP 909 (April 2013).
- BOKAN N., A. GERALI, S. GOMES, P. JACQUINOT and M. PISANI, EAGLE-FLI: a macroeconomic model of banking and financial interdependence in the euro area, Economic Modelling, v. 69, C, pp. 249-280, WP 1064 (April 2016).
- BRILLI Y. and M. TONELLO, Does increasing compulsory education reduce or displace adolescent crime? New evidence from administrative and victimization data, CESifo Economic Studies, v. 64, 1, pp. 15–4, WP 1008 (April 2015).
- BUONO I. and S. FORMAI *The heterogeneous response of domestic sales and exports to bank credit shocks,* Journal of International Economics, v. 113, pp. 55-73, WP 1066 (March 2018).
- BURLON L., A. GERALI, A. NOTARPIETRO and M. PISANI, Non-standard monetary policy, asset prices and macroprudential policy in a monetary union, Journal of International Money and Finance, v. 88, pp. 25-53, WP 1089 (October 2016).
- CARTA F. and M. DE PHLIPPIS, You've Come a long way, baby. Husbands' commuting time and family labour supply, Regional Science and Urban Economics, v. 69, pp. 25-37, WP 1003 (March 2015).
- CARTA F. and L. RIZZICA, *Early kindergarten, maternal labor supply and children's outcomes: evidence from Italy*, Journal of Public Economics, v. 158, pp. 79-102, WP 1030 (October 2015).
- CASIRAGHI M., E. GAIOTTI, L. RODANO and A. SECCHI, A "Reverse Robin Hood"? The distributional implications of non-standard monetary policy for Italian households, Journal of International Money and Finance, v. 85, pp. 215-235, WP 1077 (July 2016).
- CIANI E. and C. DEIANA, *No Free lunch, buddy: housing transfers and informal care later in life*, Review of Economics of the Household, v.16, 4, pp. 971-1001, **WP 1117 (June 2017).**
- CIPRIANI M., A. GUARINO, G. GUAZZAROTTI, F. TAGLIATI and S. FISHER, *Informational contagion in the laboratory*, Review of Finance, v. 22, 3, pp. 877-904, WP 1063 (April 2016).
- DE BLASIO G, S. DE MITRI, S. D'IGNAZIO, P. FINALDI RUSSO and L. STOPPANI, *Public guarantees to SME borrowing*. A RDD evaluation, Journal of Banking & Finance, v. 96, pp. 73-86, WP 1111 (April 2017).
- GERALI A., A. LOCARNO, A. NOTARPIETRO and M. PISANI, *The sovereign crisis and Italy's potential output*, Journal of Policy Modeling, v. 40, 2, pp. 418-433, **WP 1010 (June 2015).**
- LIBERATI D., An estimated DSGE model with search and matching frictions in the credit market, International Journal of Monetary Economics and Finance (IJMEF), v. 11, 6, pp. 567-617, WP 986 (November 2014).
- LINARELLO A., Direct and indirect effects of trade liberalization: evidence from Chile, Journal of Development Economics, v. 134, pp. 160-175, WP 994 (December 2014).
- NATOLI F. and L. SIGALOTTI, *Tail co-movement in inflation expectations as an indicator of anchoring,* International Journal of Central Banking, v. 14, 1, pp. 35-71, WP 1025 (July 2015).
- NUCCI F. and M. RIGGI, *Labor force participation, wage rigidities, and inflation,* Journal of Macroeconomics, v. 55, 3 pp. 274-292, WP 1054 (March 2016).
- RIGON M. and F. ZANETTI, *Optimal monetary policy and fiscal policy interaction in a non\_ricardian economy,* International Journal of Central Banking, v. 14 3, pp. 389-436, WP 1155 (December 2017).

SEGURA A., Why did sponsor banks rescue their SIVs?, Review of Finance, v. 22, 2, pp. 661-697, WP 1100 (February 2017).

2019

- ALBANESE G., M. CIOFFI and P. TOMMASINO, *Legislators' behaviour and electoral rules: evidence from an Italian reform*, European Journal of Political Economy, v. 59, pp. 423-444, **WP 1135 (September 2017).**
- APRIGLIANO V., G. ARDIZZI and L. MONTEFORTE, Using the payment system data to forecast the economic activity, International Journal of Central Banking, v. 15, 4, pp. 55-80, WP 1098 (February 2017).
- ARNAUDO D., G. MICUCCI, M. RIGON and P. ROSSI, Should I stay or should I go? Firms' mobility across banks in the aftermath of the financial crisis, Italian Economic Journal / Rivista italiana degli economisti, v. 5, 1, pp. 17-37, WP 1086 (October 2016).
- BASSO G., F. D'AMURI and G. PERI, *Immigrants, labor market dynamics and adjustment to shocks in the euro area,* IMF Economic Review, v. 67, 3, pp. 528-572, WP 1195 (November 2018).
- BATINI N., G. MELINA and S. VILLA, *Fiscal buffers, private debt, and recession: the good, the bad and the ugly,* Journal of Macroeconomics, v. 62, WP 1186 (July 2018).
- BURLON L., A. NOTARPIETRO and M. PISANI, *Macroeconomic effects of an open-ended asset purchase programme*, Journal of Policy Modeling, v. 41, 6, pp. 1144-1159, **WP 1185 (July 2018).**
- BUSETTI F. and M. CAIVANO, Low frequency drivers of the real interest rate: empirical evidence for advanced economies, International Finance, v. 22, 2, pp. 171-185, WP 1132 (September 2017).
- CAPPELLETTI G., G. GUAZZAROTTI and P. TOMMASINO, *Tax deferral and mutual fund inflows: evidence from a quasi-natural experiment*, Fiscal Studies, v. 40, 2, pp. 211-237, **WP 938 (November 2013).**
- CARDANI R., A. PACCAGNINI and S. VILLA, Forecasting with instabilities: an application to DSGE models with financial frictions, Journal of Macroeconomics, v. 61, WP 1234 (September 2019).
- CHIADES P., L. GRECO, V. MENGOTTO, L. MORETTI and P. VALBONESI, Fiscal consolidation by intergovernmental transfers cuts? The unpleasant effect on expenditure arrears, Economic Modelling, v. 77, pp. 266-275, WP 985 (July 2016).
- CIANI E., F. DAVID and G. DE BLASIO, *Local responses to labor demand shocks: a re-assessment of the case of Italy*, Regional Science and Urban Economics, v. 75, pp. 1-21, WP 1112 (April 2017).
- CIANI E. and P. FISHER, *Dif-in-dif estimators of multiplicative treatment effects*, Journal of Econometric Methods, v. 8. 1, pp. 1-10, WP 985 (November 2014).
- CIAPANNA E. and M. TABOGA, *Bayesian analysis of coefficient instability in dynamic regressions*, Econometrics, MDPI, Open Access Journal, v. 7, 3, pp.1-32, WP 836 (November 2011).
- COLETTA M., R. DE BONIS and S. PIERMATTEI, *Household debt in OECD countries: the role of supply-side* and demand-side factors, Social Indicators Research, v. 143, 3, pp. 1185–1217, **WP 989 (November** 2014).
- COVA P., P. PAGANO and M. PISANI, *Domestic and international effects of the Eurosystem Expanded Asset Purchase Programme*, IMF Economic Review, v. 67, 2, pp. 315-348, WP 1036 (October 2015).
- ERCOLANI V. and J. VALLE E AZEVEDO, *How can the government spending multiplier be small at the zero lower bound?*, Macroeconomic Dynamics, v. 23, 8. pp. 3457-2482, **WP 1174 (April 2018).**
- FERRERO G., M. GROSS and S. NERI, *On secular stagnation and low interest rates: demography matters,* International Finance, v. 22, 3, pp. 262-278, **WP 1137 (September 2017).**
- FOA G., L. GAMBACORTA, L. GUISO and P. E. MISTRULLI, *The supply side of household finance*, Review of Financial Studies, v.32, 10, pp. 3762-3798, **WP 1044 (November 2015).**
- GIORDANO C., M. MARINUCCI and A. SILVESTRINI, *The macro determinants of firms' and households' investment: evidence from Italy*, Economic Modelling, v. 78, pp. 118-133, WP 1167 (March 2018).
- GOMELLINI M., D. PELLEGRINO and F. GIFFONI, *Human capital and urban growth in Italy*,1981-2001, Review of Urban & Regional Development Studies, v. 31, 2, pp. 77-101, **WP 1127 (July 2017).**
- MAGRI S., Are lenders using risk-based pricing in the Italian consumer loan market? The effect of the 2008 crisis, Journal of Credit Risk, v. 15, 1, pp. 27-65, WP 1164 (January 2018).
- MAKINEN T., A. MERCATANTI and A. SILVESTRINI, *The role of financial factors for european corporate investment*, Journal of International Money and Finance, v. 96, pp. 246-258, **WP 1148 (October 2017).**
- MIGLIETTA A., C. PICILLO and M. PIETRUNTI, *The impact of margin policies on the Italian repo market*, The North American Journal of Economics and Finance, v. 50, **WP 1028 (October 2015).**

- MONTEFORTE L. and V. RAPONI, Short-term forecasts of economic activity: are fortnightly factors useful?, Journal of Forecasting, v. 38, 3, pp. 207-221, WP 1177 (June 2018).
- NERI S. and A. NOTARPIETRO, Collateral constraints, the zero lower bound, and the debt-deflation mechanism, Economics Letters, v. 174, pp. 144-148, WP 1040 (November 2015).
- PEREDA FERNANDEZ S., *Teachers and cheaters. Just an anagram?*, Journal of Human Capital, v. 13, 4, pp. 635-669, WP 1047 (January 2016).
- RIGGI M., Capital destruction, jobless recoveries, and the discipline device role of unemployment, Macroeconomic Dynamics, v. 23, 2, pp. 590-624, WP 871 (July 2012).

2020

- BRIPI F., D. LOSCHIAVO and D. REVELLI, Services trade and credit frictions: evidence with matched bank *firm data*, The World Economy, v. 43, 5, pp. 1216-1252, WP 1110 (April 2017).
- COIBION O., Y. GORODNICHENKO and T. ROPELE, *Inflation expectations and firms' decisions: new causal evidence*, Quarterly Journal of Economics, v. 135, 1, pp. 165-219, WP 1219 (April 2019).
- CORSELLO F. and V. NISPI LANDI, *Labor market and financial shocks: a time-varying analysis*, Journal of Money, Credit and Banking, v. 52, 4, pp. 777-801, **WP 1179 (June 2018).**
- D'IGNAZIO A. and C. MENON, *The causal effect of credit Guarantees for SMEs: evidence from Italy,* The Scandinavian Journal of Economics, v. 122, 1, pp. 191-218, **WP 900 (February 2013).**
- RAINONE E. and F. VACIRCA, *Estimating the money market microstructure with negative and zero interest rates*, Quantitative Finance, v. 20, 2, pp. 207-234, **WP 1059 (March 2016).**
- RIZZICA L., Raising aspirations and higher education. Evidence from the UK's widening participation policy, Journal of Labor Economics, v. 38, 1, pp. 183-214, WP 1188 (September 2018).

#### FORTHCOMING

- ARDUINI T., E. PATACCHINI and E. RAINONE, *Treatment effects with heterogeneous externalities*, Journal of Business & Economic Statistics, **WP 974 (October 2014).**
- BALTRUNAITE A., C. GIORGIANTONIO, S. MOCETTI and T. ORLANDO, *Discretion and supplier selection in public procurement*, Journal of Law, Economics, and Organization, WP 1178 (June 2018).
- BOLOGNA P., A. MIGLIETTA and A. SEGURA, *Contagion in the CoCos market? A case study of two stress events*, International Journal of Central Banking, WP 1201 (November 2018).
- BOTTERO M., F. MEZZANOTTI and S. LENZU, *Sovereign debt exposure and the Bank Lending Channel: impact on credit supply and the real economy,* Journal of International Economics, **WP 1032 (October 2015).**
- BRONZINI R., G. CARAMELLINO and S. MAGRI, Venture capitalists at work: a Diff-in-Diff approach at latestages of the screening process, Journal of Business Venturing, WP 1131 (September 2017).
- BRONZINI R., S. MOCETTI and M. MONGARDINI, *The economic effects of big events: evidence from the Great Jubilee 2000 in Rome*, Journal of Regional Science, WP 1208 (February 2019).
- COVA P. and F. NATOLI, *The risk-taking channel of international financial flows*, Journal of International Money and Finance, **WP 1152 (December 2017).**
- COVA P., P. PAGANO, A. NOTARPIETRO and M. PISANI, Secular stagnation, R&D, public investment and monetary policy: a global-model perspective, Macroeconomic Dynamics, WP 1156 (December 2017).
- DEL PRETE S. and S. FEDERICO, *Do links between banks matter for bilateral trade? Evidence from financial crises*, Review of World Economics, WP 1217 (April 2019).
- GERALI A. and S. NERI, *Natural rates across the Atlantic*, Journal of Macroeconomics, WP 1140 (September 2017).
- LIBERATI D. and M. LOBERTO, *Taxation and housing markets with search frictions*, Journal of Housing Economics, WP 1105 (March 2017).
- LOSCHIAVO D., Household debt and income inequality: evidence from Italian survey data, Review of Income and Wealth, WP 1095 (January 2017).
- MOCETTI S., G. ROMA and E. RUBOLINO, *Knocking on parents' doors: regulation and intergenerational mobility*, Journal of Human Resources, WP 1182 (July 2018).

- NISPI LANDI V. and A. SCHIAVONE, *The effectiveness of capital controls*, Open Economies Review, **WP 1200** (November 2018).
- PANCRAZI R. and M. PIETRUNTI, *Natural expectations and home equity extraction*, Journal of Housing Economics, **WP 984 (November 2014).**
- PEREDA FERNANDEZ S., Copula-based random effects models for clustered data, Journal of Business & Economic Statistics, WP 1092 (January 2017).

RAINONE E., The network nature of otc interest rates, Journal of Financial Markets, WP 1022 (July 2015).

- SANTIONI, R., F. SCHIANTARELLI and P. STRAHAN, *Internal capital markets in times of crisis: the benefit of group affiliation*, Review of Finance, WP 1146 (October 2017).
- SCHIANTARELLI F., M. STACCHINI and P. STRAHAN, Bank Quality, judicial efficiency and loan repayment delays in Italy, Journal of Finance, WP 1072 (July 2016).