

# Temi di Discussione

(Working Papers)

Taxation and housing markets with search frictions

by Danilo Liberati and Michele Loberto







# Temi di discussione

(Working papers)

Taxation and housing markets with search frictions

by Danilo Liberati and Michele Loberto

Number 1105 - March 2017

The purpose of the Temi di discussione series is to promote the circulation of working papers prepared within the Bank of Italy or presented in Bank seminars by outside economists with the aim of stimulating comments and suggestions.

The views expressed in the articles are those of the authors and do not involve the responsibility of the Bank.

*Editorial Board:* Ines Buono, Marco Casiraghi, Valentina Aprigliano, Nicola Branzoli, Francesco Caprioli, Emanuele Ciani, Vincenzo Cuciniello, Davide Delle Monache, Giuseppe Ilardi, Andrea Linarello, Juho Taneli Makinen, Valerio Nispi Landi, Lucia Paola Maria Rizzica, Massimiliano Stacchini. *Editorial Assistants:* Roberto Marano, Nicoletta Olivanti.

ISSN 1594-7939 (print) ISSN 2281-3950 (online)

Printed by the Printing and Publishing Division of the Bank of Italy

# TAXATION AND HOUSING MARKETS WITH SEARCH FRICTIONS

by Danilo Liberati\* and Michele Loberto\*

#### Abstract

Housing taxation is an important policy instrument that shapes households' choices about homeownership and renting as well as the evolution of the housing market. We study the effects of housing taxation in a model with search and matching frictions in the property market and a competitive rental market. We show a new transmission channel for a housing tax reform that works through a 'shifting' effect from landlords to tenants. We calibrate the model in order to estimate the long-run effects of a recent housing market taxation reform and the extent of property tax capitalization on house prices. We show that property taxation on owner-occupied dwellings has a negative effect on property and rental prices, whereas taxes on second homes have opposite qualitative effects. The simultaneous increase in both these instruments may mitigate the dynamics of prices and rents as well as the change in the ratio between the share of owners and renters, leading to a partial capitalization taxation on prices.

#### **JEL Classification**: R21, R31, E62. **Keywords**: housing market, matching, property taxation.

Contents	
1. Introduction	5
1.1 Related literature	8
2. The model economy	9
2.1 Household turnover and matching	10
2.2 Households value functions and transaction prices	13
3. Simulation results	16
3.1 Calibration	16
3.2 Effects of property taxation	
3.3 Effects of 2011 housing taxation reform in Italy	22
3.4 Discussion	
4. Conclusions	
References	
Appendix A	
Appendix B	

# Contents

<sup>\*</sup> Bank of Italy, Directorate General for Economics, Statistics and Research.

# 1 Introduction<sup>1</sup>

In the housing market trade is not instantaneous, despite there are simultaneously many buyers and sellers. Potential buyers need a substantial period of time in order to find and buy a home they like, while sellers have to wait several months before they are able to sell their home. Houses are heterogeneous goods, somewhat unique, and they are traded in a market characterized by large uncertainty regarding trading opportunities. Consequently, as the assumption of instantaneous and costless coordination of trade is not suitable, the Walrasian paradigm seems inadequate to describe this market and a growing literature is resorting to search and matching models. Buyers and sellers should search for each other until they find a trading opportunity that satisfy both parties.

Search theory is not only more appropriate from a theoretical point of view but, as shown by many authors, it allows to rationalize several stylized facts of the housing markets: the observed natural vacancy rate (Wheaton, 1990), price momentum (Head et al., 2014) and seasonality of house prices (Ngai and Tenreyro, 2014), the correlation of prices with sales and time on market (Diaz and Jerez, 2013). Search and matching models have been also used to analyze the effects of policy tools, such as transactions taxes (Lundborg and Skedinger, 1999).

In this paper we propose an application of search and matching models to the analysis of the longrun effects of property taxation on the structure of the housing market. We also consider the effects of a rental income taxation's variation to landlords. We start from the seminal model by Wheaton (1990) and we explicitly include an active rental market with endogenous demand and supply in order to consider the household tenure choice. As discussed by Poterba (1984), this decision crucially depends on the user cost of owner-occupation which is related to depreciation, tax and maintenance costs. In an asset-pricing perspective, in equilibrium the price of a house is equal to the present discounted value of its future service stream, represented by its real rental service value minus the user cost of owning a home: this highlights the link between property taxes and house prices.

There is a large consensus about tax capitalization into prices. Nevertheless, the empirical literature fail to agree on the extent of this effect (Palmon and Smith, 1998).<sup>2</sup> Bai et al. (2014) find totally opposite effects of property taxation on home prices in different cities, depending on institutional details of the taxation framework other than tax rates. We believe that a major issue that hinders a sound assessment of housing property taxation is related to the possible presence of a preferential treatment

<sup>&</sup>lt;sup>1</sup>We wish to thank Giorgio Albareto, Elisa Guglielminetti, Giovanna Messina, Libero Monteforte, Alfonso Rosolia, Giordano Zevi, Roberta Zizza and Francesco Zollino for their insightful comments and suggestions. The views expressed in this paper are those of the authors and do not reflect the views of Bank of Italy. Any residual errors are ours alone.

 $<sup>^{2}</sup>$ Empirical papers face endogeneity issues well recognized in the literature and, in addition, the difficulty to control for all the components of housing services and user cost.

for owner-occupied dwellings in place in many countries (i.e. through lower tax rates). Another issue is that property taxation reforms could be associated with a more general review of the housing taxation framework. Indeed, this is the case of Italy. Here, tax rates on owner-occupied dwellings are lower than not owner-occupied dwellings. Furthermore, in the period 2011-2012 the reform of property taxes was almost simultaneous to the one on landlords rental income taxation. The almost contemporaneous change of different instruments and the inertia of house prices make the identification of the effects of the different policy tools very challenging, especially if, in principle, they can have opposite effects. We will try to overcome this issue by calibrating our model to reproduce some stylized facts related to the Italian housing market in the period 2007-2012. Therefore, we estimate the extent of tax capitalization on prices and the effects of each policy tool on the long-run equilibrium levels of the main variables.

In our model there is a continuum of families. Each of them should live in a house, which can be owned or rented, and derives utility from the type of tenure and idiosyncratic preferences. There are two markets for dwellings. The first one is a decentralized property market subject to matching frictions as in Wheaton (1990), where both buyers and sellers search for a counterpart and the transaction price is bilaterally determined by Nash bargaining. The second one is a frictionless rental market, where those who do not own a house meet landlords and stipulate one period contracts at a endogenous market price. Since the presence of the rental market is crucial for our research question, we explicitly model demand and supply: households who own two dwellings must choose between renting or searching for buyers, while only a fraction of all tenants are searching to buy (because of a search cost). This means that we allow for an endogenous participation from both the demand and the supply side, at the cost to giving up some degree of tractability of the model.

According to our calibration, the introduction of an active rental market provides new insights compared to a standard search model. On the one hand, an increase of property taxes on owneroccupied houses have a negative effect on housing demand and prices, as standard in the literature. On the other hand, the opposite effect results from an increase of property taxes on second homes: landlords who own two houses shift part of the tax burden on tenants. Since tenants have to pay a higher rent, it is more convenient to become homeowner. Consequently, demand for owner-occupied housing rises, putting an upward pressure on prices. In the long run the system adjusts to the permanent tax variation and in the new steady state the fraction of homeowners increases, as well as house prices and rents. Given that our model allows for an active rental market, we can also consider the effects of a reduction of the rental income taxation on landlords: the shifting effect works also in this scenario. As a matter of fact, there are more incentives for owners of a second home to rent this dwelling. As the offer increases, rental prices decrease, inducing households to rent instead to buy. By a mechanism similar to the one described above, both house prices and homeownership decrease.

Of course, we are aware that other features can be included. Nevertheless, we believe they do not qualitatively change our results. Assuming perfect capital markets can be handled by observing the positive relationship between the house prices dynamics and the amount of resources used a downpayment. Relaxing the assumption of fixed housing stock does not change our insights because the low elasticity of housing supply with respect to the home prices. Finally, our model is robust to the inclusion of vacant houses: we are able to show that if a vacant house have no flow utility, the implications in this new economy are the same of the benchmark setup.

We employ our model for an evaluation of the taxation reforms adopted in Italy in recent years. Regarding property taxation, the fiscal legislation in Italy allows for different tax rates among owneroccupied houses and other dwellings, encouraging homeownership. Between 2008 and 2011 owneroccupied houses were completely exempted from property taxes (and before 2008 they received a preferential treatment), but in 2012 taxation was restored. At the same time the tax burden on second homes was raised further. We find that in the long run the property tax reform approved at the end of 2011 would make house prices decreasing by 1.3 percent and rents increasing by 6.0 percent in real terms.<sup>3</sup> Moreover, it should increase homeownership by 1.2 percentage points.

Moreover, in 2011 a reform of rental income taxation for landlords reduced their average tax burden. Through the simultaneous consideration of rental and property reforms we find that in the long run also rents go down (by 15.3 percent in real terms).<sup>4</sup> As there are some shortcuts in our analysis that make us believe that the results for rental income taxation could be just an upper bound, we consider this application useful to remark that additional changes in the housing taxation at large modify the assessment of the effects of property taxation.

We use our model to estimate the extent to which property taxes are capitalized on housing prices. We find that property taxes are partially capitalized, although our estimates imply a significant degree of capitalization, in line with those by Palmon and Smith (1998) for U.S. Differently from the previous literature, we are able to show that partial capitalization emerges because of the simultaneous working of the two mechanism described above. While the impact on prices of an increase of taxation on owner-occupied dwellings is significantly negative, the same percentage point increase of tax rates on

<sup>&</sup>lt;sup>3</sup>We want to stress that our exercise has nothing to say about the short-run evolution of the housing market. Therefore, we cannot exclude that in short-run the effects of property taxation could have been different.

<sup>&</sup>lt;sup>4</sup>Previously, rents added to other incomes determining the total taxable income of landlords and, therefore, rental income taxes were progressive. Landlords can now choose the new alternative regime: rental income taxes are proportional and they do not cumulate to other incomes, implying a lower tax burden especially for medium-high income landlords (Chiri et al., 2013).

second homes leads to a slight rise of house prices, that reduces the extent of tax capitalization.

The paper is structured as follows. The next section reviews the theoretical and empirical literature on housing market and taxation while section 2 describes the model. Section 3 describes the calibration strategy and show the results of our policy experiments. Finally, section 4 concludes.

#### 1.1 Related literature

A large volume of empirical literature starting with Oates (1969) has analyzed if increasing property taxes affect negatively house prices and to which extent. Thi is consistent with the frictionless assetpricing model of the owner-occupied housing market proposed by Poterba (1984): buyers should equate the price of a house with the present discounted value of its future service stream, represented by its real rental service value minus the user cost, including property taxes. As discussed by Palmon and Smith (1998) this literature fails to reach a consensus regarding the extent of such capitalization, also due to several issues involved in this exercise: firstly, there can be reverse causality (from prices to tax rates) when a fixed amount of tax revenue is targeted, as higher house values allow to impose lower tax rates; secondly, when property taxes are used to finance local public services, higher tax rate could be associated with higher prices because of the better quality of public goods. Recently, Bai et al. (2014) find totally opposite effects of property taxation on home prices in different Chinese cities, depending on taxation specifics other than tax rates.

The asset pricing approach to house price determination does not consider the interaction between tax policies and other market imperfections, such as informational frictions that hinder trade coordination in the housing market. Starting from this consideration, but also thanks to the ability to reproduce some stylized fact of the real estate market, the search and matching approach has received growing attention in recent years. The seminal contribution in this literature was provided by Wheaton (1990). In his model households buy and sell dwellings in a decentralized housing market subject to search frictions. Each family derives a flow utility from living in a house it likes. Due to an idiosyncratic preference shock a household becomes uncomfortable with its home and starts looking for a new one, incurring in a costly search effort. Once a new dwelling is found, the household move in the new location and put the previous home on sale. In this framework market prices are determined on a bilateral basis by Nash bargaining. Han and Strange (2015) provide a review of the growing literature originated from this contribution.<sup>5</sup> With respect to these contributions, we extend the basic framework

 $<sup>^{5}</sup>$ Ngai and Sheedy (2015) analyze the case in which the decision of moving house is endogenous and show how it is sensitive to macroeconomic and policy variables such as interest rates and taxes. Moen et al. (2015) show how the transaction sequence decision of moving homeowners (buy first or sell first) is interdependent on housing market conditions and this can give rise to multiple equilibria and cycles. Lundborg and Skedinger (1999) show how transaction

of Wheaton (1990) including a fully specified rental market with endogenous rent prices and explicitly modeling the tenure choice. Also other papers in this literature feature a rental market, but differently from us it is generally modeled as a reservation state for unmatched buyers (Diaz and Jerez, 2013) or such that there is no trade-off for owners between renting or searching for buyers (Moen et al., 2015).

Sommer et al. (2013) present a dynamic general equilibrium model with markets for homeownership and rental properties to study the effects of interest rates, loan-to-values and income distribution on equilibrium house prices and rents, but assume credit frictions rather than search frictions in the housing market. The most related contributions to our work in this literature are Gervais (2002) and Sommer and Sullivan (2014). Both papers consider the effects of preferential tax treatment of homeownership in US in a stochastic life cycle economy populated by heterogeneous individuals who can either own or rent a house. In Gervais (2002) repealing the mortgage interest deduction leads to a decline in homeownership, because it increases the cost of ownership but does not reduce downpayment requirements (because house prices are kept fixed). In Sommer and Sullivan (2014), where both house prices and rents are allowed to adjust, a reduction in the tax deductions available to homeowners leads to a decline in house prices because of the higher user cost. This allows low wealth households to become homeowners because of the lower downpayment required. Moreover, as rents remain roughly constant while house prices decline, the positive effect on homeownership reinforces, because it becomes cheaper relative to renting. The main difference between our results and those of Sommer and Sullivan (2014) are related to the impact of property taxation on rental prices. Indeed, we find that rental prices should increase, in line with the empirical findings of Tsoodle and Turner (2008).

# 2 The model economy

Time is discrete, starts at t = 0, and continues forever. The economy is populated by a continuum of long-lived households with measure 1. They have linear preferences over consumption and receive each period a constant endowment w of goods, equal across all of them. The discount factor of future utility is  $\beta < 1$ .

Each family lives in a house, which can be owned or rented. Living in the house provides a constant flow utility, that depends on the type of tenure and preferences: if the household owns the house and she likes it, then she enjoys a utility  $u^m$ , otherwise the utility flow is  $u^u < u^m$  (meaning also the case in which she lives in a rented dwelling). We define a household that likes the house where she lives as *matched*. At the same time, the owners incur in each period a cost of maintenance and they should pay a real estate property tax.

taxes reduce search effort and matching rates in the Wheaton (1990) model, because lower the private gains of a search.

Each family owns zero, one or two dwellings. Non-owners live in a rented house, while those who own two houses live in the one they prefer and put the other for sale or for rental. No household has the incentive to keep a vacant dwelling, because the ownership of a second house does not provide any utility per se.<sup>6</sup> Moreover, we assume perfect capital markets and, therefore, households do not own houses as a mean of saving.<sup>7</sup> As standard in the literature, we also impose that families cannot live in a dwelling they have put on sale.

There are two markets for dwellings. The first is a decentralized housing market subject to matching frictions as in Wheaton (1990) where both buyers and sellers search for a counterpart. In this market a buyer meets a seller with a probability strictly less than one. When there is a match, the transaction price, P, is bilaterally determined through generalized Nash bargaining. As all families need a house to live, non-owners must find a dwelling in the rental market. Since the choice of the house to buy is definitively much more difficult and challenging than the choice of the house to rent, we assume that the latter market is frictionless and centralized: renters stipulate one-period contracts with landlords in exchange for the payment of an endogenously determined market price R. This assumption allows us to keep the model more tractable.

Finally, there is no construction sector and the stock of houses is fixed, equal to H > 1.

#### 2.1 Household turnover and matching

Since we want to explicitly model the equilibrium on the rental market, the number of states each family can visit during her lifetime is greater than in the standard search literature.<sup>8</sup> In particular, we want to consider the problem of both households that voluntarily live in a rented dwelling and those who instead are actively searching in order to buy. Moreover, households that own more than one dwelling should choose if they want to put their second house for sale or for rent. Therefore, at time t households can stay in eight different states  $\mathcal{H}^{kxy}$ , depending on three different dimensions: (i) the number of houses they own,  $k \in \{0, 1, 2\}$ ; (ii) if they enjoy utility  $u^m$  or  $u^u$ ,  $x \in \{m, u\}$ ; (iii) if they participate into the sales, the rental market or neither of the two,  $y \in \{h, r, o\}$ . From now on we define  $N^{kxy}$  as the fraction of families in state  $\mathcal{H}^{kxy}$ .

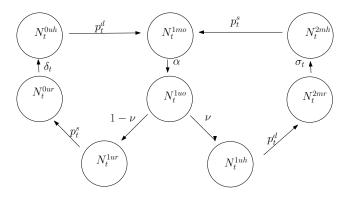
Table 1 and Figure 1 summarize household types and transitions from one state to the others. We start the description of the model from type  $\mathcal{H}^{1mo}$ , i.e. families who own only one house, perfectly

<sup>&</sup>lt;sup>6</sup>We will show in section 3.4 an extension of the model where a vacant house gives to the owner a per period utility flow. In this case in equilibrium a positive fraction of households keep their second house vacant.

<sup>&</sup>lt;sup>7</sup>Since we assume linear preferences, households are indifferent about the timing of their consumption.

<sup>&</sup>lt;sup>8</sup>In standard models as in Wheaton (1990) households can visit only three states: (i) those who own one house and they are comfortable with it; (ii) those who own one house but they are searching for a new one; (iii) those who own two dwellings and are searching in the sales market as sellers.

Figure 1: Transitions among states



matched and with no participation in the rental and property markets, meaning that they receive a flow utility  $u^m$ . However, they are subject to idiosyncratic preference shocks and with probability  $\alpha$  they have to change their house. This can reflect the fact that they have to move in a different place for work reasons or other changes in their status (i.e. in the household size) or income gains/losses that make them uncomfortable with their current dwelling.<sup>9</sup> Those families who receive the shock, defined as  $\mathcal{H}^{1uo}$ , remain in their house, but they become unmatched and receive utility  $u^u$ . In the next period we assume that a fraction  $\nu$  of them choose to enter the housing market as buyers looking for a new house  $(\mathcal{H}^{1uh})$  whereas the remaining fraction,  $1 - \nu$ , enters as sellers in the housing market and move in a rented house  $(\mathcal{H}^{1ur})$ .<sup>10</sup> You can think at this type as those who have to move to a different town and have no possibility to search for a new house while they live in the old one; in this case, it would be better to move in a rented dwelling and to take time before to start searching. Moreover, as can be seen from Figure 1, if  $\nu = 1$  in steady state there will be no renters and, therefore, no rental market: in this case our model collapses to Wheaton (1990).<sup>11</sup>

Following Figure 1,  $\mathcal{H}^{1ur}$  households that at time t sell their house at t+1 become voluntary renters  $(\mathcal{H}^{0ur})$ . Those are families that do not own dwellings and do not search for a new house  $(\mathcal{H}^{0ur})$ . Each period some of them start to actively search for a new house. Families that do not own any house but are actively searching are defined as  $\mathcal{H}^{0uh}$ .

Households  $\mathcal{H}^{1uh}$  that find a counterparty in the housing market in the next period move in the new house and rent the old one, becoming *landlords*  $(\mathcal{H}^{2mr})$ . Finally, in the next periods some of them can decide to put their second house for sale.<sup>12</sup> In the following equations we describe how the mass

 $<sup>^{9}</sup>$ In doing this assumption we follow the literature. In Wheaton (1990) this is rationalized assuming that there are only two different types of dwellings, therefore only those with own one dwelling can be mismatched.

<sup>&</sup>lt;sup>10</sup>By the assumption we have made at beginning, sellers cannot live in the dwelling they have put for sale, therefore if they do not own any other house they should rent.

<sup>&</sup>lt;sup>11</sup>See the Appendix A.2.

 $<sup>^{12}</sup>$ Differently from us, Moen et al. (2015) assume that a house put for sale can be rented, allowing the owner to get some rent while is searching for a buyer. As shown by Krainer (2001), the two opposite assumptions can lead to different

of different types evolve dynamically:

$$N_{t+1}^{0ur} - N_t^{0ur} = p_t^s N_t^{1ur} - \delta_t N_t^{0ur}$$
(1)

$$N_{t+1}^{0uh} - N_t^{0uh} = -p_t^d N_t^{0uh} + \delta_t N_t^{0ur}$$
(2)

$$N_{t+1}^{1mo} - N_t^{1mo} = p_t^d N_t^{0uh} + p_t^s N_t^{2mh} - \alpha N_t^{1mo}$$
(3)

$$N_{t+1}^{1uo} - N_t^{1uo} = \alpha N_t^{1mo} - \nu N_t^{1uo} - (1-\nu) N_t^{1uo}$$
(4)

$$N_{t+1}^{1ur} - N_t^{1ur} = (1 - \nu)N_t^{1uo} - p_t^s N_t^{1ur}$$
(5)

$$N_{t+1}^{1uh} - N_t^{1uh} = \nu N_t^{1uo} - p_t^d N_t^{1uh}$$
(6)

$$N_{t+1}^{2mr} - N_t^{2mr} = p_t^d N_t^{1uh} - \sigma_t N_t^{2mr}$$
(7)

$$N_{t+1}^{2mh} - N_t^{2mh} = \sigma_t N_t^{2mr} - p_t^s N_t^{2mh}$$
(8)

The transition probabilities  $\alpha$  and  $\nu$  are exogenous and time-invariant because they reflect preference shocks. All the other transition probabilities are endogenous. Buyers and sellers find a counterparty in the housing market with probabilities  $p_t^d$  and  $p_t^s$ , determined by a matching technology described below. In each period there is a fraction  $\delta_t$  of  $\mathcal{H}^{0ur}$  households that start searching for a dwelling. We assume, as will be shown later, that renters should pay each period a search cost in the housing market and  $\delta_t$  is pinned down by a free entry condition. Something similar happens for families that own two houses. We will assume that those households are indifferent among renting or selling their second house and we let  $\sigma_t$  to be pinned down by a free entry condition.

We define the mass of buyers in the housing market as  $D_t^h \equiv N_t^{0uh} + N_t^{1uh}$ , while the sellers are  $S_t^h \equiv N_t^{1ur} + N_t^{2mh}$ . The number of transactions between buyers and sellers is given by a standard matching technology  $\mathcal{M}(D_t^h, S_t^h)$ . We assume it is continuous, non-negative, increasing in both arguments and concave, with  $\mathcal{M}(0, S_t^h) = \mathcal{M}(D_t^h, 0) = 0$  for all  $(D_t^h, S_t^h)$ . We also assume that  $\mathcal{M}$  displays constant returns to scale. Consequently, the probability to find a counterpart for buyers and sellers are

$$p_t^d = \frac{\mathcal{M}\left(D_t^h, S_t^h\right)}{D_t^h} \qquad p_t^s = \frac{\mathcal{M}\left(D_t^h, S_t^h\right)}{S_t^h}$$

Since there is no endogenous search effort, arrival probabilities are equal for all buyers (sellers) and do not depend on their types. It is also useful to define the tightness of housing market as  $\theta_t \equiv \frac{D_t^h}{S_t^h}$ . Given the assumption of constant returns to scale, we can rewrite the matching function as  $S_t^h \mathcal{M}(\theta_t, 1)$  and  $p_t^s = \theta_t p_t^d$ . In our empirical exercise we will assume that  $\mathcal{M}$  is a Cobb-Douglas function

$$\mathcal{M}\left(D_{t}^{h}, S_{t}^{h}\right) = A\left(D_{t}^{h}\right)^{\eta} \left(S_{t}^{h}\right)^{1-\eta}$$

results about market behavior.

Table 1: Household Typologies

Household States		
$\mathcal{H}^{0ur}$	Households who do not own dwellings, live in a rented houses and are not	
	searching in the housing market	
$\mathcal{H}^{0uh}$	Households who do not own dwellings, live in a rented houses and are searching	
	in the housing market	
$\mathcal{H}^{1mo}$	Households who own the dwelling where they live and they like it	
$\mathcal{H}^{1uo}$	Households who own the dwelling where they live but they dislike it	
$\mathcal{H}^{1uh}$	Households who own the dwelling where they live, they dislike their house and	
	they are searching in the housing market in order to buy a second house	
$\mathcal{H}^{1ur}$	Households who own one dwelling, but they live in a rented house and they	
	are searching in the housing market to sell their house	
$\mathcal{H}^{2mr}$	Households who own two dwellings, they live in the house they like and rent	
	the other house	
$\mathcal{H}^{2mh}$	Households who own two dwellings, they live in the house they like and are	
	searching in the housing market to sell the other house	

Rental contracts for time t are signed at the beginning of the period in a centralized and frictionless market. Therefore, the market clearing condition implies that in each period the mass of *landlords* must be equal to the mass of families who need a rented dwelling:

$$N_t^{2mr} = N_t^{0ur} + N_t^{0uh} + N_t^{1ur}$$
(9)

In addition to the equilibrium condition on the rental market, the equation system (1)-(8) is closed by the two following conditions:

$$1 = N_t^{0ur} + N_t^{0uh} + N_t^{1mo} + N_t^{1uo} + N_t^{1ur} + N_t^{1uh} + N_t^{2mr} + N_t^{2mh}$$
(10)

$$H = N_t^{1mo} + N_t^{1uo} + N_t^{1ur} + N_t^{1uh} + 2N_t^{2mr} + 2N_t^{2mh}$$
(11)

Equations (10) and (11) imply that the measure of households and the stock of houses are fixed.

#### 2.2 Households value functions and transaction prices

The current value for households of being in a particular state at the beginning of time t is given by the flow utility from housing and consumption and their expected discounted utility. The components of flow utility are heterogeneous among households types, apart from the endowment w, due to differences in housing utility but also because of the costs associated with the ownership of a house. Owners should pay taxes on real estate property,  $\tau_1 \bar{P}_t$  or  $\tau_2 \bar{P}_t$ , and maintenance costs m, while renters only pay the rent R. We allow for a different property tax rates on dwellings, depending on whether they are occupied by the owner ( $\tau_1$ ) or not ( $\tau_2$ ). The tax base is the average value of housing  $barP_t$ , defined below.

The value functions of households who do not own any house are given by:

$$V_t^{0ur} = u^u + w - R_t + \beta \max\left[V_{t+1}^{0uh}, V_{t+1}^{0ur}\right]$$
(12)

$$V_t^{0uh} = u^u + w - R_t - \kappa + \beta \left\{ p_t^d \left[ V_{t+1}^{1mo} - \mathbb{E}_t \left( P_t | i = 0 \right) \right] + \left( 1 - p_t^d \right) V_{t+1}^{0uh} \right\}$$
(13)

Households  $\mathcal{H}^{0ur}$  and  $\mathcal{H}^{0uh}$  have the same flow utility, apart from the disutility cost to search in the housing market,  $\kappa$ . This cost, that can be interpreted as the opportunity cost of the time spent to find a mortgage, avoids all renters to enter the housing market. Sellers do not incur any search cost. Since renters decide endogenously to start searching, there should be a free-entry condition  $V_t^{0ur} = V_t^{0uh}$  for all t.<sup>13</sup> Since in the housing market there are two different typologies of buyers and sellers and prices are determined by Nash bargaining, the effective price that buyers should pay is not ex ante known because it depends also on the type of seller they meet. Ex ante the price that  $\mathcal{H}^{1uh}$  households expect to pay is  $\mathbb{E}_t (P_t | i = 0)$ , that we define below.

Households that own only the house where they live have to pay each period a real estate property tax  $\tau_1 \bar{P}_t$  and a maintenance cost m. Families perfectly matched get utility  $u^m$  while those that dislike their house enjoy  $u^u$ . The future expected utility of households  $\mathcal{H}^{1mo}$  reflect the possibility that they receive an idiosyncratic preference shock and in the next period they are not comfortable anymore with their house.

$$V_t^{1mo} = u^m + w - \tau^1 \bar{P}_t - m + \beta \left[ (1 - \alpha) V_{t+1}^{1mo} + \alpha V_{t+1}^{1uo} \right]$$
(14)

Mismatched households with only one house have different value functions, depending on the fact they want to buy a new dwelling or to put for sale the old one in order to move in a rented house.

$$V_t^{1uo} = u^u + w - \tau^1 \bar{P}_t - m + \beta \left[ (1 - \nu) V_{t+1}^{1ur} + \nu V_{t+1}^{1uh} \right]$$
(15)

The following two equations are the value functions for types  $\mathcal{H}^{1ur}$  and  $\mathcal{H}^{1uh}$ :

$$V_t^{1ur} = u^u + w - R_t - \tau^2 \bar{P}_t - m + \beta \left\{ p_t^s \left[ V_{t+1}^{0ur} + \mathbb{E}_t \left( P_t | j = 0 \right) \right] + (1 - p_t^s) V_{t+1}^{1ur} \right\}$$
(16)

$$V_t^{1uh} = u^u + w - \tau^1 \bar{P}_t - m - \tilde{\kappa} + \beta \left\{ p_t^d \left[ V_{t+1}^{2mr} - \mathbb{E}_t \left( P_t | i = 1 \right) \right] + \left( 1 - p_t^d \right) V_{t+1}^{1uh} \right\}$$
(17)

<sup>&</sup>lt;sup>13</sup>Let's suppose, in fact, that  $V_t^{0ur} < V_t^{0uh}$ : in this case more renters would start looking for a house and therefore housing demand increases lowering  $p^d$  until  $V_t^{0ur} = V_t^{0uh}$  is restored.

It should be noted that  $\mathcal{H}^{1ur}$  households pay a rent  $R_t$  and taxes  $\tau^2 \bar{P}_t$ , because they do not occupy their house. In terms of expected utility they differ from  $\mathcal{H}^{1uh}$  because they have the perspective to become voluntary renters, while the seconds will become landlords. Moreover,  $\mathcal{H}^{1uh}$  are subject to a search cost  $\tilde{\kappa} < \kappa$ , meaning that for those who are already homeowners is easier to buy a house.

Finally, the value functions of agents that own two houses are the following:

$$V_t^{2mr} = u^m + w + R_t(1 - \tau^i) - \tau^1 \bar{P}_t - (1 - d)\tau^2 \bar{P}_t - 2m + \beta \max\left[V_{t+1}^{2mh}, V_{t+1}^{2mr}\right]$$
(18)

$$V_t^{2mh} = u^m + w - \tau^1 \bar{P}_t - \tau^2 \bar{P}_t - 2m + \beta \left\{ p_t^s \left[ V_{t+1}^{1mo} + \mathbb{E}_t \left( P_t | j = 1 \right) \right] + (1 - p_t^s) V_{t+1}^{2mh} \right\}$$
(19)

Both types of households enjoy housing utility  $u^m$ , pay maintenance costs on both houses and the same taxes on the first house. However, *landlords* pay rental income taxes  $R_t \tau^i$ , but receive a discount on property taxes for the second house they rent. Since  $\sigma_t$  is endogenously determined, we impose the free entry condition on the housing market  $V_t^{2mr} = V_t^{2mh}$  for all t. This means that households are indifferent between renting their house or trying to sell it.

Since in the sales market there are two types of buyers and two of sellers, each with a different value function, transaction prices will be heterogeneous, independently of the fact that there are no quality differences among dwellings. This is because prices are determined by Nash bargaining and the different households have also different reservation utilities. We define the effective transaction price as  $P^{i,j}$ , where i, j = 0, 1. The index *i* identifies the typology of buyers, while *j* the sellers:

$$i = \begin{cases} 0 & \text{if buyers} = N^{0uh} \\ 1 & \text{if buyers} = N^{1uh} \end{cases} \qquad j = \begin{cases} 0 & \text{if sellers} = N^{1ur} \\ 1 & \text{if sellers} = N^{2mh} \end{cases}$$

Assuming buyers have bargaining power  $\chi \in (0, 1)$ , transaction prices are defined as follows:

$$P_t^{00} = \beta \left[ (1 - \chi) \left( V_{t+1}^{1mo} - V_{t+1}^{0uh} \right) + \chi \left( V_{t+1}^{1ur} - V_{t+1}^{0ur} \right) \right]$$
(20)

$$P_t^{01} = \beta \left[ (1 - \chi) \left( V_{t+1}^{1mo} - V_{t+1}^{0uh} \right) + \chi \left( V_{t+1}^{2mh} - V_{t+1}^{1mo} \right) \right]$$
(21)

$$P_t^{10} = \beta \left[ (1 - \chi) \left( V_{t+1}^{2mr} - V_{t+1}^{1uh} \right) + \chi \left( V_{t+1}^{1ur} - V_{t+1}^{0ur} \right) \right]$$
(22)

$$P_t^{11} = \beta \left[ (1 - \chi) \left( V_{t+1}^{2mr} - V_{t+1}^{1uh} \right) + \chi \left( V_{t+1}^{2mh} - V_{t+1}^{1mo} \right) \right]$$
(23)

and, therefore, the expected prices in value functions (13), (16), (17) and (19) are equal to:

$$\mathbb{E}_t \left( P_t | i = 0 \right) = \frac{N_t^{1ur}}{S_t^h} P_t^{00} + \frac{N_t^{2mh}}{S_t^h} P_t^{01} \tag{24}$$

$$\mathbb{E}_t \left( P_t | i = 1 \right) = \frac{N_t^{1ur}}{S_t^h} P_t^{10} + \frac{N_t^{2mh}}{S_t^h} P_t^{11}$$
(25)

$$\mathbb{E}_t \left( P_t | j = 0 \right) = \frac{N_t^{0uh}}{D_t^h} P_t^{00} + \frac{N_t^{1uh}}{D_t^h} P_t^{10} \tag{26}$$

$$\mathbb{E}_t \left( P_t | j = 1 \right) = \frac{N_t^{0uh}}{D_t^h} P_t^{01} + \frac{N_t^{1uh}}{D_t^h} P_t^{11}$$
(27)

Finally, the average house value, used as tax base for propety taxes, is a weighted average of prices determined in the various transactions:

$$\bar{P}_{t} = \left(\frac{N_{t}^{0uh}}{D_{t}^{h}}p^{d}\frac{N_{t}^{1ur}}{S_{t}^{h}}p^{s}\right)P_{t}^{00} + \left(\frac{N_{t}^{0uh}}{D_{t}^{h}}p^{d}\frac{N_{t}^{2mh}}{S_{t}^{h}}p^{s}\right)P_{t}^{01} + \left(\frac{N_{t}^{1uh}}{D_{t}^{h}}p^{d}\frac{N_{t}^{2mh}}{S_{t}^{h}}P_{t}^{11}p^{s}\right)P_{t}^{11}$$

$$\left(\frac{N_{t}^{1uh}}{D_{t}^{h}}p^{d}\frac{N_{t}^{1ur}}{S_{t}^{h}}p^{s}\right)P_{t}^{10} + \left(\frac{N_{t}^{1uh}}{D_{t}^{h}}p^{d}\frac{N_{t}^{2mh}}{S_{t}^{h}}P_{t}^{11}p^{s}\right)P_{t}^{11}$$

$$(28)$$

The equilibrium of the model is defined below:

**Definition 1 (Equilibrium)** A search equilibrium is a list of value functions,  $(V_t^{0ur}, V_t^{0uh}, V_t^{1mo}, V_t^{1uo}, V_t^{1uo}, V_t^{1uo}, V_t^{1uh}, V_t^{1ur}, V_t^{2mr}, V_t^{2mh})$ , measures of households,  $(N_t^{0ur}, N_t^{0uh}, N_t^{1mo}, N_t^{1uo}, N_t^{1uh}, N_t^{1ur}, N_t^{2mr}, N_t^{2mr})$ , prices,  $(R_t, P_t^{00}, P_t^{01}, P_t^{10}, P_t^{11})$  and probabilities,  $(\delta_t, \sigma_t, p_t^d, p_t^s)$ , such that, given all the parameters,  $V_t^{0ur} = V_t^{0uh}, V_t^{2mr} = V_t^{2mh}$  and equations (1)-(27) are satisfied  $\forall t$ .

### 3 Simulation results

#### 3.1 Calibration

The steady state of the model is a function of 16 parameters. Among them 9 are directly calibrated, while the remaining seven are estimated in order to match a same number of targets of the Italian housing market during the period 2007-2012 at quarterly frequencies. The choice of this period is related to the availability of data on the microstructure of the housing market: the Italian housing market was affected by a severe recession. When looking to the results of our simulations this should be kept in mind. Our benchmark parametrization is summarized in Table 2.

The household income is normalized to 1. We set the discount factor  $\beta = (1+r)^{-0.25}$  such as the real interest rate r is equal to 3.5 percent. The maintenance cost m is calibrated equal to 0.0086, as the average ratio of maintenance expenditure over household disposable income in the period 2007-2012 (based of National Accounts).

Sanchez and Andrews (2011) show that in Italy the percentage of households that changed residence within the two-years period 2005-2006 was equal 9.2 percent (based on EU-Silc 2007 data). According to this evidence we set the quarterly probability for homeowners to become mismatched,  $\alpha$ , equal to 1.15 percent.<sup>14</sup> Using Istat data about population movements across municipalities over the same twoyears period, we assume that only those households that move across different regions are unmatched homeowners that start searching to sell their home and become tenants. Then, we implicitly assume that agents  $\mathcal{H}^{1ur}$  have a greater information problems about the housing market of the new region:

<sup>&</sup>lt;sup>14</sup>Indeed, we are also implicitly assuming that no household moved more than once in the two-year period and that the distribution of movements was uniform across different quarters.

they prefer rent a new home in the new location and put on sale the dwelling of the old region. As in the average of 2005-2006 the annual share of households who moved across different regions can be estimated to be equal to 0.56 percent, while according to Eu-Silc those who changed residence were about 4.6 percent, we set the probability  $1 - \nu$  to 0.56/4.6 = 0.12 (therefore  $\nu = 0.88$ ). The estimated elasticity of the house sales with respect to flow of buyers,  $\eta$ , is equal to 0.48.<sup>15</sup> We computed the number of transactions per households using data on sales provided by OMI-Agenzia delle Entrate whereas the number of households is provided by Istat. The flow of buyers is measured as the percentage of households who declare the intention to purchase a home in the next 12 months in the consumers' survey by Istat.<sup>16</sup>

The taxation setup is set in order to replicate the Italian tax system in 2011. As will be explained later, in Italy the tax base for property taxes is not the market value of dwellings, but the imputed value recorded in the cadastral registry. In this paper we always set the property tax rates in effective terms, as they were computed on market values of dwellings. The property tax rate on the owner-occupied dwellings,  $\tau^1$ , was set to zero, as between 2008 and 2011 owners were exempted from property taxes. Instead, the property tax rate on the second houses,  $\tau^2$ , was equal to 0.19 percent.<sup>17</sup> We allow for a discount in favor of *landlords* related to the taxation on the second house, d = 4.4 percent,<sup>18</sup> and we take into account the income taxation by setting  $\tau^i = 30.5$  percent.<sup>19</sup>

The remaining parameter are set in order to match several empirical targets related to the Italian housing market. Actually, we compute them and the main steady state values through a Newton-Raphson algorithm. Using the average time on the market (TOM) from the Italian Housing Market Survey (equal to 2.3 quarters) we derive that the probability to sell in a quarter is  $p^s = 0.43$ . Our target for housing market tightness is  $\theta = 1.40$ , computed by using the ratio between housing demand  $(D^h)$  and housing supply  $(S^h)$ . The demand is approximated by the flow of buyers used in the computation of  $\eta$ . On the other hand, the supply  $S^h$  is estimated as the ratio of normalized transactions over the probability to sell,  $p^s$ , derived above. We will consider as a target also the shares of households that owns only one house  $(N^{1mo}+N^{1uo}+N^{1uh}=57.3 \text{ percent})$  and the one of tenants  $(N^{0ur}+N^{1ur}+N^{0uh}=20.8 \text{ percent})$  obtained by the SHIW (Survey on Household Income and Wealth conducted by Bank

<sup>&</sup>lt;sup>15</sup>Given the structural nature of  $\eta$  we estimate it over a period as long as possible (2004Q1-2012Q4).

<sup>&</sup>lt;sup>16</sup>We consider as potential buyers those who declare that will buy a home for sure and those who answer they will probably buy.

<sup>&</sup>lt;sup>17</sup>According to Banca d'Italia (2013a), in 2011 the average tax rate was equal to 0.65 percent of the cadastral value (increased by 5 percent). As we estimate that market values were about 3.4 times greater than the tax base (see section 3.3), the effective tax rate as a percentage of market values was equal to 0.19 percent.

<sup>&</sup>lt;sup>18</sup>Tax discount is computed on the basis of the tax rates set by the Italian region capitals in 2011 and in 2012. We found that after the reform this parameter remained unchanged.

<sup>&</sup>lt;sup>19</sup>The estimate for  $\tau^i$  was computed on the basis of data collected by Lungarella (2011).

of Italy). Hereafter, we refer to homeowners as those who own only one house, keeping apart those who own also a second home.<sup>20</sup> We derive from the same datasource the price-to-income (number of quarters of average household income that would be required to purchase the households' dwelling) and the rent-to-income ratios (equal to 26 and 0.23 respectively). The scaling parameter of the matching function (A) is set to get the number of house sales per family which is equal to 0.0054 per quarter.

#### 3.2 Effects of property taxation

In order to highlight the channels by which our model works, we now consider separately an increase of taxation on owner-occupied dwellings and on second homes. We show they have qualitatively opposite effects. Then, keeping these experiments in mind we study the issue of property tax capitalization on house prices. Figure 2 describes the effects on house prices and rent of property taxes for different combination of tax rates  $(\tau^1, \tau^2)$ .

Taxation on owner-occupied dwellings: an increase of the property tax on owner-occupied houses (Policy B) induces a decrease of the continuation utility for homeowners, because the user cost of housing rises. Landlords are initially less affected, because the tax rate on the rented dwelling remains unchanged. As there is more convenience for tenants to mantain their current tenure, housing demand goes down. The property market tightness drops, as the the probability to sell and the number of house sales (Figure 3); at the opposite,  $p^d$  increases. Since houses become more illiquid their prices decrease and, since in equilibrium  $N^{2mr}$  and  $N^{2mh}$  households have the same continuation utility, also rents must decrease, making renters better off. Indeed, in the new steady state the fraction of tenants on total households increases and homeownership correspondingly reduces (Figure 4). This results is at the opposite of Sommer and Sullivan (2014), where homeownership goes up. In their heterogenous agents model an increase of property taxes on owner-occupied dwellings leads to a decrease of house prices while rents are almost unaffected. Therefore, the fraction of low income households that can afford to buy a dwelling rises and the share of homeowners goes up.

**Taxation on second homes:** a change to  $\tau^2$  affects only the owners of two houses (Policy C). In this case, landlords shift part of the greater tax burden on renters through an increase of rental prices. Therefore, as  $\tau^1$  was left unchanged, tenants find more convenient to become homeowners, driving up housing demand in the property market. Consistent with the congestion effect due to the rise of the housing demand, sellers have a greater probability to sell their house whereas buyers have a lower probability to buy a home. Market tightness increase and also the number of transactions goes up

<sup>&</sup>lt;sup>20</sup>This separation is done only to make simpler the calibration exercise, while it should be clear that also those who own a second home are usually included among the homeowners.

Table 2: Calibrated Parameters at quarterly frequency of the Benchmark Economy: (a) Assumption and normalization, (b) Calibrated to match the Italian housing market target, (c) Italian housing market targets.

Description	Parameter	Value	Type
Discount factor	β	0.9915	a
Household income	w	1.0000	a
Maintenance costs	m	0.0086	a
Probability to become mismatched	α	0.0115	a
Probability to start searching for a second home	ν	0.88	a
Tax rate on owner-occupied dwellings	$ au^1$	0.0000	a
Tax rate on second homes	$ au^2$	0.0019	a
Landlords property tax discount rate	d	0.0440	a
Rental income tax rate	$ au^i$	0.3050	a
Elasticity of the matching function	$\eta$	0.4800	b
Scalar parameter of matching function	A	0.3399	b
Entry cost for owners	$\kappa^h$	12.7224	b
Entry cost for renters	$\kappa^r$	0.00005	b
Owners' utility	$u^m$	13.6712	b
Renters' utility	$u^u$	13.2051	b
Buyers' bargaining power	X	0.9038	b
Sales per family	M	0.0054	с
Housing market tightness	$\theta$	1.4000	с
Price-to-income ratio	$\frac{P}{w}$	26.000	с
Rent-to-income ratio	$\frac{R}{w}$	0.2300	с
Share of owners living in or searching for a comfortable house	$N^{1mo} + N^{1uo} + N^{1uh}$	57.300	с
Share of renters	$N^{0ur} + N^{1ur} + N^{0uh}$	20.770	с
Time on the Market	TOM	2.3000	с

Variables	Baseline	Policy A	Policy B	Policy C
θ	1.40	1.40	1.36	1.44
$p^d$	0.31	0.31	0.32	0.31
$p^{s}$	0.44	0.44	0.43	0.44
Homeowners %	57.3	57.3	56.5	58.2
Renters %	20.7	20.7	21.1	20.3
Owners of two houses %	22.0	22.0	22.4	21.5
$\Delta\% R$	-	1.2	-2.4	3.7
$\Delta\%P$	-	-1.8	-2.1	0.4
$\Delta\%$ House sales	-	0.1	-1.4	1.5
Rent-to-price ratio %	3.6	3.6	3.5	3.7

Table 3: Results of policy experiments.

Policy A: additional 0.1% property taxes on all dwellings. Policy B: additional 0.1% property taxes on owner-occupied dwellings. Policy C: additional 0.1% property taxes on second homes.

(Figure 5). This induces an increase in house prices, but much lower than the one in rents, because landlords have to restore the profitability (net of property taxes) of their second home. Indeed, the fraction of renters goes down and the share of homeowners goes up.

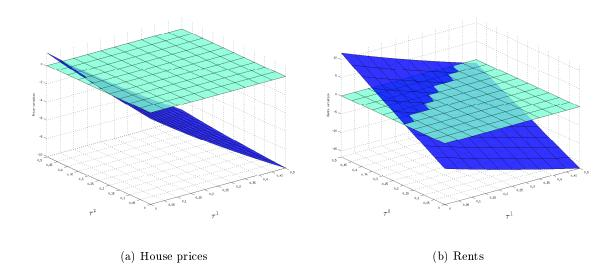
This mechanism is a novelty in the literature because we explicitly model the rental market. In order to be more clear on this regard, we present in Fig. A.1 the results of these policy experiments in the basic model of housing search proposed by Wheaton (1990). In his model there is no rental market and each household owns its home. This implies that taxation on owner-occupied dwellings amounts to a change in the numeraire, lefting unchanged the relative price of housing. An increase of  $\tau^2$ , instead, drives house prices down, because there is no way to shift the tax burden and the increase in taxation is borne by households who own two dwellings; as their continuation utility decreases, households that are going to buy a second dwelling discount the lower future utility and house prices goes down.

House price capitalization: according to a standard asset pricing equation as in Poterba (1984) and abstracting from all the components of the user cost other than property taxes, housing values can be written as follows

$$P_t = \sum_{t=1}^T \frac{1}{(1+r)^{t-1}} \left( S_t - \pi \mathcal{T}_t \right)$$

where  $S_t$  is the rental stream of housing services and  $\mathcal{T}_t$  are property tax payments. If there is only partial capitalization we should observe  $\pi < 1$ . The debate in the literature have been focusing on the





value taken by  $\pi$ .

Assuming infinite house life and holding fixed household characteristics, the effect on prices can be rewritten as a function of effective tax rate  $\tau$ :

$$\Delta \log(P_t) = -\frac{\pi \Delta \tau}{r} \tag{29}$$

Using this simple formula and assuming  $\pi = 1$  we provide a benchmark for house price variation against which we will compare the results coming from our model. According to (29) and assuming a real interest equal to 3.5 percent, if there is full capitalization an increase of the effective tax rate by 0.1 percent would lead to a price reduction of 2.9 percent.

Then, we use the model presented in the previous section to evaluate the extent of tax capitalization in Italy. Since we allow for different effective tax rates among owner-occupied dwellings ( $\tau^1$ ) and other houses ( $\tau^2$ ), we increase both rates permanently by 0.1 percent. As can be seen in the second column of Table 3 (Policy A), increasing the effective tax rate by 0.1 percent leads to a reduction of house price by 1.8 percent. Therefore, our model support the view that property taxes are only partially capitalized in house prices. In particular, we find that  $\pi$  is equal to 0.6, in line with the estimates of Palmon and Smith (1998). In addition to the effects on house prices, we also consider the impacts on other important variables. First of all, the effect on market rents is positive (1.2 percent). This is in line with the results of Tsoodle and Turner (2008), according to which in US an increase in the property tax rate has a significant positive effect on residential rents. More interestingly, in our experiment the shares of homeowners and renters remain unchanged, challenging the common view that an increase of property taxes should discourage homeownership.<sup>21</sup>

<sup>&</sup>lt;sup>21</sup>Our setup results obviously depend on the implemented calibration. Hence, e.g., if we modify our parameterization

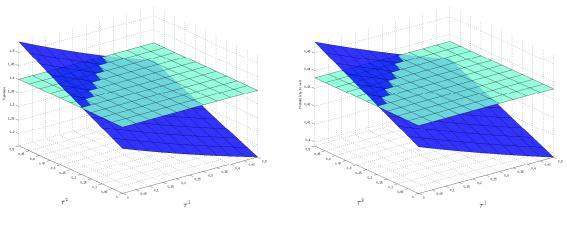


Figure 3: Effects of housing property taxes on housing market tightness and probability to sell

(a) Housing market tightness

(b) Probability to sell a house

#### 3.3 Effects of 2011 housing taxation reform in Italy

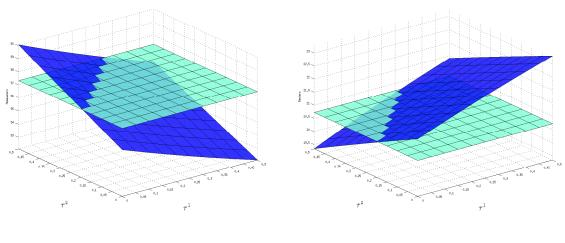
In this section we will quantify the effects of the Italian housing tax reforms achieved in 2010-2011. Firstly, we will consider the effects of the property tax reform taken alone; secondly, those coming from the change of rental income taxation for landlords. Finally, we will show the results coming from the simultaneous introduction of both reforms.

Property taxes in Italy are not computed on housing market values. The tax base is derived by the values recorded in the cadastral registry, that are not consistent with market prices because they are not periodically updated. Moreover, the tax regime is characterized by a preferential treatment for owner-occupied dwellings that consists especially in lower tax rates for homeowners: between 2008 and 2011 owner-occupied dwellings were even exempted.

At the end of 2011 a broad reform of real estate property taxation took place. There are two main features of the reform that we will consider in our analysis.<sup>22</sup> Firstly, the tax base is still represented by the cadastral values, but for fiscal purposes they are augmented by 60 percent. This increase of the tax base by sixty percent was aimed to reduce the huge gap between market values and those recorded in the land registry record. Nevertheless, according to Agenzia delle Entrate (2012), the tax base remains in average about 2.3 times lower than the market value. Secondly, all property tax rates were substantially increased. Property taxes were imposed also on owner-occupied dwellings, that were to match a share of renters equal to 33.3 per cent (similar to the U.K. rental market) the partial tax capitalization is confirmed but it is slightly more complete ( $\pi = 0.65$ ).

 $<sup>^{22}</sup>$ A comprehensive description of the recent housing taxations reforms goes beyond the scope of this paper and can be found in Messina and Savegnago (2014).

#### Figure 4: Effects of housing property taxes on homeowners and renters' shares



(a) Share of homeowners

(b) Share of renters

exempted since 2008. For those class of dwellings an average effective tax rate of 0.098 percent of house market values was set. The average tax rate on second homes was increased from 0.19 to 0.42 percent of market values.<sup>23</sup>

In order to be coherent with the Italian housing taxation system when we set different tax rates we will maintain the same tax base i.e, the steady state average house price used to compute the new amount of taxes. As can be expected from the previous section, the whole effect of the 2011 reform is the net result of the compensation among the opposite effects implied by an increase in  $\tau^1$ ans  $\tau^2$ . According to our model in the long-run equilibrium house prices should decrease by only 1.3 percent (see policy D in Table 4), because the negative effect of an increase of user cost for homeowners dominates the indirect effect coming from the increase of  $\tau^2$ . Equilibrium rental prices should instead increase by 6.0 percent, because landlords shift part of the increased tax burden to renters in order to offset the initial negative effect on renting profitability. This is more clear looking to the rent-to-price ratio, that in the new steady state increases to 3.8 percent. Moreover, as homeownership becomes relative more convenient than rental, housing demand rises and so also market tightness. As a result the fraction of homeowners increase by more than one percentage point, to 58.5 percent. In equilibrium also house sales increase (by 2 percent).<sup>24</sup>

<sup>&</sup>lt;sup>23</sup>As with the reform the tax base was increased by sixty percent, in order to compare the effective tax rates after the reform with those prevailing before, we compute all of them in terms of percentage of market values. Moreover, considering the effective tax rates we include the lump sum deduction for owner-occupied dwellings, but we abstract from its distributional effects (see Messina and Savegnago, 2014). The average tax rates were computed in Banca d'Italia (2013b).

<sup>&</sup>lt;sup>24</sup>Despite our model encompasses many realistic features of the housing markets, there are of course some simplifications made in order to keep the model tractable. In section 3.4 we will discuss the bias deriving from the assumption of perfect

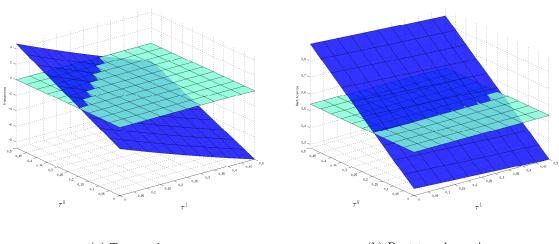
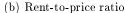


Figure 5: Effects of housing property taxes on transactions and rent-to-price ratio

(a) Transactions



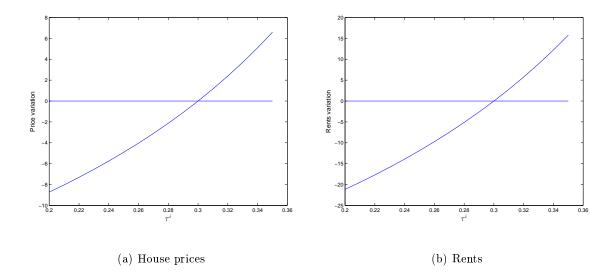
Indeed, a key message of our experiment is that the overall effect of the property taxation reform on the housing market is quite limited in the long run. However, we believe it is really challenging to test this result using standard econometric analysis, because of the almost contemporaneous change of rental income taxation for landlords as well as the inertia of house prices. Before 2011 rents on leased houses were subject to progressive rental income taxation, as they were added to other incomes determining the total income of landlords. According to the new taxation regime introduced in 2011 (named "cedolare secca"), landlords had the opportunity to choose between the previous progressive framework and the new proportional tax rate. In 2012, this rate was set to 21 percent for market contracts and the tax base was the nominal value of the rental contract.<sup>25</sup> This guarantees a lower tax burden for almost all the landlords.

We simulate the rental income taxation reform as a permanent reduction of  $\tau^i$  from the baseline value of 30.5 percent to 21 percent (Policy E). Furthermore, it should be considered we are assuming that the reduction of the rental tax rate is related to all contracts while in the reality the new tax regime is an alternative with respect to the old one. According to Chiri et al. (2013), before the reform the effective marginal tax rate was equal to 28.05 percent for landlords with a total income in the range 15-28 thousands euro, while it was equal to 38.25 percent over 28 thousands euro. Indeed, this

capital markets and the absence of a construction sector. We will consider also the case in which second homes are not rented or put for sale. The latter is particularly relevant for Italy, where about 16 percent of the housing stock is kept as vacant or for holidays (Chiri et al., 2013).

<sup>&</sup>lt;sup>25</sup>In this work we concentrate on market rental contracts (those where rents are freely determined by landlords and renters). According to Chiri et al. (2013), in Italy about 20 percent of rental contracts are not individually negotiated ("canone concordato"): rents are predetermined and generally lower than those prevailing on the market.

#### Figure 6: Effects of rental income taxes on house prices and rents



supports our assumption.

As for property taxes on second homes the transmission channel is the shifting of tax burden from landlords to tenants. Since for the initial level of R a fall of rental income taxes increase the net return of landlords, perfect competition and free-entry on the rental market push rents down, making homeownership relatively less convenient. Housing demand decreases, prices go down and the fraction of renters increases. We find that the 9.5 percentage points decrease of rental income taxation leads to a reduction of house prices by 8.3 percent in the steady state equilibrium. The decline is stronger for rental prices (-19.9 percent), while the share of tenants increases by slightly less than 2 percentage points.<sup>26</sup> The reduction of prices and rents are explained by the fact that the effective return of rental investment for landlords keeps in account also rental income taxation; consequently adjustments of the rent-to-price ratio are needed to restore the net return of landlords. The results shown in Table 3 must be considered as a lower bound, because of our modeling assumptions: in particular, we do not control for tax evasion.<sup>27</sup>

According to the model, as a result of the joint consideration of the tax property on all owners and

<sup>&</sup>lt;sup>26</sup>See also the Appendix B.1.

<sup>&</sup>lt;sup>27</sup>With respect to the new regime we should keep in mind two issues: (i) companies have no possibility to choose it; (ii) the effects can be less important as the rental market is seriously affected by tax evasion. The latter is particular relevant, as one of the main goal for the reform was to reduce tax evasion and to induce landlords to pay taxes. Our model is not able to provide control for this issue, as there is no endogeonus choice for landlords to pay taxes or not. However, we believe that this will reduce drastically the negative variation on rents, because for landlords that before did not pay any taxes the new regime would imply an increase of taxation (if they decide to leave the underground economy). Indeed, we simulated an increase of rental income taxation for all landlords from 0 to 21 percent and we got as a result that house prices would increase by about 10 percent and rents by 24 percent.

the reduction of  $\tau^i$  (Policy F) house prices and rents go down by 10.3 and 15.3 percent respectively. The fraction of tenants increases to 21.8 percent, while house sales drops by 3.6 percent.

Variables	Baseline	Policy D	Policy E	Policy F
θ	1.40	1.46	1.25	1.30
$p^d$	0.31	0.30	0.33	0.32
$p^s$	0.44	0.44	0.41	0.42
Homeowners $\%$	57.3	58.5	54.2	55.2
Renters $\%$	20.7	20.1	22.3	21.8
Owners of two houses $\%$	22.0	21.4	23.5	23.0
$\Delta\% R$	-	6.0	-19.9	-15.3
$\Delta\%P$	-	-1.3	-8.3	-10.3
$\Delta\%$ House sales	-	2.0	-5.3	-3.6
Rent-to-price ratio $\%$	3.6	3.8	3.1	3.3

Table 4: Results of policy experiments.

Policy D: 0.098% (from zero) property tax rate on owner-occupied dwellings, 0.42% (from 0.19%) on second homes. Policy E: 21% (from 30.5%) rental income tax rate. Policy F: policy D plus policy E.

#### 3.4 Discussion

Despite our model encompasses many realistic features of the housing markets, there are of course some simplifications made in order to keep the model tractable. In this section we will discuss some caveat that we consider particularly relevant.

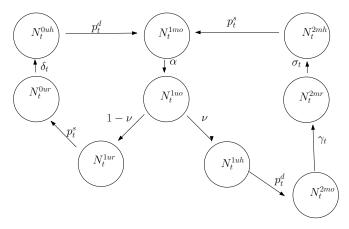
The role of credit markets: as standard in the housing search literature we assume perfect capital markets. However, there is an important strand of theoretical literature that explicitly stress the importance of credit frictions in the mortgage market. The key friction in this literature is observable when households buy a dwelling and they need to have a sufficient wealth to be used as downpayment. Indeed, credit frictions prevent households from borrowing the full value of the house (loan-to-value lower than 100 percent). In a heterogeneous agents framework á la Aiyagari, only a fraction of the households can afford housing property, in particular those who have been able to accumulate enough wealth in the past. Considering this additional channel in our framework is hardly feasible because of the computation difficulties involved. However, there is a recent paper that made a similar analysis for the U.S. housing market. Sommer and Sullivan (2014) consider the effects of a disposal of the property tax deductions on owner-occupied dwellings, taking into account explicitly the individuals

tenure choice. An increase in the tax property to homeowners leads to a decline in house prices because the user cost rises, but reduced house prices allow low wealth households to become homeowners because the downpayment falls. This counterbalances the initial decline. In equilibrium rents remain roughly constant even as house prices decline, so this relative price shift encourages a shift from renting to owning.

The role construction sector: The second issue is related to the housing stock, that we assume fixed. In the long run it is plausible that it will eventually adjust in response to house prices changes. A higher level of house prices would lead to an increase of the housing stock, because of the increased return of housing investment for construction firms. The opposite eventually is not true when house prices lower, because as Glaeser and Gyourko (2005) show, positive and negative demand shocks have asymmetric effects. Houses are durable goods that do not disappear quickly when demand falls. Ignoring housing supply does not affect qualitatively our results related to property taxation, due to the low sensitivity of the housing supply with respect to a reduction of home prices.

The role of vacant houses: The third caveat is that in our model all second houses are either rented or put for sale; none of them are kept vacant or for holidays by their owners. It could be argued that after an increase of property taxes on second houses the owners can decide to rent the house or put it for sale, therefore increasing supply and adding downward pressure on prices and rents. This issue is

Figure 7: Transitions among states



particularly important in Italy, where about 16 percent of the housing stock is kept as vacant or for holidays (Chiri et al., 2013). The absence of houses kept as vacant is not an assumption but a result of the model, because owners derive no utility from a vacant second house. What we will do here, instead, is to assume that a vacant house gives the owners a flow utility  $\tilde{u}$ .<sup>28</sup> For the sake of tractability and

<sup>&</sup>lt;sup>28</sup>You can think at this utility in different ways: it can be the utility from having a house for the holidays or a place were to host friends or relatives, but it could also represent the opportunity cost to argue with your parents because the house was their gift.

to have some heterogeneity among households, we assume that  $\tilde{u}$  is equal for everyone, but at each period t households have to pay an idiosyncratic disutility cost c to keep the house vacant. This cost is independently and randomly distributed among households according to a cumulative distribution F(c) on the continuous support  $[0, \bar{c}]$ .<sup>29</sup> Households discover at time t the cost c they should pay at t+1 to keep the house vacant, apart from the first period in which they start owning the house. We will assume that  $\mathcal{H}^{1uh}$  agents that successfully buy a second house in the first period keep them vacant; we will call this type of households  $\mathcal{H}^{2mo}$ . Once these households discover their disutility cost c, they decide to keep the household as vacant or to rent it (Figure 7).<sup>30</sup>

Since we have the new state  $\mathcal{H}^{2mo}$  a new transition equation has to be introduced and (7) must be accordingly modified:

$$N_{t+1}^{2mo} - N_t^{2mo} = p_t^d N_t^{1uh} - \gamma_t N_t^{2mo}$$
(30)

$$N_{t+1}^{2mr} - N_t^{2mr} = \gamma_t N_t^{2mo} - \sigma_t N_t^{2mr}$$
(31)

where  $\gamma_t$  is the endogenous fraction of households that become *landlords* in the next period.<sup>31</sup> Free entry in the rental market implies that there exists some threshold level  $c^* = V^{2mo} - V^{2mr}$  such that families with  $c \leq c^*$  will keep the house vacant, while the others will rent it. The continuation utility of  $\mathcal{H}^{2mo}$  households in steady state is

$$V^{2mo} = u^m + \tilde{u} + w - \tau^1 \bar{P} - \tau^2 \bar{P} - 2m + \beta \left\{ (1 - \gamma) \left[ V^{2mo} - \int_0^{c^*} \frac{c}{F(c^*)} \, dF(c) \right] + \gamma V^{2mr} \right\}$$
(32)

where the fraction  $\mathcal{H}^{2mo}$  entering the rental market is given by

$$\gamma = 1 - F(c^*) \tag{33}$$

Household with a disutility cost greater than  $c^*$  will be better off entering the rental market. Using (32), (18) and the free entry condition  $c^* = V^{2mo} - V^{2mr}$  we derive the threshold at the steady state as the solution to:

$$(1 - \beta\gamma)c^* + \beta \int_0^{c^*} c \, dF(c) = \tilde{u}^h - R(1 - \tau^i) - \tau^2 d\bar{P}$$
(34)

<sup>&</sup>lt;sup>29</sup>An equivalent way to formalize households heterogeneity is to assume that each of them has an i.i.d. idiosyncratic utility  $\tilde{u}^i$ , that is extracted in each period from some random distribution. However, this formalization is less tractable from a computational point of view.

<sup>&</sup>lt;sup>30</sup>This assumption is innocuous, since we know that in equilibrium the continuation utility of a *landlord* is the same of a seller. Moreover, if we would let type  $\mathcal{H}^{1ur}$  households to keep vacant they have left, the results would almost similar.

<sup>&</sup>lt;sup>31</sup>An additional difference with the baseline model is about the relation among the total stock of housing and the housing supply. While in the baseline model can be shown that in the steady state  $S^h = H - 1$ , now the relation becomes  $S^h + N^{2mo} = H - 1$ .

For a given R, there exists only one value of  $c^*$  for which (34) holds.<sup>32</sup> Since both  $\mathcal{H}^{2mo}$  and *landlords* are subject to the same maintenance costs and taxes, the threshold disutility cost for keeping a house vacant is a function of the utility  $\tilde{u}$ , the opportunity cost of renting  $R(1 - \tau^i)$  and the tax discount  $\tau^2 d\bar{P}$ . It is clear from (33) and (34) that the direct effect of an increase of property taxes on second houses is related to the presence of tax discounts on rented houses. When d = 0 the fraction of  $\mathcal{H}^{2mo}$  households that want to become *landlords* increase only if R increases (because  $c^*$  decreases).<sup>33</sup>

As a consequence, the introduction of  $\mathcal{H}^{2mo}$  households should at most lessen the magnitude of our previous simulations, but should not change the qualitative effects. Then, we perform two exercises in order to give some insights on the quantitative effects compared with those of the previous section.<sup>34</sup> We modified the baseline model assuming that before the policy intervention the fraction of  $\mathcal{H}^{2mo}$ households on total population was about 2 and 5 percent and we calibrated again the model, following the procedure described in 3.1.<sup>35</sup> As expected, we find that the net effect of the property tax increase is similar to the main experiments in both our exercises.<sup>36</sup> Figures B.2 and B.3 provides a broad picture of what happens and how results depends on the initial level of  $N^{2mo}$ .

# 4 Conclusions

We propose a framework for evaluating the long-run effects of housing taxation on house prices, rents and household tenure choice. Our main contribution is the introduction of an active rental market in a standard search model of the housing market. In this way we can deepen the analysis of housing

<sup>32</sup>For a given R the right hand side of (34) is a constant. The left hand side is instead an increasing function of  $c^*$ :

$$\frac{dLHS}{dc^{*}} = 1 - \beta\gamma\left(c^{*}\right) > 0$$

For  $c^* = 0$  the LHS is null, while for  $c^* = \bar{c}$  it is equal to  $\bar{c} - \mathbb{E}(c)$ . Therefore, if  $\tilde{u}^h - R(1 - \tau^i) - \tau^2 d\bar{P}$  is in the interval between 0 and  $\bar{c} - \mathbb{E}(c)$  there exists a single solution for (34).

<sup>33</sup>Indeed, looking to the tax rates set by the italian capital regions we found that following the property taxation reform of 2011 tax discounts on rented houses remained almost unchanged. For this reason we believe that this channel did not work in that case.

<sup>34</sup>A sound calibration proves to be difficult. A first issue is related to the restriction that each household can at most own two dwellings, that hampers the ability to match the empirical distribution of the stock of dwellings across households. A second issue is that no information can be retrieved on the shape of the distribution F(c).

<sup>35</sup>For simplicity we assume that the disutility cost is distributed according to a uniform distribution. In this case we have two new parameters,  $\tilde{u}$  and  $\bar{c}$ , that we pin down using as target the assumed value for  $N^{2mo}$  and the share of renters in the population. When  $N^{2mo} = 0.02$  we have  $\tilde{u} = 0.72$  and  $\bar{c} = 1.43$ , while for  $N^{2mo} = 0.05$  we get  $\tilde{u} = 0.76$  and  $\bar{c} = 1.37$ .

<sup>36</sup>However, it is interesting to note that the effects on the share of homeowners are generally stronger when we take into account vacant homes. If property taxation makes homeownership more attractive than renting, in equilibrium the stock of vacant homes goes down and it is absorbed by demand for homeownership. property taxation, in which the household tenure choice has a crucial role. In particular, the joint consideration of both housing and rental markets highlights a new channel: landlords shift part of the tax burden on renters, affecting the economy's evolution of prices and quantities.

A permanent increase of tax rates on owner-occupied dwellings causes a decrease of the share of homeowners and of the housing and rental prices, as expected. The opposite effects derive from an increase of tax rates on second homes; landlords shift part of the tax burden on tenants. As the latter have to pay a higher rent, it is more convenient to become homeowner. Consequently, demand for owner-occupied housing rises, putting an upward pressure on prices. In the long run the system adjusts to the permanent tax variation and in the new steady state the fraction of homeowners increases, as well as house prices and rents.

We can provide answers to old questions, such as the extent of property taxes capitalization on house prices. We find that the pass through of tax rates on house prices is only partial, but the magnitude is substantial (sixty percent), confirming the results found in previous contributions.

We also evaluate housing taxation reforms occurred in Italy. In 2012 property taxation increased substantially for both owner-occupied dwellings and second homes; according to our model, as a net result house prices should decrease in real terms by 1.3 percent, while rents should increase by 6.0 percent. Based on our model' simulation, the share of homeowners rises (by 1.2 percentage points). Moreover, in 2011 a reform of rental income taxation for landlords reduced their average tax burden. In our theoretical framework, through the simultaneous consideration of rental and property reforms we find that in the long run also rents go down (by 15.3 percent in real terms). Of course, given that we solve for the steady-state of the model, it is not possible to run plausible policy implications, as we are silent about the short-run dynamics of the system associated to policy changes.

Another insight of the model is that the same policy target (i.e. promoting homeownership) can be achieved through different instruments or combinations of them. Indeed, while it is obvious that a reduction of taxation on owner-occupied dwellings has the direct effect to promote homeownership, it is not equally obvious that the same result is reachable by increasing taxes on second homes. Moreover, the same qualitative effects of property taxation on second homes can be reached by varying the rental income tax rate for landlords.

Of course, such modelling comes with potential caveats and semplifications in order to keep the model more tractable. Nevertheless, we believe that including some of them does not qualitatively change our results. Firstly, we abstract from credit frictions (downpayment). However, Sommer and Sullivan (2014) did an analysis similar to ours for the U.S. housing market and they found that an increase in the tax property to homeowners leads to a decline in house prices because the user cost rises,

but reduced house prices allow low wealth households to become homeowners because the downpayment falls. This counterbalances the initial decline. In equilibrium rents remain roughly constant even as house prices decline, so this relative price shift encourages a shift from renting to owning, as in our model.

The second issue is related to the housing stock, that we assume fixed. In the long run it is plausible that it will eventually adjust in response to house prices changes and the quantitative effect depends on the elasticity of housing supply with respect to the home prices. However, according to Nobili and Zollino (2016) and Loberto and Zollino (2016) this elasticity in Italy is relatively low. Moreover, it is plausible that a lower level of house prices has no effect on the housing stock, because as argued by Glaeser and Gyourko (2005) houses are durable goods that do not disappear quickly when demand falls. Therefore, we believe that ignoring housing supply does not affect qualitatively our results related to property taxation.

The third caveat is that in our model all second houses are either rented or put for sale; none of them are kept vacant or for holidays by their owners. It could be argued that after an increase of property taxes on secondary dwellings the owners can decide to rent the house or put it for sale, therefore increasing supply and adding downward pressure on prices and rents. In section 3.4 we allow vacant dwellings to provide a fixed flow utility, but we show that this extension does not qualitatively change our results.<sup>37</sup>

Our analysis can be extended in two directions. As so far we have considered only the effects on the steady state equilibrium of the housing market, a natural evolution is to analyze the full evolution path toward the new equilibrium. This extension is tricky, as the evaluation of the short run dynamics cannot avoid the modeling of staggered rental contracts and the consideration that different effects can emerge depending on the macroeconomic conditions (boom/recession). A second extension will be to analyze the effects of variations on stamp and duties taxes, as search models are the natural environment of this policy.

<sup>&</sup>lt;sup>37</sup>The intuition goes as follows. The marginal households is indifferent beetwen renting out its secondary dwelling or keeping it as vacant. As an increase of property taxation on secondary houses affects all dwellings, the previous marginal household decides to rent out only if rental prices increases. Then, the qualitative effect is the same.

# References

Agenzia delle Entrate. Gli immobili in Italia. 2012.

- C. Bai, Q. Li, and M. Ouyang. Property taxes and home prices: A tale of two cities. Journal of Econometrics, 180(1):1 - 15, 2014.
- Banca d'Italia. Relazione annuale. 2013a.
- Banca d'Italia. Audizione nell'ambito dell'Indagine conoscitiva sulla tassazione degli immobili. June 2013b.
- S. Chiri, F. Borselli, A. Buoncompagni, and S. Manestra. Tassazione delle abitazioni e mercato degli affitti. In B. d'Italia, editor, *Le tendenze del mercato immobiliare: l'Italia e il confronto internazionale.* Banca d'Italia, Rome, 2013.
- A. Diaz and B. Jerez. House prices, sales, and time on the market: a search-theoretic framework. International Economic Review, 54(3):837–872, 2013.
- M. Gervais. Housing taxation and capital accumulation. *Journal of Monetary Economics*, 49(7): 1461–1489, October 2002.
- E. L. Glaeser and J. Gyourko. Urban Decline and Durable Housing. Journal of Political Economy, 113 (2):345–375, April 2005.
- L. Han and W. C. Strange. Chapter 13 the microstructure of housing markets: Search, bargaining, and brokerage. In J. V. H. Gilles Duranton and W. C. Strange, editors, Handbook of Regional and Urban Economics, volume 5 of Handbook of Regional and Urban Economics, pages 813 – 886. Elsevier, 2015.
- A. Head, H. Lloyd-Ellis, and H. Sun. Search, Liquidity, and the Dynamics of House Prices and Construction. American Economic Review, 104(4):1172-1210, April 2014.
- J. Krainer. A Theory of Liquidity in Residential Real Estate Markets. Journal of Urban Economics, 49(1):32–53, January 2001.
- M. Loberto and F. Zollino. Housing and credit markets in Italy in times of crisis. Temi di discussione (Economic working papers) 1087, Bank of Italy, Economic Research and International Relations Area, Oct. 2016.

- P. Lundborg and P. Skedinger. Transaction Taxes in a Search Model of the Housing Market. Journal of Urban Economics, 45(2):385–399, March 1999.
- R. Lungarella. Una valutazione degli effetti della cedolare secca sul mercato dell'edilizia residenziale in affitto. mimeo, 2011.
- G. Messina and M. Savegnago. Beyond the acronyms: local property taxation in Italy. Questioni di Economia e Finanza (Occasional Papers) 250, Bank of Italy, Economic Research and International Relations Area, Nov. 2014.
- E. R. Moen, P. T. Nenov, and F. Sniekers. Buying First or Selling First in Housing Markets. mimeo, 2015.
- L. R. Ngai and K. D. Sheedy. Moving House. CEPR Discussion Papers 10346, C.E.P.R. Discussion Papers, Jan. 2015.
- L. R. Ngai and S. Tenreyro. Hot and Cold Seasons in the Housing Market. American Economic Review, 104(12):3991-4026, December 2014.
- A. Nobili and F. Zollino. A structural model for the housing and credit market in Italy. Journal of Housing Economics, forthcoming, 2016.
- W. E. Oates. The effects of property taxes and local public spending on property values: An empirical study of tax capitalization and the tiebout hypothesis. *The Journal of Political Economy*, pages 957–971, 1969.
- O. Palmon and B. A. Smith. New evidence on property tax capitalization. Journal of Political Economy, 106(5):1099-1111, 1998.
- J. M. Poterba. Tax subsidies to owner-occupied housing: An asset-market approach. The Quarterly Journal of Economics, 99(4):729-752, 1984.
- A. C. Sanchez and D. Andrews. Residential mobility and public policy in oecd countries. OECD Journal: Economic Studies, 7(1):1-22, 2011.
- K. Sommer and P. Sullivan. Implications of us tax policy for house prices, rents, and homeownership. mimeo, 2014.
- K. Sommer, P. Sullivan, and R. Verbrugge. The equilibrium effect of fundamentals on house prices and rents. *Journal of Monetary Economics*, 60(7):854 870, 2013.

- L. J. Tsoodle and T. M. Turner. Property Taxes and Residential Rents. *Real Estate Economics*, 36(1): 63–80, 03 2008.
- W. C. Wheaton. Vacancy, Search, and Prices in a Housing Market Matching Model. Journal of Political Economy, 98(6):1270–92, December 1990.

# A Appendix A

# A.1 Steady state equations

Transition equations:

$$\begin{split} p^{s}N^{1ur} &= \delta N^{0ur} \\ p^{d}N^{0uh} &= \delta N^{0ur} \\ p^{d}N^{0uh} &= p^{s}N^{2mh} - \alpha N^{1mo} \\ \alpha N^{1mo} &= \nu N^{1uo} - (1-\nu)N^{1uo} \\ p^{s}N^{1ur} &= (1-\nu)N^{1uo} \\ \nu N^{1uo} &= p^{d}N^{1uh} \\ p^{d}N^{1uh} &= \sigma N^{2mr} \\ \sigma N^{2mr} &= p^{s}N^{2mh} \end{split}$$

Value functions:

$$\begin{split} V^{0ur} &= \frac{u^u + w - R}{1 - \beta} \\ V^{0uh} &= \frac{u^u + w - R - \kappa + \beta p^d \left[ V^{1mo} - \mathbb{E} \left( P | i = 0 \right) \right]}{1 - \beta \left( 1 - p^d \right)} \\ V^{1mo} &= \frac{u^m + w - \tau^1 - m + \beta \alpha V^{1uo}}{1 - \beta (1 - \alpha)} \\ V^{1uo} &= u^u + w - \tau^1 - m - \tilde{k} + \beta \left[ (1 - \nu) V^{1ur} + \nu V^{1uh} \right] \\ V^{1ur} &= \frac{u^u + w - \tau^1 - m - \tilde{k} + \beta \left[ (1 - \nu) V^{1ur} + \mathbb{E} \left( P | j = 0 \right) \right]}{1 - \beta \left( 1 - p^s \right)} \\ V^{1uh} &= \frac{u^u + w - \tau^1 + \beta p^d \left[ V^{2mr} - \mathbb{E} \left( P | i = 1 \right) \right]}{1 - \beta \left( 1 - p^d \right)} \\ V^{2mr} &= \frac{u^m + w + R(1 - \tau^i) - \tau^1 - \tau^2(1 - d) - 2m}{1 - \beta} \\ V^{2mh} &= \frac{u^m + w - \tau^1 - \tau^2 - 2m + \beta p^s \left[ V^{1mo} + \mathbb{E} \left( P | j = 1 \right) \right]}{1 - \beta \left( 1 - p^s \right)} \end{split}$$

Prices:

$$\begin{split} P^{00} &= \beta \left[ (1-\chi) \left( V^{1mo} - V^{0uh} \right) + \chi \left( V^{1ur} - V^{0ur} \right) \right] \\ P^{01} &= \beta \left[ (1-\chi) \left( V^{1mo} - V^{0uh} \right) + \chi \left( V^{2mh} - V^{1mo} \right) \right] \\ P^{10} &= \beta \left[ (1-\chi) \left( V^{2mr} - V^{1uh} \right) + \chi \left( V^{1ur} - V^{0ur} \right) \right] \\ P^{11} &= \beta \left[ (1-\chi) \left( V^{2mr} - V^{1uh} \right) + \chi \left( V^{2mh} - V^{1mo} \right) \right] \\ & \mathbb{E} \left( P | i = 0 \right) = \frac{N^{1ur}}{S^h} P^{00} + \frac{N^{2mh}}{S^h} P^{01} \\ & \mathbb{E} \left( P | i = 1 \right) = \frac{N^{1ur}}{S^h} P^{10} + \frac{N^{2mh}}{S^h} P^{11} \\ & \mathbb{E} \left( P | j = 0 \right) = \frac{N^{0uh}}{D^h} P^{00} + \frac{N^{1uh}}{D^h} P^{10} \\ & \mathbb{E} \left( P | j = 1 \right) = \frac{N^{0uh}}{D^h} P^{01} + \frac{N^{1uh}}{D^h} P^{11} \end{split}$$

#### A.2 Wheaton's model

In Wheaton (1990) there is no rental market. All households are homeowners and they can be in one of three occupancy states. There is a measure  $N^{1mo}$  of households living in a house they like;  $N^{2mh}$ are the matched households that own also a second dwelling;  $N^{1uh}$  are mismatched households (living in a house they do not like).  $N^{1mo}$  households become mismatched with probability  $\alpha$ . There is a decentralized housing market where  $N^{1uh}$  households find a counterparty  $N^{2mh}$  and house prices are determined by Nash bargaining with equal bargaining power among buyers and sellers;  $N^{1uh}$  households that successfully trade become  $N^{2mh}$ , while the  $N^{2mh}$  households become  $N^{1mo}$ . The total number of households is 1 and the stock of houses is fixed and equal to H. The number of vacancies is V = H - 1.

The Wheaton's model is defined on continuous time and the transitions among states are described by the following differential equations:

$$N^{\dot{1}uh} = -N^{1uh}(2\alpha + m) + \alpha \left(1 - N^{2mh}\right)$$
(A.1)

$$N^{\underline{i}mh} = mN^{1uh} \left(1 - \frac{N^{2mh}}{V}\right) \tag{A.2}$$

$$N^{\dot{i}mo} = -N^{\dot{i}uh} - N^{\dot{2}mh} \tag{A.3}$$

where m is the arrival rate for  $N^{1uh}$  households of a counterparty in the housing market. Wheaton (1990) assumes that m is a function of costly search effort and the fraction of vacant units:

$$m\left(E,\frac{V}{H}\right);$$
  $m\left(0,\frac{V}{H}\right) = 0, \quad \frac{\partial m}{\partial E} > 0, \quad \frac{\partial^2 m}{\partial E^2} < 0, \quad \frac{\partial m}{\partial V/H} \ge 0$  (A.4)

and the cost of effort is defined as

$$c(E); \quad c(0) = 0, \quad \frac{\partial c}{\partial E} > 0, \quad \frac{\partial^2 c}{\partial E^2} > 0$$
 (A.5)

The present discounted value of being in each of the three occupancy states, modified in order to consider property taxes, is defined by the following equations:

$$rV^{1mo} = u^m - \tau^1 - \alpha(V^{1mo} - V^{1uh})$$
(A.6)

$$rV^{2mh} = u^m - \tau^1 - \tau^2 + q(V^{1mo} - V^{2mh} + P)$$
(A.7)

$$rV^{1uh} = u^u - \tau^1 - c(E) + \alpha(V^{1mo} - V^{1uh}) + m(E)(V^{2mh} - V^{1uh} - P)$$
(A.8)

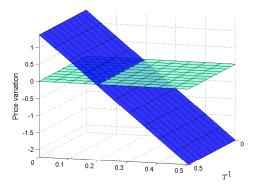
where r is the discount rate and  $q = m(E)\frac{N^{1uh}}{V}$  is the arrival rate of a counterparty in the housing market for  $N^{2mh}$  households. Housing prices are determined by Nash barganining:

$$P = \frac{V^{2mh} - V^{1uh} + V^{2mh} - V^{1mo}}{2} \tag{A.9}$$

Since households select the level of search effort E so as to maximize the value of being mismatched, in equilibrium search must be conducted until the marginal gain from the last unit of search effort equals the cost of that effort. Therefore, the final equation that close the model is

$$\frac{\partial C(E)}{\partial E} = \frac{\partial m(E)}{\partial E} \left( V^{2mh} - V^{1uh} - P \right) \tag{A.10}$$

Figure A.1: Effects of housing property taxes on house prices in Wheaton's model



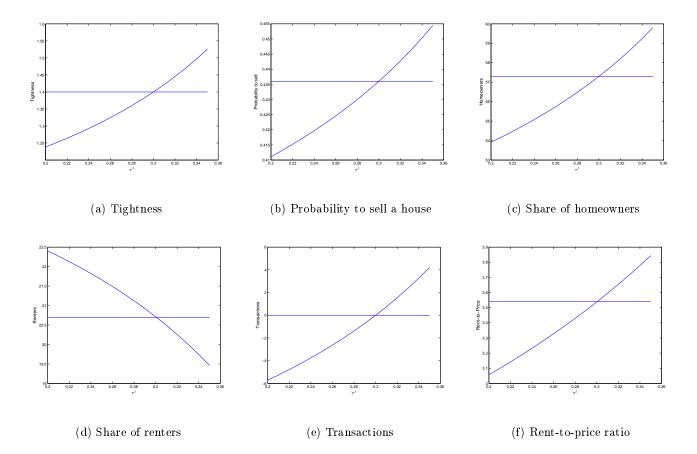


Figure B.1: Effects of rental income taxes.

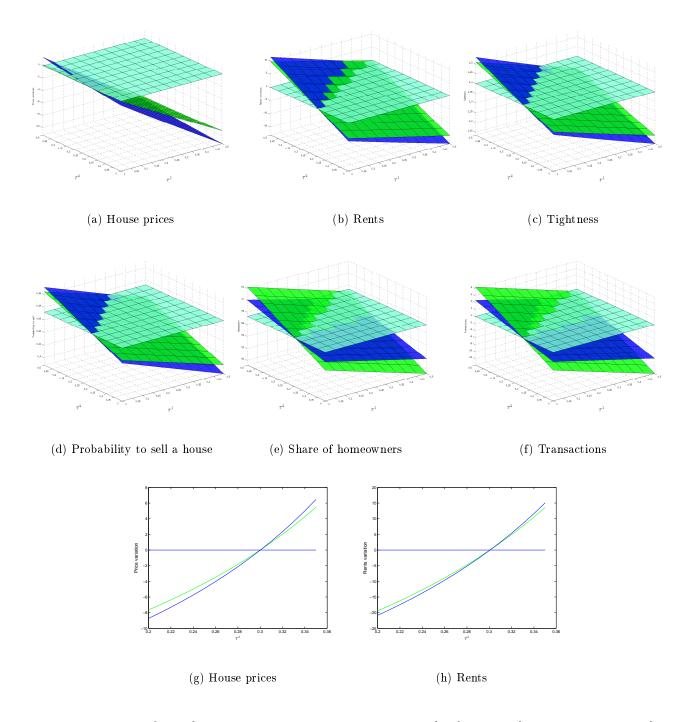


Figure B.2: Effects of housing property taxes.  $N^{2mo} = 2\%$ 

Figures a, b, c, d, e, refer to changes in property taxation. Figures g and h refer to rental income taxation. Baseline model (blue) and Model with vacant houses (green).

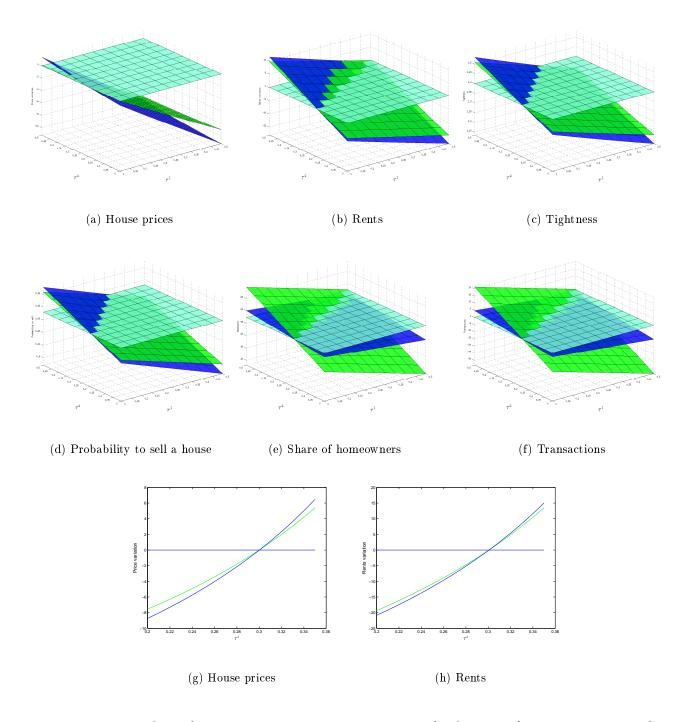


Figure B.3: Effects of housing property taxes.  $N^{2mo} = 5\%$ 

Figures a, b, c, d, e, refer to changes in property taxation. Figures g and h refer to rental income taxation. Baseline model (blue) and Model with vacant houses (green).

- N. 1082 Price dispersion and consumer inattention: evidence from the market of bank accounts, by Nicola Branzoli, (September 2016).
- N. 1083 *BTP futures and cash relationships: a high frequency data analysis*, by Onofrio Panzarino, Francesco Potente and Alfonso Puorro, (September 2016).
- N. 1084 Women at work: the impact of welfare and fiscal policies in a dynamic labor supply model, by Maria Rosaria Marino, Marzia Romanelli and Martino Tasso, (September 2016).
- N. 1085 Foreign ownership and performance: evidence from a panel of Italian firms, by Chiara Bentivogli and Litterio Mirenda (October 2016).
- N. 1086 Should I stay or should I go? Firms' mobility across banks in the aftermath of financial turmoil, by Davide Arnaudo, Giacinto Micucci, Massimiliano Rigon and Paola Rossi (October 2016).
- N. 1087 *Housing and credit markets in Italy in times of crisis*, by Michele Loberto and Francesco Zollino (October 2016).
- N. 1088 Search peer monitoring via loss mutualization, by Francesco Palazzo (October 2016).
- N. 1089 Non-standard monetary policy, asset prices and macroprudential policy in a monetary union, by Lorenzo Burlon, Andrea Gerali, Alessandro Notarpietro and Massimiliano Pisani (October 2016).
- N. 1090 Does credit scoring improve the selection of borrowers and credit quality?, by Giorgio Albareto, Roberto Felici and Enrico Sette (October 2016).
- N. 1091 Asymmetric information and the securitization of SME loans, by Ugo Albertazzi, Margherita Bottero, Leonardo Gambacorta and Steven Ongena (December 2016).
- N. 1092 Copula-based random effects models for clustered data, by Santiago Pereda Fernández (December 2016).
- N. 1093 *Structural transformation and allocation efficiency in China and India*, by Enrica Di Stefano and Daniela Marconi (December 2016).
- N. 1094 *The bank lending channel of conventional and unconventional monetary policy*, by Ugo Albertazzi, Andrea Nobili and Federico M. Signoretti (December 2016).
- N. 1095 Household debt and income inequality: evidence from Italian survey data, by David Loschiavo (December 2016).
- N. 1096 A goodness-of-fit test for Generalized Error Distribution, by Daniele Coin (February 2017).
- N. 1097 *Banks, firms, and jobs*, by Fabio Berton, Sauro Mocetti, Andrea Presbitero and Matteo Richiardi (February 2017).
- N. 1098 Using the payment system data to forecast the Italian GDP, by Valentina Aprigliano, Guerino Ardizzi and Libero Monteforte (February 2017).
- N. 1099 Informal loans, liquidity constraints and local credit supply: evidence from Italy, by Michele Benvenuti, Luca Casolaro and Emanuele Ciani (February 2017).
- N. 1100 Why did sponsor banks rescue their SIVs?, by Anatoli Segura (February 2017).
- N. 1101 *The effects of tax on bank liability structure*, by Leonardo Gambacorta, Giacomo Ricotti, Suresh Sundaresan and Zhenyu Wang (February 2017).
- N. 1102 *Monetary policy surprises over time*, by Marcello Pericoli and Giovanni Veronese (February 2017).
- N.1103 An indicator of inflation expectations anchoring, by Filippo Natoli and Laura Sigalotti (February 2017).
- N.1104 A tale of fragmentation: corporate funding in the euro-area bond market, by Andrea Zaghini (February 2017).

<sup>(\*)</sup> Requests for copies should be sent to:

Banca d'Italia – Servizio Studi di struttura economica e finanziaria – Divisione Biblioteca e Archivio storico – Via Nazionale, 91 – 00184 Rome – (fax 0039 06 47922059). They are available on the Internet www.bancaditalia.it.

- ALBERTAZZI U., G. ERAMO, L. GAMBACORTA and C. SALLEO, *Asymmetric information in securitization: an empirical assessment*, Journal of Monetary Economics, v. 71, pp. 33-49, **TD No. 796 (February 2011).**
- ALESSANDRI P. and B. NELSON, *Simple banking: profitability and the yield curve*, Journal of Money, Credit and Banking, v. 47, 1, pp. 143-175, **TD No. 945 (January 2014).**
- ANTONIETTI R., R. BRONZINI and G. CAINELLI, *Inward greenfield FDI and innovation*, Economia e Politica Industriale, v. 42, 1, pp. 93-116, **TD No. 1006 (March 2015).**
- BARDOZZETTI A. and D. DOTTORI, *Collective Action Clauses: how do they Affect Sovereign Bond Yields?*, Journal of International Economics, v 92, 2, pp. 286-303, **TD No. 897 (January 2013).**
- BARONE G. and G. NARCISO, *Organized crime and business subsidies: Where does the money go?*, Journal of Urban Economics, v. 86, pp. 98-110, **TD No. 916 (June 2013).**
- BRONZINI R., The effects of extensive and intensive margins of FDI on domestic employment: microeconomic evidence from Italy, B.E. Journal of Economic Analysis & Policy, v. 15, 4, pp. 2079-2109, TD No. 769 (July 2010).
- BUGAMELLI M., S. FABIANI and E. SETTE, The age of the dragon: the effect of imports from China on firmlevel prices, Journal of Money, Credit and Banking, v. 47, 6, pp. 1091-1118, TD No. 737 (January 2010).
- BULLIGAN G., M. MARCELLINO and F. VENDITTI, *Forecasting economic activity with targeted predictors*, International Journal of Forecasting, v. 31, 1, pp. 188-206, **TD No. 847 (February 2012).**
- CESARONI T., *Procyclicality of credit rating systems: how to manage it*, Journal of Economics and Business, v. 82. pp. 62-83, **TD No. 1034 (October 2015).**
- CUCINIELLO V. and F. M. SIGNORETTI, *Large banks,loan rate markup and monetary policy*, International Journal of Central Banking, v. 11, 3, pp. 141-177, **TD No. 987** (November 2014).
- DE BLASIO G., D. FANTINO and G. PELLEGRINI, *Evaluating the impact of innovation incentives: evidence from an unexpected shortage of funds*, Industrial and Corporate Change, , v. 24, 6, pp. 1285-1314, **TD No. 792 (February 2011).**
- DEPALO D., R. GIORDANO and E. PAPAPETROU, Public-private wage differentials in euro area countries: evidence from quantile decomposition analysis, Empirical Economics, v. 49, 3, pp. 985-1115, TD No. 907 (April 2013).
- DI CESARE A., A. P. STORK and C. DE VRIES, *Risk measures for autocorrelated hedge fund returns*, Journal of Financial Econometrics, v. 13, 4, pp. 868-895, **TD No. 831 (October 2011).**
- CIARLONE A., *House price cycles in emerging economies*, Studies in Economics and Finance, v. 32, 1, **TD No. 863 (May 2012).**
- FANTINO D., A. MORI and D. SCALISE, Collaboration between firms and universities in Italy: the role of a firm's proximity to top-rated departments, Rivista Italiana degli economisti, v. 1, 2, pp. 219-251, TD No. 884 (October 2012).
- FRATZSCHER M., D. RIMEC, L. SARNOB and G. ZINNA, *The scapegoat theory of exchange rates: the first tests*, Journal of Monetary Economics, v. 70, 1, pp. 1-21, **TD No. 991 (November 2014).**
- NOTARPIETRO A. and S. SIVIERO, *Optimal monetary policy rules and house prices: the role of financial frictions,* Journal of Money, Credit and Banking, v. 47, S1, pp. 383-410, **TD No. 993 (November 2014).**
- RIGGI M. and F. VENDITTI, *The time varying effect of oil price shocks on euro-area exports*, Journal of Economic Dynamics and Control, v. 59, pp. 75-94, **TD No. 1035 (October 2015).**
- TANELI M. and B. OHL, *Information acquisition and learning from prices over the business cycle*, Journal of Economic Theory, 158 B, pp. 585–633, **TD No. 946 (January 2014).**

- ALBANESE G., G. DE BLASIO and P. SESTITO, *My parents taught me. evidence on the family transmission of values,* Journal of Population Economics, v. 29, 2, pp. 571-592, **TD No. 955 (March 2014).**
- ANDINI M. and G. DE BLASIO, *Local development that money cannot buy: Italy's Contratti di Programma*, Journal of Economic Geography, v. 16, 2, pp. 365-393, **TD No. 915 (June 2013).**
- BARONE G. and S. MOCETTI, *Inequality and trust: new evidence from panel data*, Economic Inquiry, v. 54, pp. 794-809, **TD No. 973 (October 2014).**
- BELTRATTI A., B. BORTOLOTTI and M. CACCAVAIO, Stock market efficiency in China: evidence from the split-share reform, Quarterly Review of Economics and Finance, v. 60, pp. 125-137, TD No. 969 (October 2014).
- BOLATTO S. and M. SBRACIA, *Deconstructing the gains from trade: selection of industries vs reallocation of workers*, Review of International Economics, v. 24, 2, pp. 344-363, **TD No. 1037 (November 2015).**
- BOLTON P., X. FREIXAS, L. GAMBACORTA and P. E. MISTRULLI, *Relationship and transaction lending in a crisis*, Review of Financial Studies, v. 29, 10, pp. 2643-2676, **TD No. 917 (July 2013).**
- BONACCORSI DI PATTI E. and E. SETTE, Did the securitization market freeze affect bank lending during the financial crisis? Evidence from a credit register, Journal of Financial Intermediation, v. 25, 1, pp. 54-76, TD No. 848 (February 2012).
- BORIN A. and M. MANCINI, Foreign direct investment and firm performance: an empirical analysis of *Italian firms*, Review of World Economics, v. 152, 4, pp. 705-732, **TD No. 1011 (June 2015).**
- BRANDOLINI A. and E. VIVIANO, *Behind and beyond the (headcount) employment rate,* Journal of the Royal Statistical Society: Series A, v. 179, 3, pp. 657-681, **TD No. 965 (July 2015).**
- BRIPI F., The role of regulation on entry: evidence from the Italian provinces, World Bank Economic Review, v. 30, 2, pp. 383-411, TD No. 932 (September 2013).
- BRONZINI R. and P. PISELLI, *The impact of R&D subsidies on firm innovation*, Research Policy, v. 45, 2, pp. 442-457, **TD No. 960 (April 2014).**
- BURLON L. and M. VILALTA-BUFI, A new look at technical progress and early retirement, IZA Journal of Labor Policy, v. 5, **TD No. 963 (June 2014).**
- BUSETTI F. and M. CAIVANO, The trend-cycle decomposition of output and the Phillips Curve: bayesian estimates for Italy and the Euro Area, Empirical Economics, V. 50, 4, pp. 1565-1587, TD No. 941 (November 2013).
- CAIVANO M. and A. HARVEY, *Time-series models with an EGB2 conditional distribution*, Journal of Time Series Analysis, v. 35, 6, pp. 558-571, **TD No. 947 (January 2014).**
- CALZA A. and A. ZAGHINI, *Shoe-leather costs in the euro area and the foreign demand for euro banknotes,* International Journal of Central Banking, v. 12, 1, pp. 231-246, **TD No. 1039 (December 2015).**
- CIANI E., *Retirement, Pension eligibility and home production*, Labour Economics, v. 38, pp. 106-120, **TD** No. 1056 (March 2016).
- CIARLONE A. and V. MICELI, Escaping financial crises? Macro evidence from sovereign wealth funds' investment behaviour, Emerging Markets Review, v. 27, 2, pp. 169-196, TD No. 972 (October 2014).
- CORNELI F. and E. TARANTINO, *Sovereign debt and reserves with liquidity and productivity crises*, Journal of International Money and Finance, v. 65, pp. 166-194, **TD No. 1012 (June 2015).**
- D'AURIZIO L. and D. DEPALO, An evaluation of the policies on repayment of government's trade debt in *Italy*, Italian Economic Journal, v. 2, 2, pp. 167-196, **TD No. 1061 (April 2016).**
- DOTTORI D. and M. MANNA, *Strategy and tactics in public debt management*, Journal of Policy Modeling, v. 38, 1, pp. 1-25, **TD No. 1005 (March 2015).**
- ESPOSITO L., A. NOBILI and T. ROPELE, *The management of interest rate risk during the crisis: evidence from Italian banks*, Journal of Banking & Finance, v. 59, pp. 486-504, **TD No. 933 (September 2013).**
- MARCELLINO M., M. PORQUEDDU and F. VENDITTI, *Short-Term GDP forecasting with a mixed frequency dynamic factor model with stochastic volatility*, Journal of Business & Economic Statistics, v. 34, 1, pp. 118-127, **TD No. 896 (January 2013).**
- RODANO G., N. SERRANO-VELARDE and E. TARANTINO, *Bankruptcy law and bank financing*, Journal of Financial Economics, v. 120, 2, pp. 363-382, **TD No. 1013 (June 2015).**

- ALESSANDRI P. and H. MUMTAZ, *Financial indicators and density forecasts for US output and inflation*, Review of Economic Dynamics, v. 24, pp. 66-78, **TD No. 977 (November 2014).**
- MOCETTI S. and E. VIVIANO, *Looking behind mortgage delinquencies*, Journal of Banking & Finance, v. 75, pp. 53-63, **TD No. 999 (January 2015).**
- PATACCHINI E., E. RAINONE and Y. ZENOU, *Heterogeneous peer effects in education*, Journal of Economic Behavior & Organization, v. 134, pp. 190–227, **TD No. 1048** (January 2016).

#### FORTHCOMING

- ADAMOPOULOU A. and G.M. TANZI, *Academic dropout and the great recession*, Journal of Human Capital, **TD No. 970 (October 2014).**
- ALBERTAZZI U., M. BOTTERO and G. SENE, *Information externalities in the credit market and the spell of credit rationing*, Journal of Financial Intermediation, **TD No. 980 (November 2014).**
- BRONZINI R. and A. D'IGNAZIO, *Bank internationalisation and firm exports: evidence from matched firmbank data*, Review of International Economics, **TD No. 1055** (March 2016).
- BRUCHE M. and A. SEGURA, *Debt maturity and the liquidity of secondary debt markets*, Journal of Financial Economics, **TD No. 1049 (January 2016).**
- BURLON L., Public expenditure distribution, voting, and growth, Journal of Public Economic Theory, TD No. 961 (April 2014).
- CONTI P., D. MARELLA and A. NERI, *Statistical matching and uncertainty analysis in combining household income and expenditure data*, Statistical Methods & Applications, **TD No. 1018 (July 2015).**
- DE BLASIO G. and S. POY, *The impact of local minimum wages on employment: evidence from Italy in the* 1950s, Regional Science and Urban Economics, **TD No. 953 (March 2014).**
- FEDERICO S. and E. TOSTI, *Exporters and importers of services: firm-level evidence on Italy*, The World Economy, **TD No. 877 (September 2012).**
- GIACOMELLI S. and C. MENON, *Does weak contract enforcement affect firm size? Evidence from the neighbour's court,* Journal of Economic Geography, **TD No. 898 (January 2013).**
- MANCINI A.L., C. MONFARDINI and S. PASQUA, *Is a good example the best sermon? Children's imitation of parental reading*, Review of Economics of the Household, **TD No. 958 (April 2014).**
- MEEKS R., B. NELSON and P. ALESSANDRI, *Shadow banks and macroeconomic instability*, Journal of Money, Credit and Banking, **TD No. 939** (November 2013).
- MICUCCI G. and P. ROSSI, *Debt restructuring and the role of banks' organizational structure and lending technologies*, Journal of Financial Services Research, **TD No. 763 (June 2010).**
- MOCETTI S., M. PAGNINI and E. SETTE, *Information technology and banking organization*, Journal of Financial Services Research, **TD No. 752** (March 2010).
- NATOLI F. and L. SIGALOTTI, *Tail co-movement in inflation expectations as an indicator of anchoring,* International Journal of Central Banking, **TD No. 1025 (July 2015).**
- RIGGI M., Capital destruction, jobless recoveries, and the discipline device role of unemployment, Macroeconomic Dynamics, **TD No. 871 July 2012**).
- SEGURA A. and J. SUAREZ, *How excessive is banks' maturity transformation?*, Review of Financial Studies, **TD No. 1065 (April 2016).**
- ZINNA G., Price pressures on UK real rates: an empirical investigation, Review of Finance, TD No. 968 (July 2014).