(Working Papers)

Female employment and pre-kindergarten: on the unintended effects of an Italian reform

by Francesca Carta and Lucia Rizzica

1030



Temi di discussione

(Working papers)

Female employment and pre-kindergarten: on the unintended effects of an Italian reform

by Francesca Carta and Lucia Rizzica



FEMALE EMPLOYMENT AND PRE-KINDERGARTEN: ON THE UNINTENDED EFFECTS OF AN ITALIAN REFORM

by Francesca Carta* and Lucia Rizzica*

Abstract

We theoretically show that when mothers need to buy childcare services not only if they work but also if they want to search actively for a job, a reduction in the price of childcare will increase their likelihood of searching but may decrease their willingness to accept a job offer and therefore lower employment. We test these predictions empirically by means of a Regression Discontinuity design and find that the introduction in Italy of pre-kindergarten, a much cheaper alternative to day care for 2-year-old children, increased both participation in the labour market and employment of mothers of eligible children. This effect was driven largely by a significant decrease in the stated reservation wage.

JEL Classification: J13, J16, H41.

Keywords: childcare, female labour supply, public services.

Contents

1. Introduction	5
2. Theoretical framework	7
2.1 The basic set-up	9
2.2 The participation decision	11
2.3 The employment decision	12
3. Institutional setting	14
4. Data and descriptive statistics	16
5. Identification	17
5.1 Sharp Regression Discontinuity	
5.2 Difference in Discontinuities	19
6. Estimation	20
7. Results	22
7.1 Sharp Regression Discontinuity	
7.2 Difference in Discontinuities	24
7.3 Heterogeneous effects	25
8. Specification checks	
9. Conclusions	28
References	
Tables and figures	33

^{*} Bank of Italy, Structural Economic Analysis Directorate, Labour Market Division.

^{*} Bank of Italy, Structural Economic Analysis Directorate, Law and Economics Division.

1 Introduction¹

Affordable childcare services are praised by the most recent economic literature as a powerful tool for developing children's human capital (Cunha and Heckman, 2007). Moreover, there exists a strong positive cross-country correlation between the availability of childcare services and the female labour market participation rate on the one hand, and the fertility rate on the other hand (OECD, 2011). On these grounds, both developed and developing countries have progressively adopted policies aimed at improving the availability and affordability of childcare services. Some of these policies consist in providing public financial support to families for their childcare expenses in the form of either vouchers or tax credits; others, instead, entail the direct provision of services.

In this paper we investigate the effects on mothers' labour supply decisions of a policy that consisted in sharply reducing the price of childcare. We call these effects 'unintended' because the policy we analyse was originally introduced neither with the aim of helping mothers to reconcile work and family responsibilities, nor with that of fostering early childhood development. Our paper couples a theoretical model with a reduced form empirical analysis. The combination of these two approaches allows us to shed light on the mechanisms that underlie the observed policy responses.

Our theoretical model is a job search model in which we assume that participating in the labour market requires buying childcare both when working and when searching for a job. This assumption is based on the evidence that women search less intensively than men, especially when they bear caring responsibilities inside the household (Krueger and Mueller, 2012). We show that, in this setting, a price reduction of childcare boosts female labour market participation, but has an ambiguous effect on the reservation wage and, therefore, on employment. In fact, the price reduction increases both the value of being employed, by increasing the returns from working, and that of being unemployed, by reducing the cost of not having a job. Which of these two opposite forces prevails

¹ The views expressed in the article are those of the authors only and do not involve the responsibility of neither the Bank of Italy nor Istat. We are grateful to all participants at the XIX AIEL National Conference of Labour Economics, the 26th EALE conference, the 6th ICEEE congress, the 8th COSME-FEDEA workshop, the 14th Journees LAGV, the Barcelona Labour Economics Summer School, the 71st IIPF annual congress for many useful comments, and in particular to Manuel Bagues, Andrea Brandolini, Alessandra Casarico, Marta De Philippis, Maria Di Paola, Francesco Figari, Jennifer Graves, Tarjei Havnes, Francesco Manaresi, Paola Profeta, Concetta Rondinelli, Jesse Rothstein, Marcos Vera-Hernandez and Eliana Viviano. The data used in this paper come from ISTAT-Labour Force Survey. The analysis was carried out at the Istat ADELE Laboratory (Laboratorio per l'Analisi dei Dati ELEmentari), in compliance with the norms on statistical secret and personal data protection. All errors are ours.

depends on whether and how much the price of childcare differs between unemployed and employed mothers.

We test our theoretical predictions exploiting the introduction in Italy of pre-kinder-garten, a much cheaper alternative to day care for 2-year-old children. Eligibility for pre-kindergarten is based on the child's exact date of birth through a discontinuous rule. This allows us to identify a causal effect of the policy through a *Sharp Regression Discontinuity* and validate it through a *Difference in Discontinuities* analysis. Our results reveal that the possibility of accessing pre-kindergarten causes an increase of about 6 percentage points in maternal labour market participation, which translates into an increase in the probability of actually holding a job of about 5 percentage points. The latter effect is at least partly driven by a decrease in the stated reservation wage, which is reduced by about 150 euros monthly.

We contribute to the existing economic literature in several ways. First, we are the first to model the relationship between the price of childcare and maternal labour supply in a job search framework. This allows us to focus on the extensive margin, which has been shown to be more responsive than the intensive one (Blundell et al., 2013). Indeed, previous theoretical contributions develop frictionless and static models in which childcare is used only when the mother works. In this setting, a reduction in its price unambiguously increases female participation and employment by increasing net wages, with ambiguous effects on working hours, which has been the main focus of those analyses (Heckman, 1974; Blau and Robins, 1988). Moreover, compared with standard job search models, our model is innovative in its assumption that childcare is also, at least partly, needed by mothers who want to search for a job. Introducing this assumption, we find that reducing the price of childcare may even lower maternal employment by making mothers more choosy when deciding whether to accept or reject a job offer.

From the point of view of the empirical literature, our paper innovates on three dimensions. First, the richness of our dataset allows us to estimate the effect of a reduction in the price of childcare separately on actual employment and on labour market participation, defined as employment and active job search (ILO definition), and also on the stated reservation wage. To our knowledge, this last estimate has never been provided before. Secondly, despite the growing literature on childcare services and female labour supply (Table 1), the Italian context has only been little analysed due to data limitations. The first notable contribution was Chiuri (2000) who showed that childcare rationing and the availability of informal care arrangements significantly depress maternal

labour supply. More recently also Del Boca and Vuri (2007) focused on the availability of childcare services and Brilli et al. (2014) structurally estimated the effects of public childcare availability on both mothers' working status and children's test scores. With respect to these papers, we add evidence on the effects of a change in childcare prices rather than availability, and our identification strategy provides a cleaner estimate of the causal effect. Finally, we focus on children aged 2 to 3, while most of the works, with the only exception of Goux and Maurin (2010), consider older children.

Our paper is also of first order policy relevance in the Italian context, where female labour market participation and employment rates are particularly low.² Thus, identifying and assessing the importance of an obstacle to women's participation in the labour market can be particularly useful for addressing future policy interventions. Moreover, the specific policy that we analyse presents several interesting features. On the one hand, it was a zero cost policy³ because it did not require any extra allocation of resources to kindergartens but simply established a shift in the age profile of pupils. On the other hand, it could be particularly effective in helping women who had exited the labour market during pregnancy to re-enter it quickly, as it targeted mothers fairly soon after their exit. A delayed re-entry might be detrimental to women's careers and job prospects, and this problem is becoming particularly serious in Italy, where the proportion of women who stay out of the labour market two years after the child's birth is increasing over time: in 2012 it was 22.4%, whereas in 2000, it was just 18% (Istat, 2014).

The remainder of the paper is organized as follows: Section 2 introduces our theoretical framework; the Italian institutional context is then presented in Section 3; Section 4 provides a short description of the dataset and illustrates the main features of our sample; our empirical strategy is then explained and discussed in Section 5; Section 6 provides detailed information on the estimation procedures and in Section 7 we report the results of the empirical analysis; Section 8 provides some specification checks; Section 9 concludes.

2 Theoretical framework

That childcare responsibilities affect female labour supply has been widely documented by the economic literature over the last forty years. Early studies on this topic focused on

²In 2012 the participation rate of Italian women aged 15-64 was 53.5%, against the EU15 average of 67%. The employment rate was 46.1%, against the EU15 average of 59.4%.

³We recognize that in the transition period the policy could have entailed additional costs due to the higher influx of children in the school system; however, we believe they have been negligible with respect to alternative policy interventions.

the effects of childcare services on the *intensive* margin of labour supply (Heckman, 1974; Blau and Robins, 1988). In these studies, childcare is paid for each working hour and reduces the mother's net hourly wage. Under this assumption, a childcare price reduction increases the net hourly wage, with an ex-ante ambiguous impact on working hours, due to the interaction between a positive substitution and a negative income effect. Indeed, the empirical literature found that the elasticity of maternal working hours to the net wage rate has a negligible magnitude, i.e. female labour supply responds little in terms of hours of work, while estimates of the effects on the extensive margin tend to be positive and of considerable magnitude (Blundell et al., 2013). We therefore decide to focus on the extensive margin and model the relationship between the price of childcare services and female labour supply in a dynamic setting, employing the tools of job search models (Pissarides, 2000).

Unlike the standard models in which the cost of childcare is only borne if the mother works because otherwise she can take care of the child full time, we allow for the possibility that mothers need to buy childcare services when they search for a job as well. Indeed, job search models assume that search intensity is an important input of the matching function, so that workers who devote more time (Holzer, 1987) and effort (Shimer, 2004) to their search find a job more quickly. Recent studies based on time use surveys (Krueger and Mueller, 2012; Aguiar et al., 2013) have shown that women devote consistently less time to job search activities than men, the difference being especially large in countries in which female participation in the labour market is particularly low (e.g. Italy and Spain). Moreover, the existing estimates suggest that there is a significant negative relationship between job search intensity and family care duties, as married women and those with young or several children appear to search less actively (Krueger and Mueller, 2012; Di Addario, 2011).

In the light of these findings, we believe that to describe accurately the effect of reducing the price of childcare on women's labour market outcomes, one needs to build a model in which childcare services are needed not only by women who have a job but also by those who are actively searching for one. Assuming that formal childcare services can be used by women only when they find a job is therefore not only unrealistic, because the enrolment decision can only be limited to a specific time period of the school year, but also in contrast with the most recent literature on job search intensity.

Our model allows for the possibility that the price paid for childcare by unemployed women is lower than that paid by employed women. This reflects the fact that kindergartens typically charge fees based on family income, so that a single-earner family would generally pay less. Alternatively, it may also proxy for the fact that women job seekers can devote more time to looking after the child themselves than working women so that, for example, they may only need to use part-time childcare services and so pay less for them.

In what follows we introduce the model formally, describing the general set-up first and then deriving implications about the effect of lowering the cost of childcare on the mother's decision to search for a job (labour market participation) and to accept a job offer (employment).

2.1 The basic set-up

We consider a population of mothers with a young child who needs to be looked after. The mother is the only individual responsible for the care of the child. The timing of events is as follows. At time t=0 the school year starts and the mother decides whether or not to enrol her child in formal childcare. Childcare services can be bought in the market only at the beginning of the school year. If she does not enrol her child, the mother remains out of the labour market, whereas if she wants to find a job she needs to buy childcare services. Therefore she incurs the cost of childcare before knowing whether she will get a job or not.⁴ Conditional on enrolment, a mother may receive in any period t a job offer. If she accepts, she will be employed and never quit the job; in the case of rejection she remains unemployed and keeps searching for a job. At time t=T labour market status is observed;⁵ a mother can be (i) non-participant; (ii) job searcher (or unemployed); or (iii) employed.

The problem of the mother is the following. First, she chooses to participate or not given her expected job opportunities and the cost of childcare; second, conditional on participation, when a job offer arrives she decides whether to accept it or not. We assume that before time T no structural change occurs in the labour market and all relevant decisions - the participation status and the job-offer accepting rule - are taken at t=0.

⁴The type of care we are considering is formal childcare and we assume that free childcare is not available. An extension of the model consists in distinguishing between formal childcare, accessible only at the beginning of the school year and before the job search outcome is known, and informal childcare, needed only in case of employment. In this simplified version we assume the mother prefers formal care, even if she faces the risk of not finding a job, to informal care.

⁵In the empirical part this will be three quarters of the school year.

The mother maximizes her life-time utility:

$$\sum_{t=0}^{\infty} (1-r)^t u(c_t) \tag{1}$$

where $0 \le r < 1$ is the discount rate and c_t is current consumption, which varies depending on her labour market status. The instantaneous utility from consumption $u(c_t)$ is assumed to be increasing and concave.

The value function of a mother choosing to stay out of the labour force (non-participant) is:

$$rV_o = u\left(\delta_o\right) \tag{2}$$

where δ_o is the stream of real returns from non-participation, which can be thought of as the value of home production. Moreover, a non-participating mother directly provides care for the child and no external care is needed.

Active mothers buy childcare services at a market price p. However, only a fraction s < 1 of the full price p is paid by unemployed mothers as they might have access to discounts or lower tariffs or use only part-time childcare services. Moreover, we assume that job seeker mothers still carry out home production δ_0 .

A mother that looks for a job receives a job offer, which is fully described by a wage w drawn from a cumulative distribution F(w), with probability λ . If the offer is accepted, the mother becomes employed, otherwise she continues to look for a job. We rule out the possibility of recalling a job offer. The continuation utility rV_s from looking for a job is the sum of the utility from the flow of real returns in the case of job seeking, $u(\delta_0 - sp)$, and the expected value from moving into employment at a future date t:

$$rV_{s} = u\left(\delta_{o} - sp\right) + \lambda \max\left[\int_{w} V_{e}\left(x\right) dF\left(x\right) - V_{s}; 0\right]. \tag{3}$$

When employed, the mother inelastically supplies one unit of labour at wage w and has to buy childcare services at price p.⁶ We rule out the possibility of layoffs and on-the-job search. The value function of being employed is:

$$rV_e = u\left(w - p\right). \tag{4}$$

⁶The main assumption is that free childcare is not available; this is quite realistic given geographical mobility and pension reforms: parents live away from grandparents and they cannot rely on their help.

where $w - p > \delta_o > \delta_o - sp$, otherwise there is no incentive for the mother to participate.

2.2 The participation decision

At time t = 0 the mother decides whether to participate in the labour market or not. The mother has no reason to revise her first decision afterwards and switch from participation to non-participation, or vice versa. At t = 0 the maximum of the value function of being non-participant is:

$$V_o = \max[V_s; u(\delta_o) + (1 - r)V_o].$$
 (5)

The condition for participation simply requires $V_s \ge u(\delta_o)/r$ and, if at t = 0 it is optimal to look for a job, it will be so in the following periods. To inspect the participation condition it is necessary to solve for V_s .

Combining equations (3) and (4) yields:

$$V_{s} = \frac{u\left(\delta_{o} - sp\right) + \frac{\lambda}{r} \int_{w} u\left(x - p\right) dF\left(x\right)}{r + \lambda} = \frac{u_{s} + \frac{\lambda}{r} \mathbb{E}\left(u_{e}\right)}{r + \lambda} \tag{6}$$

where $u_s = u \left(\delta_o - sp \right)$ is the per-period utility of consumption if unemployed and $\mathbb{E} \left(u_e \right) = \int_w u \left(x - p \right)$ is the expected utility of consumption in the case of employment.

A mother participates if $V_s \geq V_o$. It is straightforward to derive our first set of results.

Proposition 1 A reduction in the price of childcare increases maternal participation as:

$$\frac{\partial V_s}{\partial p} = -\frac{su_s' + \frac{\lambda}{r} \mathbb{E}\left(u_e'\right)}{r + \lambda} < 0. \tag{7}$$

Participating in the labour market is like a lottery: the mother pays the cost sp for participation in order to increase her consumption possibilities from δ_o to w-p. The lower the price p, the more participation is worthwhile: the "participation fee" of the lottery is lower and the net expected benefit is higher, creating incentives to exit from non-participation status.

Proposition 2 When the probability of receiving a job offer is higher,⁷ the effect of a reduction of p on maternal participation might be larger or smaller. It is larger only for sufficiently low values of s, the fraction of the full price of childcare paid in the case of

⁷We are interpreting λ independent of individual characteristics and determined by demand-side variables.

unemployment:

$$\frac{\partial^{2} V_{s}}{\partial p \partial \lambda} = -\frac{\mathbb{E}\left(u_{e}^{\prime}\right) - s u_{s}^{\prime}}{\left(r + \lambda\right)^{2}} = \begin{cases} \leq 0 & \text{if } s \leq \frac{\mathbb{E}\left(u_{e}^{\prime}\right)}{u_{s}^{\prime}} \\ > 0 & \text{if } s > \frac{\mathbb{E}\left(u_{e}^{\prime}\right)}{u_{s}^{\prime}}. \end{cases}$$

The lower price of childcare increases the mother's utility both when she is unemployed, by su'_s , and when she has a job, by $\mathbb{E}(u'_e)$. If the utility gain is higher when the mother works, women living in areas with a higher probability of finding a job will participate more than those living in areas with a lower probability. Since $\mathbb{E}(u'_e) < u'_s$ by definition, for the utility gain associated with the lower childcare price to be higher in the case of employment, the cost of childcare when unemployed has to be 'sufficiently low', as expressed in Proposition 2.

Finally, if wages are a non-decreasing function of marginal productivities or education levels (Becker, 1964; Mortensen, 1978; Mincer, 1994), the following result can be established:

Proposition 3 The effect of reducing p on participation is larger for less educated mothers.

Indeed, equation (7) is increasing, in absolute value, in the expected marginal benefit from employment, $\mathbb{E}(u'_e)$.

This result is driven by the concavity of the function u and by the assumption that less educated women face lower expected wages, which reflects their corresponding productivity. The higher the expected wage, the smaller is the benefit of a reduction of p in terms of utility.

2.3 The employment decision

A reduction of the fixed cost of participation, i.e. of childcare, not only makes participation less costly, but also affects the decision rule related to accepting a job offer or not. The decision rule is based on the definition of a reservation wage, R, the wage at which the agent is indifferent between accepting the offer or continuing to search and waiting for another offer:

$$\frac{u\left(R-p\right)}{r} = V_s. \tag{8}$$

Replacing (8) in equation (3) and after some manipulations, we get the following optimality condition:

$$u(R-p) - u(\delta_o - sp) = \frac{\lambda}{r} \int_{w \ge R} \left[u(x-p) - u(R-p) \right] dF(x). \tag{9}$$

On the right-hand side there is the discounted expected benefit of another period of search. On the left-hand side there is the opportunity cost, in the form of forgone earnings, of searching for another period. As the first is increasing in R while the second is decreasing, the existence of a unique solution of (9) is guaranteed.

The price of childcare affects both the cost and the benefit of searching, thus the reservation wage:

$$\frac{\partial R}{\partial p} = \frac{u'(R-p) - su'(\delta_o - sp) - \frac{\lambda}{r} \int_{w \ge R} \left[u'(x-p) - u'(R-p) \right] dF(x)}{u'(R-p) \left[1 + \frac{\lambda}{r} \left(1 - F(R) \right) \right]}.$$
 (10)

Indeed, lowering the price of childcare has an unambiguously negative effect on the discounted expected benefit of searching for another period, as the incentive to wait for a better offer is lower. The result is driven by the concavity of the utility function and reduces the reservation wage (the last term in equation (10); see Figure 2). On the other hand, the effect on the opportunity cost of search for another period is ambiguous, and depends on the relative gain in terms of utility associated with a lower price of childcare in the case of employment and unemployment. If the price reduction benefits more the employed mother, the cost of waiting for a better offer will be higher and this will induce the mother to accept a lower wage offer, reducing her reservation wage (the difference term in (10) is positive). If, instead, the price reduction benefits more the unemployed mother, then the opportunity cost of searching for another period will be lower and the reservation wage might increase (the difference term in (10) is negative). More in detail, if the discounted price reduction in case of unemployment and further job search is, in terms of marginal utility, greater than the discounted price reduction in case of employment at R, then the unemployed mother thus becomes more choosy in evaluating job offers after the childcare price reduction (the reservation wage increases). Again, it depends on the generosity of the welfare benefit in terms of childcare fee discounts for jobless mothers, as expressed in the following Proposition.

Proposition 4 Let the probability of being employed be $h = \lambda F(R)$, which is the probability of receiving an offer higher than the reservation wage. It might be decreasing or increasing in the price of childcare:

$$\frac{\partial h}{\partial p} = -\lambda f\left(R\right) \frac{\partial R}{\partial p} = \begin{cases} \leq 0 & \text{if } s \leq \bar{s} \\ > 0 & \text{if } s > \bar{s}, \end{cases}$$

where \bar{s} is:

$$\bar{s} = \frac{u_e'\left(R\right)\left(1 + \frac{\lambda}{r}\right) - \frac{\lambda}{r}\mathbb{E}_{w \geq R}\left(u_e'\right)}{u_s'}.$$

In the next sections we move to the empirical analysis, through which we aim to verify our predictions on participation and to shed light on the behavioural effect of a childcare price reduction on the employment decision.

3 Institutional setting

Early access to kindergarten was regulated, for the first time, in 2003 by Law 53/2003, known as the "Moratti Reform", after the Minister of Education of the time. Differently from what happened in other countries, in Italy the introduction of pre-kindergarten was not driven by the idea of taking care of early childhood development, nor of encouraging female labour market participation. Instead, at least at the beginning, it was merely a consequence of the introduction of early access to primary school: in the attempt to reduce the age of high school completion from 19 to 18 years old so as to align the Italian school system to the other European ones, access to primary education was allowed for children who turned 6 by 30 April of the year after enrolment (enlarging the number of school eligible pupils). Early access to primary education, though, entailed the risk of emptying kindergartens so, to avoid this, the Ministry decided to apply the same anticipation rule to allow 2-year-old children to access kindergarten (Figure 1). Kindergartens still had to give priority to regular students (3-year-old children), but no skills requirements were introduced.

Kindergartens, which are mostly public, cost significantly less than both public and private day care centres in Italy. According to Istituto Degli Innocenti (2011) the monthly rate for full-time service is, respectively, 394 euros in public day care centres, 487 euros in private facilities, and 130 euros in kindergartens. The monthly part-time rate is, in the same order, 296, 386 and 50 euros. In Italy there are no other notable alternatives to formal day care services such as registered child-minders, who take care of a small group of children in their own home, particularly common in the United Kingdom and France. Hence, in the absence of grandparents who can look after the children, families generally choose to employ a nanny. While we can imagine that this option was always available, there is no doubt that its cost was much higher than that of a nursery. Therefore the introduction of pre-kindergarten represented a reduction in the price of childcare in that it

⁸Early access to kindergarten was regulated exactly like early access to school: it extended the possibility of enrolling to children who turned 3 by April of the school year, while previously children would be accepted into kindergarten if they turned 3 by December of the school year.

extended a low cost service to a population of families that had previously been excluded.

Single-earner families typically pay lower rates than two-earner families both for day care and for kindergarten. First, monthly rates are modulated according to a means test (ISEE, *Index of Equivalent Economic Situation*) based on family income. Second, discounts specifically addressed to single-earner families are also granted. Yet, the fee schedules are such that low income families pay approximately the same amount for day care and kindergarten, while high income families pay significantly more for day care. As a consequence, moving from day care to kindergarten implies a consistently larger discount for high income families than for low income ones (see Table 2).

Pre-kindergarten was activated in the school year 2003/04 and ran for three years under the standard eligibility rule, by which children had to turn 3 by 30 April to be admitted to kindergarten (see Table 3 for a summary of the relevant changes in acces rules). In this first phase pre-kindergarten was used quite extensively: in 2003/04 early students were 49 thousand, 9.1% of 2-year-olds, while in 2005/06 they were 71 thousand, around 13%. Among early students, most were located in the Southern regions and went to private kindergartens (Istituto Degli Innocenti, 2011).

The positive result registered prompted the legislator to think about the pedagogical and educational content of pre-kindergarten. As it did not feature any special programme for the very young, it was perceived as a way of forcing children's natural development pattern. For this reason the new government appointed in 2006 took a step back and established that children could be enrolled in kindergarten only if they turned 3 by 28 February of the school year. In this way the number of families that could benefit from access to the low cost service was considerably reduced with respect to the first phase of pre-kindergarten. This rule remained in place for two years: 2006/07 and 2007/08.

In the school year 2008/09, after another change of government, pre-kindergarten was abolished⁹ and replaced by a new educational service for children aged 24 to 36 months, called "Sezioni Primavera". It was created within the nurseries and was open to all children who turned 2 by 31 December of the school year. Even if this new service was considered of better quality than pre-kindergarten, the number of children enrolled was considerably lower (about 25 thousand fewer children), partly because the service was only activated in scattered areas owing to its high costs.¹⁰

⁹Financial Law 297/2006; the last school year of application was 2007/08.

¹⁰While private schools managed to offer a number of places similar to that guaranteed by early access to kindergarten, public institutions activated only one quarter of the places available through early access

Pre-kindergarten was reintroduced in the school year 2009/10¹¹ in order to meet the demand for childcare that had emerged during the first years, while still providing a service of good quality. Indeed, it was established that kindergartens offering early access had to offer suitable places and equipment for 2-year-old children, while still giving priority access to older children. In this phase the eligibility rule was again set at 30 April as in the first years. Several things happened in this new phase of pre-kindergarten: (i) the number of children using the service increased: they numbered 83 thousand in 2010/11 (15% of 2-year-olds), 86 thousand in 2011/12 (15.1%). These figures imply that the share of eligible children who were actually enrolled to pre-kindergarten was over 40%. (ii) Public schools outnumbered private ones (differently from the first phase); in particular, there was a sharp decrease in the use of private schools in the South. (iii) There was a marked concentration of pre-kindergarten users in the South, which accounted for almost 50 thousand out of a national total of 86 thousand early students (58%); considering only public schools, this proportion rises to 67%. Looking at geographical heterogeneity within the country, we can see that in 2011/12 the take-up rate of pupils eligible for early access was inversely related to the availability of alternative childcare services, ¹² as shown in Figure 3. The coverage rate provided by childcare services was between 14% and 17% in the North and in the Centre, while it ranged between 3.5% and 6% in the South. Inversely, the take-up rate by eligible children reached 60% in the Southern regions and remained below 30% in the Centre and in the North (Istituto Degli Innocenti, 2011).

4 Data and descriptive statistics

Our study relies on data drawn from the Italian labour force survey, which is a quarterly rolling panel dataset collected by Istat, the Italian statistical office. The dataset contains about 250,000 households, 600,000 individuals per wave, for whom detailed information about their labour market status, as well as their family structure and other socio-economic characteristics is collected.

We build a dataset that spans from the school year 2004/05 to the school year 2011/12 and select a sample of mothers aged 15 to 60, whose youngest child is 2-3 years old. We decide to focus on the youngest child in the family because that is the relevant margin

to kindergarten. Therefore, this service did not represent a reduction in the cost of childcare.

 $^{^{11}}$ Decree of the President of the Republic 89/2009.

¹²This is measured by Istat as the number of children enrolled in daycare services over the reference population, and is referred to as "coverage rate".

for a mother who has to decide whether to participate in the labour market or not: if she has a younger child who still needs to be looked after, the fact that the older one can be enrolled in pre-kindergarten will not affect her labour market participation decision. Our dependent variables of interest are an indicator of labour market participation, which equals one if the mother either actively searched for a job in the previous four weeks¹³ or was employed in at least one quarter during the school year, and an indicator of employment that equals one if she was employed in at least one quarter during the school year. We exclude from our analysis the summer quarter as kindergartens are generally closed in those months. We end up with about 10,500 women, whose main characteristics are summarized in Table 4, in which the sample is split according to the child's eligibility for pre-kindergarten.

The data confirm the widely known fact that Italian mothers are relatively old in compariosn with mothers in continental Europe, and indeed the average age of mothers in our sample is above 34 years. 14 Second, the size of the households is small: on average there are fewer than four people in the household, which suggests not only that couples often have only one child, but also that it is rare for grandparents to live in the same household. Moreover, about 14% of women in our sample are single. In terms of education, it appears that almost one third of the women in the sample have at most reached compulsory school leaving level (age 14), 47% of them have a high school diploma, and about 20% have a college or higher education qualification. With respect to their labour market status, we observe that 59.7% are either searching for a job or are employed (labour market participants); of these about 90% are employed while the others are searching. We also report that the employed women in our sample work on average 26.4 hours per week, less than a full-time job, and earn slightly more than 1,000 euros per month. Moreover, starting from 2009, the labour force survey contains data on the reservation wage of all non-employed people: we learn that the unemployed mothers in our sample would not work for less than about 785 euros per month.

5 Identification

Identification of a causal relationship between the price of childcare and mothers' labour supply choices potentially entails endogeneity issues in that mothers are likely to choose simultaneously the type and quality of childcare service to use and whether to supply

¹³We apply the ILO definition of unemployed.

¹⁴According to OECD data, the average age of first child bearing in Italy was in 2009 29.9 years old, the second highest after Germany and the UK (30 years old). The average across all OECD countries was instead 27.8.

labour. For example, having a well-paid job would allow mothers to afford more expensive childcare services. The institution of pre-kindergartens allows us to overcome this endogeneity issue by exogenously expanding the availability of a cheaper childcare service to a group of families whose only requirement is that their child must be born within a certain cut-off date. Therefore, as long as the child's exact date of birth is orthogonal to the household's observable and unobservable characteristics that may affect the mother's labour supply choices, we are able to identify a causal relationship.

Note that, because our data contain no information about actual use of pre-kinder-garten, we are only able to identify the effect of pre-kindergarten eligibility rather than the effect of actual enrolment, i.e. we identify an *Intention To Treat* effect. Because not all eligible families used the service (the take-up rate was about 40% on average in the last two years of pre-kindergarten), the parameter that we identify will be smaller in magnitude than the actual treatment effect. Yet, this parameter is particularly interesting from a policy perspective: as pre-kindergarten is not compulsory and childcare and labour supply decisions are generally taken simultaneously, the policy maker will be most interested in the effect of providing families with the *possibility* of sending the child to school one year earlier.

In this paper we aim to exploit the discontinuity in the rule that determines eligibility for pre-kindergarten in two ways in order to identify and estimate the parameter of interest. The first strategy is based on a standard *Sharp Regression Discontinuity* (SRD) (Thistlethwaite and Campbell, 1960), while the second one is a *Difference in Discontinuities* (Diff in Disc), a variation of the standard regression discontinuity in the spirit of Grembi et al. (2012).

5.1 Sharp Regression Discontinuity

The structure of the policy scheme allows us to implement a *Sharp Regression Discontinuity Design* (SRD) based on the exact date of birth of the youngest child in the household. Indeed, for the year 2005/06 and from 2009/10 until today, eligibility for pre-kindergarten is determined by the child's date of birth through a discontinuous rule: the law provides that while a child born on 30 April can enrol in kindergarten when she is 29 months old, a child born the day after, can only go to kindergarten one year later (equation (11)).

$$PK_{it} = \begin{cases} 1 & \text{if } dob_i <= 30/04/t - 3\\ 0 & \text{otherwise} \end{cases}$$
 (11)

Exploiting this assignment rule, we aim to compare children whose date of birth falls within a small interval of the cut-off point, that is 30/04/t - 3; the underlying idea being that these children, and their mothers, will be identical for all characteristics with the exception of eligibility for pre-kindergarten.

We therefore regress the probability of the mother of child i being employed (or in search of a job) on a running variable that we build as the distance in days between the child's date of birth and the cut-off point. This distance will be positive for children born before the cut-off date (and thus eligible) and negative for children born after (and thus not eligible). Let $EM_i = 1$ if the mother of child i (who has no younger children in the household) is employed, and let p_i be a continuous variable measuring the number of days of distance between the child's date of birth and the cut-off point of the 30/04/t - 3, we can then estimate a regression of the type:

$$Pr(EM_{it}) = f(p_i) + \beta PK_{it} + \epsilon_{it}$$
 (12)

where $f(\cdot)$ is a smoothing function and the parameter β will provide an estimate of the causal effect of *eligibility* for pre-kindergarten of the youngest child in the household on the mother's probability of being employed:

$$\hat{\beta}_{SRD} = \lim_{p_i \to 0^+} E(EM_{it}|p_i) - \lim_{p_i \to 0^-} E(EM_{it}|p_i).$$
(13)

We run the same regressions also on a labour market *participation* indicator, on the stated reservation wage of unemployed mothers, on the actual wages paid to employed mothers and on their weekly hours worked.

5.2 Difference in Discontinuities

As described in Section 3, a child born by the end of April is entitled to enrol in pre-kindergarten in the school year in which she turns 3, but also to pre-school in the school year in which she turns 6. One may therefore be concerned that the relevant treatment is not eligibility for pre-kindergarten but rather prospective eligibility for pre-school. Indeed, the latter will also cause a drop in education costs, in that primary school is generally cheaper than kindergarten, although the difference is much smaller than that between day care and kindergarten (Figure 4). Therefore, one can imagine that parents anticipate this future saving and, by smoothing consumption, accept to pay a bit more for childcare when the child is below 3. If this were the case, the effect recovered through SRD would be an overestimate of the true effect of pre-kindergarten

in that it would also include an anticipated effect of pre-school.

To overcome these doubts and isolate the effect of pre-kindergarten from other confounding effects caused by policies that share the same eligibility rule, we exploit the changes in the policy criteria and implementation that we described in Section 3. We can estimate the effect of eligibility for pre-kindergarten in the years in which the eligibility cut-off for pre-kindergarten and pre-school were the same and in the years in which they were different, and then take the difference between the two (Difference in Discontinuities).

The estimating equation will be:

$$Pr(EM_{it}) = \sum_{k=0}^{q} (\delta_k p_i^k) + PK_i \sum_{k=0}^{q} (\gamma_k p_i^k) + T_t \left[\sum_{k=0}^{q} (\alpha_k p_i^k) + PK_i \sum_{k=0}^{q} (\beta_k p_i^k) \right] + \epsilon_{it} \quad (14)$$

where p_i is again the number of days of distance between the child's date of birth and the cut-off point of the 30/04/t - 3; T_t is an indicator variable for whether pre-kindergarten with 30 April cut-off is in place in year t, $T = 1(t = 2005/06 \text{ or } t \ge 2009)$; and q is the order of polynomial chosen for approximation of the smoothing function, we present estimates for q = [1, 3]. In this setting the coefficient of interest is β_0 :

$$\hat{\beta}_{\text{diff-in-disc}} = \left[\lim_{pi \to 0^{+}} E\left(EM_{it}|p_{i}, T=1\right) - \lim_{p_{i} \to 0^{-}} E\left(EM_{it}|p_{i}, T=1\right) \right] + \left[\lim_{pi \to 0^{+}} E\left(EM_{it}|p_{i}, T=0\right) - \lim_{p_{i} \to 0^{-}} E\left(EM_{it}|p_{i}, T=0\right) \right]$$
(15)

which represents a Diff-in-Disc Intention to Treat $(ITT_{\text{diff-in-disc}})$ parameter.

Again, we run the same regressions on labour market *participation* and on the stated reservation wage.¹⁵

6 Estimation

For the SRD estimates, we report estimates of the β coefficient based on both parametric and non-parametric specifications of the conditional mean of the outcomes. For the parametric estimation we present results for first and second order polynomial approxi-

¹⁵Diff-in-disc estimates of the effect on paid wages and on the number of hours worked by employed mothers are available from the authors upon request.

mations allowing the slope and the concavity of the function to change independently on each side of the cut-off. Moreover, we also use a non-parametric specification, which allows us to relax most of the assumptions required by the parametric models (most importantly, the choice of the order of polynomial). Following Hahn et al. (2001), we employ a non-parametric Local Linear Regression (LLR) to approximate the function $f(\cdot)$ of equation (12) as the forcing variable approaches the cut-off point; again, the difference between the two functions at the cut-off point will provide the estimate of the treatment effect. For all three specifications we decided to trim the data at six months from the cut-off, which leaves us with a sample of about 10,500 mothers.

The LLR on the two sides of the cut-off is estimated using Triangular Kernel weights so that observations that are closer to the cut-off point will carry a larger weight: Fan and Gijbels (1996) proved that Triangular Kernel weighted local linear regression performs optimally at the window boundary and thus also at the cut-off where the SRD requires most precision. The only choice required in the LLR estimation remains that of the bandwidth: a larger bandwidth would improve the precision of the estimates (lower variance) but return more biased estimates of the treatment effect. In this paper we do not use the optimal bandwidth derived by Imbens and Kalyanaraman (2010) through plug-in methods (this minimizes the Expected Squared Error Loss around the cut-off point) because this produces under-smoothing and thus very noisy and unstable estimates. Rather, we decide to allow for the risk of having more bias but improve the smoothness of the relationship between the child's date of birth and the mother's employment status by choosing a larger bandwidth of 60 days. Anyway, we systematically report results obtained with our chosen bandwidth together with its half and its double and, in the specification checks, we show that our main results do not vary when we change the value of the bandwidth employed.

When we estimate the effect of pre-kindergarten through the Diff-in-Disc approach, we only use parametric approximations of the smoothing function and present estimates for first, second and third order polynomial approximations.¹⁶ The size of the window around the cut-off considered is the same as for the SRD estimates but the sample size is now almost twice as big because we are including in the regression seven years instead of four.

Finally, in all our specifications, we account for the possibility that there may be

¹⁶Grembi et al. (2012) refer to this estimation strategy as *splines* because the polynomials approximate the function on small enough intervals of data, yet the specification is fully parametric.

spatial and serial correlation in the error terms by clustering standard errors at the level of region of residence and school year (Cameron and Miller, 2015).

7 Results

7.1 Sharp Regression Discontinuity

Results obtained through SRD are presented in Figures 5 to 7 and in Tables 5 to 8 for all the main outcome variables.

The figures show the discontinuity in the outcome variable at the cut-off date 30/04/t-3, which determines admission to pre-kindergarten in the academic year t/t+1. The horizontal axis represents the distance from the cut-off date of birth (p_i) , observations to the right of the cut-off correspond to children who were born before the cut-off, i.e. are "old enough" to be eligible to attend the childcare service; observations to the left of the cut-off, conversely, represent children who were born after the relevant cut-off date, and so are "too young" to be eligible. The three graphs show the estimated discontinuity for the first and second order polynomial approximations and for local linear regression with triangular Kernel weights and a bandwidth of 60 days to sufficiently smooth the function $f(\cdot)$. The grey lines are the estimated 95% level confidence intervals. The dots of the underlying scatterplots show the mean outcome in bins of one week's width (Lee and Lemieux, 2010). The discontinuities shown in the graphs correspond to the estimates reported in the tables. The reported ITT coefficient measures the height of the "jump" at the cut-off point, while the baseline is the value of the outcome variable at the discontinuity for the non-eligible individuals (the left-hand side of the discontinuity).

Consider first the effect of eligibility for pre-kindergarten on mothers' participation in the labour market: the graphs in Figure 5 show that there is indeed a large and significant difference in the likelihood of participating in the labour market between mothers of children born right before 30 April and mothers of children born right after. Moreover, the magnitude of this discontinuity is consistent across the three specifications proposed. Table 5 shows that this difference amounts to 5.2-7.9 percentage points depending on the specification chosen, over a baseline labour market participation rate of about 58% (i.e. a 10% increase). This positive and sizeable effect is consistent with our theoretical prediction of Proposition 1.

We then turn to the analysis of the effects of eligibility for pre-kindergarten on actual

employment of the mothers (Proposition 4): the results, illustrated in Figure 6 and detailed in Table 5, show that the overall impact is positive and sizeable though less significant in statistical terms. Indeed, Table 5 shows that the magnitude of the effect ranges between 4.4 and 5.5 percentage points over a baseline employment rate of about 52%. The estimates appear to be stable across different empirical specifications, but hardly significant at standard statistical levels.

The finding that increased participation translates into increased employment suggests that the theoretical ambiguity highlighted in Proposition 4 seems to be solved in the direction of there being a positive effect on employment of reducing the cost of childcare. To understand whether this is only due to the increase in participation rates or whether instead there have also been changes in the job acceptance rules of women, we also estimate the effect of pre-kindergarten eligibility on the stated reservation wage of unemployed women. The results are illustrated in Figure 7 and detailed in Table 7. These show that eligibility for pre-kindergarten determines a sharp drop in the stated reservation wage which passes from about 850 euros per month for the mothers of non-eligible children to about 730 euros per month for the mothers of eligible children (a 14%) drop). Note that the magnitude of these effects, while large in absolute terms, is smaller than the difference between the average cost of daycare and that of kindergarten. The reduction in the reservation wage is driven by the fact that employed mothers benefit more than unemployed ones from having access to pre-kindergarten. This happens because unemployed mothers already pay low rates for day care so that the marginal decrease in price they enjoy is lower (in terms of our model, s is "sufficiently small").

While no similar estimates are available for comparison when we look at the reservation wage, we can compare the effects on participation and employment rates to the previous literature summarized in Table 1. It turns out that our estimated effects are quite large: considering that the take-up rate is less than 50%, the actual treatment effect amounts to almost twice the reported coefficients. The magnitude of these effects is comparable to those found by Barua (2014) for the US, and to those found by Berlinski and Galiani (2007); Berlinski et al. (2011) for Argentina and by Schlosser (2011) for Israeli Arabs. On the other hand, estimates for continental and Northern Europe tend to be significantly smaller (Goux and Maurin, 2010; Havnes and Mogstad, 2011). We may further compare the magnitude of our estimated effects to those studies which directly addressed changes in the price of childcare. Blau and Currie (2006) report that the elasticity of female labour supply to childcare price ranges between -0.1 and -0.2. Our results are in line with this literature in that the implied Marshallian elasticity is about -0.146.

In Table 8 we estimate the effect of pre-kindergarten eligibility on the weekly hours worked by mothers. The results indicate a decrease in the number of hours worked, but this effect does not hold in the non parametric estimation. Moreover, in terms of magnitude, the effect estimated in the parametric specifications is quite small: a decrease in the price of childcare of about 270 euros leads employed mothers to work about one and a half hours less per week. This confirms that adjustments of labour supply on the intensive margin are always limited as shown in the previous literature (Blundell et al., 2013). In turn, our results on hours worked suggest that the income effect, if any, associated with the provision of low cost childcare prevails over the substitution effect, thus reducing mothers' working hours.

As a final exercise we also estimated the effects on wages paid to employed mothers. If the possibility of using pre-kindergarten decreased the reservation wage of unemployed mothers, we would expect that women accepted lower paid jobs and so that the wages effectively paid decreased too. In Table 8 we see that pre-kindergarten eligibility generated a small, non statistically significant, drop in wages paid to mothers of eligible children of about 30 euros.

7.2 Difference in Discontinuities

In Figures 8 and 9 and in Table 9 we present the results of the Difference in Discontinuities estimation exercise.

On the vertical axis of the figures we now have the difference in outcomes between the period in which pre-kindergarten was in place with the cut-off at 30 April (T=1) and the period in which it was abolished or had a different eligibility requirement (T=0). Therefore the line to the left of the cut-off should not be different from zero, while that to the right is expected to be positive at the cut-off and decrease to zero as we move away from the cut-off.¹⁷ As before, individuals to the left of the cut-off are the non-eligible ones, while those to the right are the eligible ones, i.e. mothers of children born before 30 April. The three graphs correspond to the three order of polynomial approximations employed. As for the SRD graphs, the grey lines are the estimated 95% level confidence intervals and each dot in the underlying scatterplot represents the mean of the outcome variable in bins

¹⁷Consider indeed that above 120 days from the cut-off, children are no longer pre-kindergarten eligible but kindergarten eligible, so the difference between the pre-kindergarten period and the non pre-kindergarten period should be zero for them. This prediction is in line with what we observe in the graphs.

of one week's width. The magnitude of the observed discontinuities is reported in Table 9.

Visual inspection of the graphs already suggests that the effect estimated through diff-in-disc is large and significantly different from zero, both for participation in the labour market and for employment. Moreover, the magnitude of the effects seems consistent across the different polynomial specifications. Indeed, the regression results reported in Table 9 reveal that the effect of pre-kindergarten eligibility on participation is between 10.4 and 15.6 percentage points, while that on employment is between 8.1 and 12.6 percentage points. The estimated effect on the reservation wage is instead less precisely estimated than in the case of SRD, but it is still negative and not different in statistical terms. Compared with the SRD results, the diff-in-disc effects on participation and employment are considerably larger, which contradicts the theoretical reasoning for using a diff-in-disc approach. Indeed, one would expect the SRD to be capturing an additional positive effect of pre-school and so to be overestimating the effect of pre-kindergarten. Instead, Figure 10 shows that the (anticipation) effect of pre-school (in the central panel of the figures) is not significantly different from zero, but negative. This implies that taking the difference between the discontinuities in the two periods leads to an overestimation of the effect of pre-kindergarten. Assuming that this is due to noise in the estimates, we prefer to use the standard SRD strategy described in sub-section 5.1.

7.3 Heterogeneous effects

To conclude our empirical analysis, we investigate several potentially important dimensions of heterogeneity in the effects.

First, in Table 10, we consider differences in the local labour market, and in particular in local labour demand across different regions. This exercise tests the predictions of our theoretical Proposition 2 and helps to understand what happens to employment. To proxy for the local probability of receiving a job offer we build a variable that is the ratio of the yearly number of vacancies per region (released by Istat) and the corresponding number of unemployed people, that is our vacancy rate. We then estimate the effects of pre-kindergarten separately on those regions in which the job finding rate is above the median and those in which it is below. The results reveal that, consistently with the predictions of our model, the increase in participation and employment is significantly larger where the vacancy rate is higher. Indeed, eligibility for pre-kindergarten increases participation by up to 13.7 percentage points where the vacancy rate is high, while the effect is hardly positive where it is low. Similarly, employment increases by up to 11.3 percentage points in labour markets where there is less congestion and is unaffected where

there is more. The magnitude of the effects for high labour demand areas is very much in line with that of the effects estimated for the US (Cascio, 2009; Barua, 2014), as indeed are the baseline participation and employment rates.

Following the prescriptions of our model, the second dimension of heterogeneity that we consider is the level of education of the mothers. In Table 11 we split the sample into three subsamples according to the highest level of education of the mother. It now appears that the magnitude of the effect of pre-kindergarten availability is generally higher for less-educated mothers, as predicted by Proposition 3, but that the largest effects are obtained on mothers with a high school diploma, presumably because these are the ones who marginally gain the most from entering the labour market.

A crucial dimension of heterogeneity that we explore is that of family income. Our model predicts that the reservation wage may increase in cases in which the implicit discount in passing from daycare to kindergarten is very low. We argued that this may happen for low income families because these enjoy large discounts for day care (Table 2). To test this prediction we split our sample according to overall family income (Table 13). The results obtained interestingly show that the estimated average increase in participation and employment is mainly driven by higher income families. Among less affluent families indeed the stated reservation wage remains unaffected (it even increases under second order polynomial parametric approximation).

As a final exercise, we try to understand how the household structure interacts with the provision of low cost childcare by splitting our sample between married and single mothers (Table 12). It turns out that the effect is concentrated among married women, whose propensity to participate in the labour market, and whose job search intensity, is traditionally lower. This result is particularly significant from a policy perspective because it shows that lowering the cost of childcare can indeed stimulate the labour market participation of a slice of the population that has traditionally been excluded.

8 Specification Checks

In order for the Regression Discontinuity Design to yield consistent estimates the counterfactual conditional distribution of the outcome variable must be sufficiently smooth over the date of birth, i.e. the probability that a mother will decide to search for a job and find one is, in the absence of the policy, 'continuously' related to the age of the child (if we were to look at a *wider* window, we would expect such probabilities to be increasing over the age of the child, while they appear essentially flat when we restrict our attention to a 1-year-of-age window). While this assumption cannot be tested directly, it is common practice to assess its feasibility by checking that other variables usually associated with the outcome of interest do not also vary discontinuously at the threshold (Imbens and Lemieux, 2008). Figure 11 and Table 14 show that the estimated discontinuities for the main socio-economic characteristics of the mothers are not statistically significant.¹⁸

Second, one may be concerned that the results of the SRD exercise are driven by some 'manipulation' of the forcing variable so that individuals self-select into the eligible group in order to benefit from the policy intervention. If this were the case, the SRD results would be biased and likely overestimate the impact of the policy (under the assumption that those who deliberately self-select into the eligible group are the most sensitive to the policy intervention). In this setting, a manipulation of the running variable would mean that mothers strategically choose when to deliver their baby so as to benefit from the possibility of anticipating entry to kindergarten. Although this may seem unlikely, we formally test for the presence of manipulation of the forcing variable using the test designed by McCrary (2008). This is based on estimating the discontinuity at the cut-off in the density function of the running variable through Local Linear Regression techniques with triangular Kernel weights. Figure 12 shows the estimated discontinuity in the density of the forcing variable and confirms that the population density is smooth across the cut-off.

Our third robustness check is then a test of the sensitivity of our non-parametric results to the choice of the bandwidth. Figure 13 shows that the estimated coefficients, both for participation and for employment, are very unstable and noisy for small values of bandwidth and then stabilize for quite large values (above 90 days). In particular, the figures show that our most preferred non-parametric specification is likely to provide only a conservative estimate of the true effect as this actually appears to get larger and statistically more significant for values of the bandwidth greater than the one we employ (60 days).

To make sure that our discontinuity is not due to fuzziness in the data, we estimate

¹⁸One may be concerned about the geographical distribution of the individuals; indeed, it appears that at the cut-off there are fewer women from the South on the right-hand side of the cut-off (eligible) than on the left-hand side. If anything, this would bias our results downwards because it lowers the weight of the eligible individuals in the South. Yet, as the overall result is driven by women in the North while the effect is essentially null in the South, we can be quite confident that such a small discontinuity does not bias our main results.

the same probabilities at the cut-off date for regular eligibility for kindergarten (turning 3 by 31 December of the academic year t). The absence of any significant discontinuity at the point of eligibility for kindergarten (Table 15) is a mere consequence of the fact that families can now anticipate the entry of their kids to kindergarten so that a child born on 1/1/t - 2 no longer has less chance of getting into kindergarten than a child born on 31/12/t - 3.

As a final check, we estimate our model on fathers: Table 16 shows that the effects on fathers are null both for their participation and for their actual employment status. This last finding reassures us that there is no need to include fathers in the decision making model and to build a household model of labour market participation and confirm the widely known fact that Italian women are typically the main caregivers inside the household.

9 Conclusions

Female labour market participation and employment rates in Italy are among the lowest across Europe and the OECD countries. At the same time, public supply of childcare services remains scarce, with private services being very costly. Despite the clear positive correlation between these two variables, it remains unclear whether it is the *undersupply* of childcare services that induces mothers to stay home and look after their children, or instead, whether it is the inadequate provision of childcare services that is caused by a lack of *demand* for them because women prefer to look after their children themselves. Our paper investigates this relationship providing first a theoretical contribution, a job search model that accounts for the effects of variations in the price of childcare services on maternal labour supply, and second a robust empirical analysis that allows us to identify such causal effects.

Our theoretical model innovates the existing literature in family economics by incorporating the mother's labour supply choices in a dynamic framework, accounting for the fact that job search requires time and mothers need to rely on childcare services not only when they have a job but also when they are looking for one. A similar model delivers a novel prediction, i.e. that lowering the price of childcare may prompt mothers not to accept low paid jobs by decreasing the cost of being unemployed. To avoid a similar distortion, childcare has to be provided at a sufficiently lower cost for unemployed mothers.

We further provide empirical evidence on the effects of providing low cost childcare to

mothers of 2-year-old children. Exploiting the discontinuities in the rules that determine access to pre-kindergarten in Italy, we estimate that the policy leads to an increase in participation of mothers in the labour market of about 6 percentage points, which translates into an increase in the probability of actually holding a job of about 5 percentage points. We show that the latter effect is due not only to the mechanical effect produced by the increase in the number of women in the labour market, but also to a significant drop in the reservation wage of unemployed women.

From a policy perspective, the present paper provides strong and robust evidence that increasing the provision of low cost childcare services generates a significant increase in female labour supply, especially among the categories that are most under-represented in the labour force, namely married and less-educated women. For the other women, though, the provision of low cost childcare services may represent a sort of income subsidy and may not produce any positive effect in terms of stimulating labour supply. For this reason a transfer conditional on the mother's working condition, in the spirit of those adopted in the US or in the UK, ¹⁹ might be more effective in encouraging female labour supply. Moreover, the fact that pre-kindergarten eligibility causes a significant drop in the reservation wage suggests that a similar policy may also benefit employers who can hire women at lower cost. On these grounds, an optimal policy may be the one that leads firms to internalize these benefits, for example by giving subsidies to those that provide childcare facilities directly.

To conclude, one should remember that the possibility of attending childcare facilities instead of being cared for inside the household is likely to have positive effects on children's development, as suggested by the most recent literature (Havnes and Mogstad, 2011; Herbst, 2013). For this reason an exhaustive analysis of the overall welfare effects of increasing the supply of public childcare facilities would entail studying the effects on children's development as well. This question is currently beyond the scope of this paper and will be addressed in future research.

¹⁹The Earned Income Tax Credit in the United States and the tax credit for childcare costs within the Working Tax Credit scheme in the United Kingdom.

References

- Aguiar, M., E. Hurst, and L. Karabarbounis (2013, May). The Life-Cycle Profile of Time Spent on Job Search. *American Economic Review* 103(3), 111–16.
- Barua, R. (2014). Intertemporal substitution in maternal labor supply: Evidence using state school entrance age laws. *Labour Economics* 31, 129 140.
- Becker, G. S. (1964). Human capital: a theoretical analysis with special reference to education.
- Berlinski, S. and S. Galiani (2007). The effect of a large expansion of pre-primary school facilities on preschool attendance and maternal employment. *Labour Economics* 14(3), 665–680.
- Berlinski, S., S. Galiani, and P. J. Mc Ewan (2011). Preschool and maternal labor market outcomes: Evidence from a regression discontinuity design. *Economic Development and Cultural Change* 59(2), 313–344.
- Blau, D. and J. Currie (2006, June). Pre-School, Day Care, and After-School Care: Who's Minding the Kids?, Volume 2 of Handbook of the Economics of Education, Chapter 20, pp. 1163–1278. Elsevier.
- Blau, D. M. and P. K. Robins (1988). Child-care costs and family labor supply. *The Review of Economics and Statistics*, 374–381.
- Blundell, R., A. Bozio, and G. Laroque (2013). Extensive and Intensive Margins of Labour Supply: Work and Working Hours in the US, the UK and France. Fiscal Studies 34(1), 1–29.
- Brilli, Y., D. Del Boca, and C. D. Pronzato (2014). Does child care availability play a role in maternal employment and children's development? evidence from italy. *Review of Economics of the Household*, 1–25.
- Cameron, A. C. and D. L. Miller (2015). A practitioner's guide to cluster-robust inference. Journal of Human Resources forthcoming.
- Cascio, E. U. (2009). Maternal labor supply and the introduction of kindergartens into american public schools. *Journal of Human Resources* 44(1), 140–170.
- Chiuri, M. C. (2000, 03). Quality and Demand of Child Care and Female Labour Supply in Italy. *LABOUR 14*(1), 97–118.

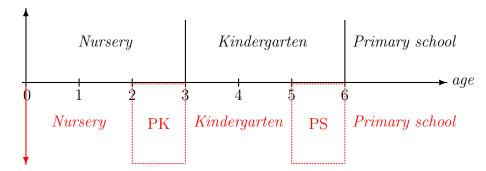
- Cunha, F. and J. Heckman (2007, May). The Technology of Skill Formation. *American Economic Review* 97(2), 31–47.
- Del Boca, D. and D. Vuri (2007). The mismatch between employment and child care in italy: the impact of rationing. *Journal of Population Economics* 20(4), 805–832.
- Di Addario, S. (2011). Job search in thick markets. *Journal of Urban Economics* 69(3), 303–318.
- Fan, J. and I. Gijbels (1996). *Local polynomial modelling and its applications*. Number 66 in Monographs on statistics and applied probability series. Chapman and Hall.
- Goux, D. and E. Maurin (2010). Public school availability for two-year olds and mothers' labour supply. *Labour Economics* 17(6), 951–962.
- Grembi, V., T. Nannicini, and U. Troiano (2012, October). Policy Responses to Fiscal Restraints: A Difference-in-Discontinuities Design. IZA Discussion Papers 6952, Institute for the Study of Labor (IZA).
- Hahn, J., P. Todd, and W. Van der Klaauw (2001, January). Identification and estimation of treatment effects with a regression-discontinuity design. *Econometrica* 69(1), 201–09.
- Havnes, T. and M. Mogstad (2011). Money for nothing? universal child care and maternal employment. *Journal of Public Economics* 95(11), 1455–1465.
- Heckman, J. J. (1974). Effects of child-care programs on women's work effort. *The Journal of Political Economy*, S136–S163.
- Herbst, C. M. (2013, December). Universal child care, maternal employment, and children's long-run outcomes: Evidence from the u.s. lanham act of 1940. IZA Discussion Paper 7846.
- Holzer, H. J. (1987, July). Job search by employed and unemployed youth. *Industrial* and Labor Relations Review 40(4), 601–611.
- Imbens, G. and K. Kalyanaraman (2010). Optimal bandwidth choice for the regression discontinuity estimator. *Review of Economic Studies* 79(3), 933–959.
- Imbens, G. W. and T. Lemieux (2008, February). Regression discontinuity designs: A guide to practice. *Journal of Econometrics* 142(2), 615–635.
- Istat (2014). Avere figli in italia negli anni 2000. Letture statistiche temi.

- Istituto Degli Innocenti (2011). Monitoraggio del piano di sviluppo dei servizi socio-educativi per la prima infanzia. Rapporto al 31 dicembre 2011.
- Krueger, A. B. and A. I. Mueller (2012, 08). The Lot Of The Unemployed: A Time Use Perspective. *Journal of the European Economic Association* 10(4), 765–794.
- Lee, D. S. and T. Lemieux (2010, June). Regression discontinuity designs in economics. Journal of Economic Literature 48(2), 281–355.
- McCrary, J. (2008, February). Manipulation of the running variable in the regression discontinuity design: A density test. *Journal of Econometrics* 142(2), 698–714.
- Mincer, J. (1994). The production of human capital and the lifecycle of earnings: variations on a theme. Technical report, National Bureau of Economic Research.
- Mortensen, D. T. (1978). Specific capital and labor turnover. The Bell Journal of Economics, 572–586.
- OECD, S. (2011). Starting strong III. A Quality Toolbox for Early Childhood Education and Care.
- Pissarides, C. A. (2000). Equilibrium Unemployment Theory (Second ed.). The MIT Press.
- Schlosser, A. (2011). Public preschool and the labor supply of arab mothers: Evidence from a natural experiment.
- Shimer, R. (2004). Search intensity. Mimeo.
- Thistlethwaite, D. L. and D. T. Campbell (1960, 12). Regression Discontinuity Analysis: an alternative to the ex-post facto experiment. *Journal of Education Psychology* (51), 309–317.

Table 1: Recent literature on the relationship between childcare services and female labour supply

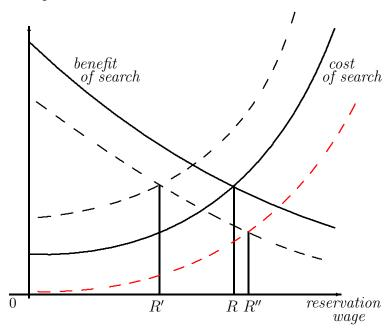
Authors	Country	Children's age	Empirical Strategy	Labour supply measure	Effect on mothers' labour supply	Baseline	Effect on weekly hours worked	Baseline
Gelbach (2002)	$\mathbf{S}\mathbf{O}$	က	IV (quarter of birth)	Employment	+4 p.p.	%02	+2.71	15.6
Berlinski and Galiani (2007) Argentina	Argentina	3-5	DD	${\bf Employment}$	+7-14 p.p.	36%	Null	32
Cascio (2009)	Ω S	ಬ	DD	Employment	+7.5 p.p. (single mothers only)	28%	+2.78 (single mothers only)	21.85
Goux and Maurin (2010)	France	2 and 3	Fuzzy RDD (date of birth)	Employment	+3.6 p.p. (single mothers of 3-year-olds only)	79.7%	NA	NA
Fitzpatrick (2010)	ns	4	Combined Sharp RDD and DD (date of birth)	Employment	Null	26%	Nall	26
Schlosser (2011)	Israel (Arabs)	2-4	DD	Participation and employment	+7.1 - +11.7 p.p. on part. +8.1 - +12.6 p.p. on empl.	10% 8.4%	+0.73	4.45
Berlisnki et al. (2011)	Argentina	က	Fuzzy RDD (date of birth)	Employment	+6.6 p.p.	37%	+7.8	12.17
Havnes and Mogstad (2011)	Norway	3-6	DD	${\bf Employment}$	Null	24.5%	NA	NA
Herbst (2013)	Ω S	0-12	DDD	Employment	+4.4 pp	21.4%	NA	NA
Barua (2014)	$\mathbf{S}\mathbf{U}$	5-6	$\begin{array}{c} IV \\ (quarter\ of\ birth) \end{array}$	Employment	+11 p.p. (married mothers only)	29%	+2.91	17.04

Figure 1: Childcare services in Italy by age of the child at the end of the calendar year



Notes: In black are childcare services for regular students, i.e. those who turn x by the end of the calendar year; in red are childcare services available to children who turn x by 30 April of the school year. PK stands for pre-kindergarten, PS for pre-school; they refer to the possibility of early access to the corresponding schooling level.

Figure 2: Effects of a price reduction of childcare on mother's reservation wage



Notes: The cost of an additional period of search is an increasing function of the reservation wage, while the benefit of search is decreasing, as depicted in the picture. The reservation wage R is the wage at which the cost and benefit of search are equal. Lowering the price of childcare unambiguously reduces the benefit of search, since there is less incentive to wait for a better offer. The effect on the cost of search for another period is instead ambiguous. If the price reduction benefits more the employed mother, the cost of waiting for a better offer is higher (the dashed black line). In this case the lower benefit and the higher cost reduce the mother's reservation wage to R'. If, instead, the price reduction benefits more the unemployed mother, the cost of search decreases (the dashed red line). In this case, the reservation wage increases to R'' as long as the cost of search decreases more, in absolute terms, than the benefit of search.

Table 2: Monthly rates for full time day care and kindergarten in the municipality of Rome (euro)

ISEE annual income	Day care fees	Kindergarten fees	Discount %
$\leq 5,165.00$	34.60	0	100
5,165.01 - 15,000.00	34.60 - 111.6	30 - 43	13.3 - 61.5
15,000.01 - 25,000.00	111.6 - 184.4	43 - 50	61.5 - 73
25,000.01 - 30,000.00	184.4 - 222.9	50 - 55	73 - 75
30,000.01 - 45,000.00	222.9 - 303.7	55 - 80	75 - 74
$\geq 45,000.01$	303.7	80	74

Notes: Fees are set by single municipalities. Kindergartens are free and fees are only required for school meals. Discount is the implicit discount of moving from day care to kindergarten.

Table 3: Summary of rules for access to childcare services

School year	Access to kindergarten,	Access to primary school,
	child turns 3 by:	child turns 6 by:
Until 2002/2003	31 December	31 December
2003/2004 - $2005/2006$	30 April	30 April
2006/2007 - 2007/2008	28 February	30 April
2008/2009	31 December	30 April
2009/2010 onwards	30 April	30 April

20 40 60 80

Figure 3: Take-up and childcare services coverage rates, 2011

Notes: The take-up rate is computed as the number of children born between 1 January and 30 April 2008 who enrolled in pre-kindergarten, divided by one third of the total number of children born in 2008. Data on enrolments in pre-kindergarten are taken from Istituto Degli Innocenti (2011). The coverage rate is computed by Istat as the number of 2-year-old children attending public childcare facilities, divided by the number of 2-year-olds.

Centre

Take-up rate

North West North East

Coverage

Italy

South

Islands

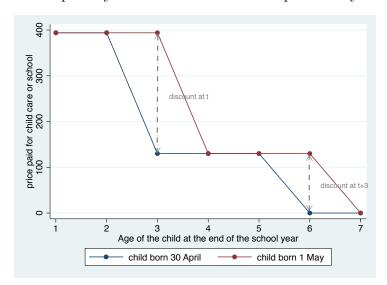


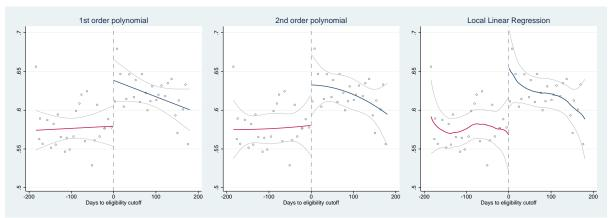
Figure 4: Childcare fees paid by a child born on the 30 April and by a child born 1 May.

Table 4: Descriptive Statistics

Age 34.07 (5.217) 34.67 (5.108) 34.35 (5.174) Single 0.142 (0.349) 0.138 (0.345) 0.140 (0.347) Household size 3.804 (0.907) 3.849 (0.888) 3.825 (0.998) Compulsory school or less 0.329 (0.470) 0.331 (0.470) 0.330 (0.470) High school 0.467 (0.499) 0.467 (0.499) 0.467 (0.499) Higher Education 0.203 (0.403) 0.203 (0.402) 0.203 (0.402) Labour market participation 0.577 (0.494) 0.597 (0.486) 0.597 (0.497) Employed 0.519 (0.500) 0.556 (0.497) 0.537 (0.499) Hours worked (weekly) 26.61 (0.500) 26.21 (0.497) 26.42 (13.57) Monthly wage 1060.9 (440.7) 1067.3 (425.4) 1064.1 (4433.2) Monthly reservation wage 804.6 (263.7) (248.9) 767.1 (248.9) (256.8)		Non eligible	Eligible	Total
Single $0.142 \\ (0.349)$ $0.138 \\ (0.345)$ $0.140 \\ (0.347)$ Household size $3.804 \\ (0.907)$ $3.849 \\ (0.888)$ $3.825 \\ (0.997)$ Compulsory school or less $0.329 \\ (0.470)$ $0.331 \\ (0.470)$ $0.330 \\ (0.470)$ High school $0.467 \\ (0.499)$ $0.467 \\ (0.499)$ $0.467 \\ (0.499)$ $0.467 \\ (0.499)$ Higher Education $0.203 \\ (0.403)$ $0.203 \\ (0.402)$ $0.203 \\ (0.402)$ Labour market participation $0.577 \\ (0.494)$ $0.619 \\ (0.486)$ $0.597 \\ (0.499)$ Employed $0.519 \\ (0.500)$ $0.556 \\ (0.497)$ $0.537 \\ (0.499)$ Hours worked (weekly) $26.61 \\ (0.500)$ $26.21 \\ (0.497)$ $26.42 \\ (13.57)$ $26.42 \\ (13.78)$ Monthly wage $1060.9 \\ (440.7)$ $1067.3 \\ (425.4)$ $1064.1 \\ (433.2)$ Monthly reservation wage $804.6 \\ (263.7)$ $767.1 \\ (248.9)$ $785.5 \\ (256.8)$	Age	34.07	34.67	34.35
$ \begin{array}{cccccccccccccccccccccccccccccccccccc$		(5.217)	(5.108)	(5.174)
$ \begin{array}{cccccccccccccccccccccccccccccccccccc$	Single	0.149	n 190	0.140
Household size 3.804 (0.907) 3.849 (0.888) 3.825 (0.898) Compulsory school or less 0.329 (0.470) 0.331 (0.470) 0.330 (0.470) High school 0.467 (0.499) 0.467 (0.499) 0.467 (0.499) 0.499 Higher Education 0.203 (0.403) 0.203 (0.402) 0.203 (0.402) Labour market participation 0.577 (0.494) 0.619 (0.486) 0.597 (0.499) Employed 0.519 (0.500) 0.556 (0.497) 0.537 (0.499) Hours worked (weekly) 26.61 (13.57) 26.21 (13.78) 26.42 (13.67) Monthly wage 1060.9 (440.7) 1067.3 (425.4) 1064.1 (433.2) Monthly reservation wage 804.6 (263.7) 767.1 (248.9) (256.8)	Single			
		(0.349)	(0.340)	(0.347)
$\begin{array}{cccccccccccccccccccccccccccccccccccc$	Household size	3.804	3.849	3.825
$\begin{array}{cccccccccccccccccccccccccccccccccccc$		(0.907)	(0.888)	(0.898)
High school (0.470) (0.470) (0.470) (0.470) High school 0.467 0.467 0.467 0.469 0.499 Higher Education 0.203 0.203 0.203 0.203 0.402 Labour market participation 0.577 0.619 0.597 0.494 0.486 0.491 Employed 0.519 0.556 0.537 0.500 0.497 0.499 Hours worked (weekly) 0.500 0.497 0.499 Monthly wage $0.60.9$ $0.60.9$ $0.67.3$ $0.64.1$ $0.69.9$ $0.69.3$ $0.69.9$ $0.69.3$ $0.69.9$ $0.$,	,	,
High school 0.467 (0.499) 0.467 (0.499) 0.467 (0.499) 0.467 (0.499) Higher Education 0.203 (0.403) 0.203 (0.402) 0.203 (0.402) Labour market participation 0.577 (0.494) 0.619 (0.486) 0.597 (0.491) Employed 0.519 (0.500) 0.556 (0.497) 0.537 (0.499) Hours worked (weekly) 26.61 (13.57) 26.21 (13.78) 26.42 (13.67) Monthly wage 1060.9 (440.7) 1067.3 (425.4) 1064.1 (433.2) Monthly reservation wage 804.6 (263.7) 767.1 (248.9) 785.5 (256.8)	Compulsory school or less			
Higher Education (0.499) (0.499) (0.499) (0.499) Higher Education 0.203 0.203 0.203 0.203 $0.402)$ Labour market participation 0.577 0.619 0.597 $0.494)$ 0.486 $0.491)$ Employed 0.519 0.556 0.537 0.699 $0.500)$ 0.497 $0.499)$ Hours worked (weekly) 0.500 0.497 0.499 0.599		(0.470)	(0.470)	(0.470)
Higher Education (0.499) (0.499) (0.499) (0.499) Higher Education 0.203 0.203 0.203 0.203 $0.402)$ Labour market participation 0.577 0.619 0.597 $0.494)$ 0.486 $0.491)$ Employed 0.519 0.556 0.537 0.699 $0.500)$ 0.497 $0.499)$ Hours worked (weekly) 0.500 0.497 0.499 0.599	High gahaal	0.467	0.467	0.467
Higher Education 0.203 (0.403) 0.203 (0.402) 0.203 (0.402) Labour market participation 0.577 (0.494) 0.619 (0.486) 0.597 (0.491) Employed 0.519 (0.500) 0.556 (0.497) 0.537 (0.499) Hours worked (weekly) 26.61 (13.57) 26.21 (13.78) 26.42 (13.67) Monthly wage 1060.9 (440.7) 1067.3 (425.4) 1064.1 (433.2) Monthly reservation wage 804.6 (263.7) 767.1 (248.9) (256.8)	riigii school			
Labour market participation $0.577 \\ (0.494) \\ (0.486) \\ (0.491)$ Employed $0.519 \\ (0.500) \\ (0.497) \\ (0.499)$ Hours worked (weekly) $26.61 \\ (13.57) \\ (13.78) \\ (13.78) \\ (13.67)$ Monthly wage $1060.9 \\ (440.7) \\ (425.4) \\ (433.2)$ Monthly reservation wage $804.6 \\ (263.7) \\ (248.9) \\ (256.8)$		(0.499)	(0.499)	(0.499)
Labour market participation $0.577 \\ (0.494) \\ (0.486) \\ (0.491)$ Employed $0.519 \\ (0.500) \\ (0.497) \\ (0.499)$ Hours worked (weekly) $26.61 \\ (13.57) \\ (13.78) \\ (13.78) \\ (13.67)$ Monthly wage $1060.9 \\ (440.7) \\ (425.4) \\ (433.2)$ Monthly reservation wage $804.6 \\ (263.7) \\ (248.9) \\ (256.8)$	Higher Education	0.203	0.203	0.203
Labour market participation 0.577 (0.494) 0.619 (0.486) 0.597 (0.491) Employed 0.519 (0.500) 0.556 (0.497) 0.537 (0.499) Hours worked (weekly) 26.61 (13.57) 26.21 (13.78) 26.42 (13.78) Monthly wage 1060.9 (440.7) 1067.3 (425.4) 1064.1 (433.2) Monthly reservation wage 804.6 (263.7) 767.1 (248.9) 785.5 (256.8)		(0.403)	(0.402)	(0.402)
		, ,	, ,	` '
Employed $0.519 \\ (0.500) \\ (0.497) \\ (0.499)$ Hours worked (weekly) $26.61 \\ (13.57) \\ (13.78) \\ (13.78) \\ (13.67)$ Monthly wage $1060.9 \\ (440.7) \\ (425.4) \\ (433.2)$ Monthly reservation wage $804.6 \\ (263.7) \\ (248.9) \\ (256.8)$	Labour market participation			
		(0.494)	(0.486)	(0.491)
	Employed	0.519	0.556	0.537
Hours worked (weekly) $ \begin{array}{ccccccccccccccccccccccccccccccccccc$	Employed			
		(0.000)	(0.101)	(0.100)
Monthly wage 1060.9 1067.3 1064.1 (440.7) (425.4) (433.2) Monthly reservation wage 804.6 767.1 785.5 (263.7) (248.9) (256.8)	Hours worked (weekly)	26.61	26.21	26.42
Monthly reservation wage (440.7) (425.4) (433.2) 804.6 767.1 785.5 (263.7) (248.9) (256.8)		(13.57)	(13.78)	(13.67)
Monthly reservation wage (440.7) (425.4) (433.2) 804.6 767.1 785.5 (263.7) (248.9) (256.8)	26 (11	1000 0	1005 6	10041
Monthly reservation wage 804.6 767.1 785.5 (263.7) (248.9) (256.8)	Monthly wage			
$(263.7) \qquad (248.9) (256.8)$		(440.7)	(425.4)	(433.2)
$(263.7) \qquad (248.9) (256.8)$	Monthly reservation wage	804.6	767.1	785.5
	Observations	,	(/	()

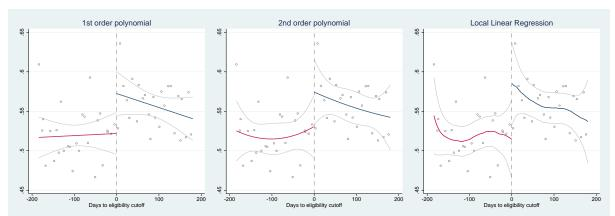
mean coefficients; sd in parentheses; main regressions sample

Figure 5: Effect of eligibility for pre-kindergarten on mothers' labour market **participation** (Sharp Regression Discontinuity)



Notes: Each dot represents children born in one week. Dots to the right of the cut-off are children eligible to pre-kindergarten. The graphs show first and second order polynomial approximations, and local linear regression approximation with a bandwidth of 60 days.

Figure 6: Effect of eligibility for pre-kindergarten on mothers' **employment** (Sharp Regression Discontinuity)



Notes: Each dot represents children born in one week. Dots to the right of the cut-off are children eligible to pre-kindergarten. The graphs show first and second order polynomial approximations, and local linear regression approximation with a bandwidth of 60 days.

Table 5: Effect of eligibility for pre-kindergarten on mothers' labour market participation and employment (Sharp Regression Discontinuity)

	(1)	(2)	(3)	(4)	(5)
	1st order	2nd order	Local Linear	Local Linear	Local Linear
	polynomial	polynomial	Regression	Regression	Regression
Participation	n				
	_				
ITT	0.059***	0.052**	0.067*	0.079	0.063**
	(0.010)	(0.027)	(0.036)	(0.050)	(0.026)
Baseline	0.579	0.580	0.568		
Bandwidth	180	180	60	30	120
Observations	10577	10577	10577	10577	10577
Employment	L.				
Employment					
ITT	0.051***	0.044	0.055	0.053	0.055**
	(0.009)	(0.030)	(0.036)	(0.055)	(0.025)
	. ,	, ,		,	
Baseline	0.522	0.531	0.514		
Bandwidth	180	180	60	30	120
Observations	10577	10577	10577	10577	10577

Figure 7: Effect of eligibility for pre-kindergarten on unemployed mothers' **reservation** wage (Sharp Regression Discontinuity)



Notes: Each dot represents children born in one week. Dots to the right of the cut-off are children eligible to pre-kindergarten. The graphs show first and second order polynomial approximations, and local linear regression approximation with a bandwidth of 60 days.

Table 6: Effect of eligibility for pre-kindergarten on unemployed mothers' **reservation** wage (Sharp Regression Discontinuity)

	(1)	(2)	(3)	(4)	(5)				
	1st order	2nd order	Local Linear	Local Linear	Local Linear				
	polynomial	polynomial	Regression	Regression	Regression				
Monthly reservation wage									
ITT	-93.327**	-120.998***	-159.821*	-221.643**	-108.510				
	(44.587)	(90.578)	(94.233)	(98.727)	(66.867)				
Baseline	833.208	853.103	877.394						
Bandwidth	180	180	60	30	120				
Observations	566	566	566	566	566				

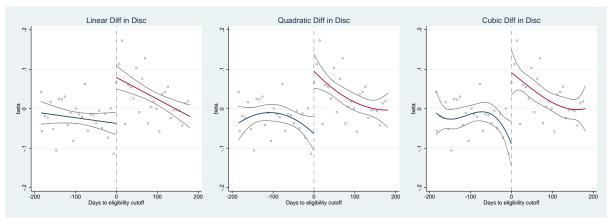
Table 7: Effect of eligibility for pre-kindergarten employed mothers' wages (Sharp Regression Discontinuity)

	(1)	(2)	(3)	(4)	(5)			
	1st order	2nd order	Local Linear	Local Linear	Local Linear			
	polynomial	polynomial	Regression	Regression	Regression			
Monthly wage								
ITT	-34.943	-30.802	-71.898	-152.206	-25.113			
	(43.221)	(35.817)	(57.417)	(93.315)	(40.575)			
Constant	1,078.858	1,089.992	1107.339					
Bandwidth	180	180	60	30	120			
Observations	3536	3536	3536	3536	3536			

Table 8: Effect of eligibility for pre-kindergarten on mothers' labour supply, **intensive** margin (Sharp Regression Discontinuity)

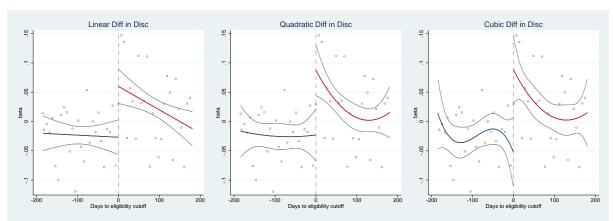
	(1) 1st order polynomial	(2) 2nd order polynomial	(3) Local Linear Regression	(4) Local Linear Regression	(5) Local Linear Regression			
Weekly hours worked								
ITT	-1.633*** (0.210)	-1.392** (0.693)	0.983 (1.402)	-2.017 (2.059)	-1.468 (1.114)			
Baseline Bandwidth	26.998 180	27.117 180	27.214 60	30	120			
Observations	5671	5671	5671	5671	5671			

Figure 8: Effect of eligibility for pre-kindergarten on mothers' labour market **participation** (Difference in Discontinuities)



Notes: Each dot represents children born in one week. Dots to the right of the cut-off are children eligible to pre-kindergarten. The graphs show first, second and third order polynomial approximations of the treatment effect.

Figure 9: Effect of eligibility for pre-kindergarten on mothers' **employment** (Difference in Discontinuities)



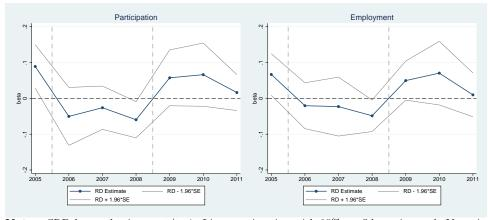
Notes: Each dot represents children born in one week. Dots to the right of the cut-off are children eligible to pre-kindergarten. The graphs show first, second and third order polynomial approximations of the treatment effect.

Table 9: Effect of eligibility for pre-kindergarten on mothers' labour market **participation** and **employment** and on **reservation wage** (Difference in Discontinuities)

	(1)	(2)	(3)
	1st order	2nd order	3rd order
	polynomial	polynomial	polynomial
Participation	1		
ITT	0.104***	0.141***	0.156***
	(0.015)	(0.023)	(0.027)
Observations	19078	19078	19078
Employment			
ITT	0.081***	0.097***	0.126***
	(0.007)	(0.028)	(0.008)
Observations	19078	19078	19078
Reservation	wage		
ITT	-87.094*	-145.867	-38.594
	(50.101)	(154.952)	(164.773)
Observations Notes: Robust s	1101	1101	1101

Notes: Robust standard errors clustered at region-year level in parentheses. *** p<0.01, ** p<0.05, * p<0.1. ITT is the estimated coefficient for Eligibility.

Figure 10: Effect of eligibility for pre-kindergarten on mothers' **employment** (Difference in Discontinuities)



Notes: SRD by a cademic year t/t+1. Linear estimation with 95% confidence interval. Years in the central part of the figure are those in which the PK rule was not applied. Robust standard errors are clustered at region level.

Table 10: Effect of eligibility for pre-kindergarten on mothers' labour market status by probability of receiving a job offer (Sharp Regression Discontinuity)

		Low lambda	ı	High lambda			
	(1)	(2)	(3)	(4)	(5)	(6)	
	1st order	2nd order	Local Linear	1st order	2nd order	Local Linear	
	polynomial	polynomial	Regression	polynomial	polynomial	Regression	
Participation	<u>n</u>						
ITT	0.065***	0.015	-0.016	0.051***	0.082*	0.137***	
	(0.018)	(0.030)	(0.057)	(0.010)	(0.046)	(0.045)	
Baseline	0.500	0.530	0.539	0.656	0.629	0.599	
Observations	5300	5300	5300	5277	5277	5277	
Employment	<u>t</u>						
ITT	0.041**	-0.007	-0.016	0.057***	0.084*	0.113**	
	(0.021)	(0.031)	(0.054)	(0.017)	(0.050)	(0.048)	
Baseline Observations	0.434 5300	0.472 5300	0.463 5300	0.606 5277	0.587 5277	0.568 5277	

Table 11: Effect of eligibility for pre-kindergarten on mothers' labour market status by educational level (Sharp Regression Discontinuity)

	Comp	oulsory school	l or less		High school		I	Higher educati	ion
	(1)	(2)	(3)	(4)	(5)	(6)	(7)	(8)	(9)
	1st order	2nd order	Local Linear	1st order	2nd order	Local Linear	1st order	2nd order	Local Linear
	polynomial	polynomial	Regression	polynomial	polynomial	Regression	polynomial	polynomial	Regression
Participation	<u>1</u>								
ITT	0.031***	0.063***	0.090	0.085**	0.061	0.110**	0.060**	-0.002	-0.055
	(0.002)	(0.015)	(0.068)	(0.035)	(0.051)	(0.049)	(0.023)	(0.051)	(0.058)
Baseline	0.421	0.421	0.448	0.670	0.673	0.652	0.874	0.901	0.897
Observations	3489	3489	3489	4939	4939	4939	2149	2149	2149
Employment									
ITT	0.023	0.031*	0.067	0.065*	0.056	0.092*	0.080***	0.017	-0.032
	(0.025)	(0.016)	(0.057)	(0.038)	(0.043)	(0.051)	(0.030)	(0.039)	(0.065)
Baseline	0.310	0.308	0.268	0.559	0.561	0.547	0.764	0.824	0.817
Observations	3489	3489	3489	4939	4939	4939	2149	2149	2149

Table 12: Effect of eligibility for pre-kindergarten on mothers' labour market status by marital status (Sharp Regression Discontinuity)

		37 . 1		I	G: 1		
		Married		Single			
	(1)	(2)	(3)	(4)	(5)	(6)	
	1st order	2nd order	Local Linear	1st order	2nd order	Local Linear	
	polynomial	polynomial	Regression	polynomial	polynomial	Regression	
Participation							
ITT	0.067***	0.062***	0.073*	-0.014	-0.015	0.026	
	(0.006)	(0.019)	(0.040)	(0.023)	(0.138)	(0.084)	
Baseline	0.551	0.550	0.545	0.764	0.766	0.704	
Observations	9095	9095	9095	1482	1482	1482	
Employment	<u>t</u>						
ITT	0.059***	0.058***	0.068	-0.017	-0.048	-0.020	
	(0.000)	(0.021)	(0.041)	(0.019)	(0.120)	(0.073)	
Baseline Observations	0.497 9095	0.501 9095	0.491 9095	0.683 1482	0.710 1482	0.657 1482	

Table 13: Effect of eligibility to pre-kindergarten on mothers' labour market status by family income

	Lo	w Family Inc	ome	High Family Income		
	(1)	(2)	(3)	(4)	(5)	(6)
	1st order	2nd order	Local Linear	1st order	2nd order	Local Linear
	polynomial	polynomial	Regression	polynomial	polynomial	Regression
Participation	<u>1</u>					
ITT	0.061**	0.005	0.037	0.058***	0.101***	0.098**
	(0.029)	(0.054)	(0.049)	(0.002)	(0.036)	(0.049)
Baseline	0.554	0.592	0.574	0.605	0.569	0.562
Observations	5331	5331	5331	5246	5246	5246
Employment						
ITT	0.042*	0.000	0.012	0.060***	0.088**	0.105*
	(0.025)	(0.057)	(0.049)	(0.002)	(0.036)	(0.058)
Baseline	0.497	0.536	0.513	0.546	0.527	0.516
Observations	5331	5331	5331	5246	5246	5246
Reservation	wage					
ITT	-38.712	42.372	-27.654	-121.890**	-273.709***	-275.301**
	(35.097)	(69.248)	(117.795)	(50.310)	(74.058)	(120.700)
Baseline	792.460	795.601	835.211	847.052	945.837	938.120
Observations	333	333	333	295	295	295

Figure 11: Discontinuities in baseline covariates

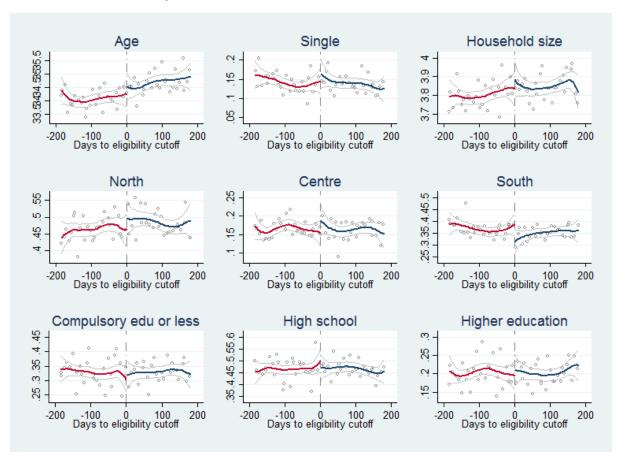
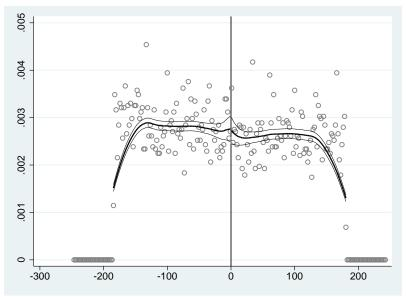


Table 14: Discontinuities in baseline covariates

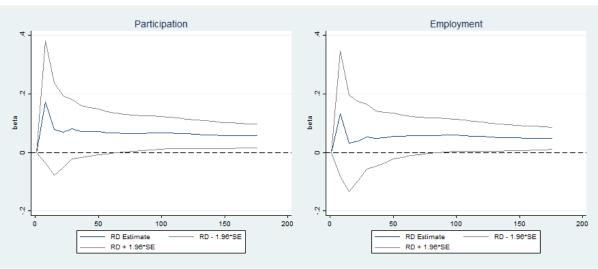
	(1)	(2)	(3)	(4)	(5)	(6)	(7)	(8)	(9)
	Age	Single	Household Size	North	Centre	South	Compulsory Education or less	High School	Higher Education
ITT	0.063 (0.394)	0.007	0.013 (0.068)	0.047 (0.035)	0.019 (0.025)	-0.066* (0.035)	0.021 (0.031)	-0.028 (0.037)	0.007 (0.029)
Baseline	(0.394)	0.143	3.835	0.461	0.153	0.386	0.303	0.502	0.195
Observations	10577	10577	10577	10577	10577	10577	10577	10577	10577

Figure 12: Test of manipulation of the running variable



Notes: McCrary test of manipulation of the running variable. Density distribution of sample on the two sides of the cut-off date.

Figure 13: Sensitivity to choice of bandwidth



Notes: Coefficients are obtained through Local Linear Regression with triangular Kernel and bandwidth of 60 days. Robust standard errors are clustered at region-year level and confidence interval is 95% level of significance.

Table 15: Falsification test: effect of eligibility to **kindergarten** on mothers' labour market status (Sharp Regression Discontinuity)

	(1)	(2)	(3)
	1st order	2nd order	Local Linear
	polynomial	polynomial	Regression
Participation	<u>1</u>		
ITT	-0.022	-0.05	0.002
	(0.018)	(0.026)	(0.039)
Baseline	0.628	0.608	0.600
Observations	11069	11069	11069
Employment	5		
ITT	-0.017	0.015	0.006
	(0.021)	(0.028)	(0.040)
Baseline	0.556	0.540	0.540
Observations	11069	11069	11069

Table 16: Effect of eligibility to pre-kindergarten on fathers' labour market status (Sharp Regression Discontinuity)

	(1)	(2)	(3)				
	1st order	2nd order	Local Linear				
	polynomial	polynomial	Regression				
Participation							
ITT	-0.010***	-0.005	-0.003				
	(0.002)	(0.008)	(0.012)				
Baseline	0.977	0.974	0.975				
Observations	10187	10187	10187				
Employment	;						
ITT	-0.004	-0.011	-0.017				
	(0.008)	(0.010)	(0.016)				
Baseline	0.936	0.937	0.943				
Observations	10187	10187	10187				

RECENTLY PUBLISHED "TEMI" (*)

- N. 1005 Strategy and tactics in public debt manamgement, by Davide Dottori and Michele Manna (March 2015).
- N. 1006 *Inward foreign direct investment and innovation: evidence from Italian provinces*, by Roberto Antonietti, Raffaello Bronzini and Giulio Cainelli (March 2015).
- N. 1007 *The macroeconomic effects of the sovereign debt crisis in the euro area*, by Stefano Neri and Tiziano Ropele (March 2015).
- N. 1008 Rethinking the crime reducing effect of education? Mechanisms and evidence from regional divides, by Ylenia Brilli and Marco Tonello (April 2015).
- N. 1009 Social capital and the cost of credit: evidence from a crisis, by Paolo Emilio Mistrulli and Valerio Vacca (April 2015).
- N. 1010 Every cloud has a silver lining. The sovereign crisis and Italian potential output, by Andrea Gerali, Alberto Locarno, Alessandro Notarpietro and Massimiliano Pisani (June 2015).
- N. 1011 Foreign direct investment and firm performance: an empirical analysis of Italian firms, by Alessandro Borin and Michele Mancini (June 2015).
- N. 1012 Sovereign debt and reserves with liquidity and productivity crises, by Flavia Corneli and Emanuele Tarantino (June 2015).
- N. 1013 Bankruptcy law and bank financing, by Giacomo Rodano, Nicolas Serrano-Velarde and Emanuele Tarantino (June 2015).
- N. 1014 Women as 'gold dust': gender diversity in top boards and the performance of Italian banks, by Silvia Del Prete and Maria Lucia Stefani (June 2015).
- N. 1015 Inflation, financial conditions and non-standard monetary policy in a monetary union. A model-based evaluation, by Lorenzo Burlon, Andrea Gerali, Alessandro Notarpietro and Massimiliano Pisani (June 2015).
- N. 1016 *Short term inflation forecasting: the M.E.T.A. approach*, by Giacomo Sbrana, Andrea Silvestrini and Fabrizio Venditti (June 2015).
- N. 1017 A note on social capital, space and growth in Europe, by Luciano Lavecchia (July 2015).
- N. 1018 Statistical matching and uncertainty analysis in combining household income and expenditure data, by Pier Luigi Conti, Daniela Marella and Andrea Neri (July 2015).
- N. 1019 *Why is inflation so low in the euro area?*, by Antonio M. Conti, Stefano Neri and Andrea Nobili (July 2015).
- N. 1020 Forecaster heterogeneity, surprises and financial markets, by Marcello Pericoli and Giovanni Veronese (July 2015).
- N. 1021 Decomposing euro area sovereign spreads: credit, liquidity and convenience, by Marcello Pericoli and Marco Taboga (July 2015).
- N. 1022 *Testing information diffusion in the decentralized unsecured market for euro funds*, by Edoardo Rainone (July 2015).
- N. 1023 Understanding policy rates at the zero lower bound: insights from a Bayesian shadow rate model, by Marcello Pericoli and Marco Taboga (July 2015).
- N. 1024 Accessorizing. The effect of union contract renewals on consumption, by Effrosyni Adamopoulou and Roberta Zizza (July 2015).
- N. 1025 Tail comovement in option-implied inflation expectations as an indicator of anchoring, by Sara Cecchetti, Filippo Natoli and Laura Sigalotti (July 2015).
- N. 1026 *Follow the value added: bilateral gross export accounting*, by Alessandro Borin and Michele Mancini (July 2015).
- N. 1027 On the conditional distribution of euro area inflation forecast, by Fabio Busetti, Michele Caivano and Lisa Rodano (July 2015).

^(*) Requests for copies should be sent to: Banca d'Italia – Servizio Struttura economica e finanziaria – Divisione Biblioteca e Archivio storico – Via Nazionale, 91 – 00184 Rome – (fax 0039 06 47922059). They are available on the Internet www.bancaditalia.it.

- A. MERCATANTI, A likelihood-based analysis for relaxing the exclusion restriction in randomized experiments with imperfect compliance, Australian and New Zealand Journal of Statistics, v. 55, 2, pp. 129-153, **TD No. 683 (August 2008).**
- F. CINGANO and P. PINOTTI, *Politicians at work. The private returns and social costs of political connections*, Journal of the European Economic Association, v. 11, 2, pp. 433-465, **TD No. 709 (May 2009).**
- F. BUSETTI and J. MARCUCCI, *Comparing forecast accuracy: a Monte Carlo investigation*, International Journal of Forecasting, v. 29, 1, pp. 13-27, **TD No. 723 (September 2009).**
- D. DOTTORI, S. I-LING and F. ESTEVAN, *Reshaping the schooling system: The role of immigration*, Journal of Economic Theory, v. 148, 5, pp. 2124-2149, **TD No. 726 (October 2009).**
- A. FINICELLI, P. PAGANO and M. SBRACIA, *Ricardian Selection*, Journal of International Economics, v. 89, 1, pp. 96-109, **TD No. 728 (October 2009).**
- L. MONTEFORTE and G. MORETTI, *Real-time forecasts of inflation: the role of financial variables*, Journal of Forecasting, v. 32, 1, pp. 51-61, **TD No. 767 (July 2010).**
- R. GIORDANO and P. TOMMASINO, *Public-sector efficiency and political culture*, FinanzArchiv, v. 69, 3, pp. 289-316, **TD No. 786 (January 2011).**
- E. GAIOTTI, Credit availablility and investment: lessons from the "Great Recession", European Economic Review, v. 59, pp. 212-227, **TD No. 793 (February 2011).**
- F. NUCCI and M. RIGGI, *Performance pay and changes in U.S. labor market dynamics*, Journal of Economic Dynamics and Control, v. 37, 12, pp. 2796-2813, **TD No. 800 (March 2011).**
- G. CAPPELLETTI, G. GUAZZAROTTI and P. TOMMASINO, *What determines annuity demand at retirement?*, The Geneva Papers on Risk and Insurance Issues and Practice, pp. 1-26, **TD No. 805 (April 2011).**
- A. ACCETTURO e L. INFANTE, Skills or Culture? An analysis of the decision to work by immigrant women in Italy, IZA Journal of Migration, v. 2, 2, pp. 1-21, **TD No. 815 (July 2011).**
- A. DE SOCIO, *Squeezing liquidity in a "lemons market" or asking liquidity "on tap"*, Journal of Banking and Finance, v. 27, 5, pp. 1340-1358, **TD No. 819 (September 2011).**
- S. GOMES, P. JACQUINOT, M. MOHR and M. PISANI, Structural reforms and macroeconomic performance in the euro area countries: a model-based assessment, International Finance, v. 16, 1, pp. 23-44, TD No. 830 (October 2011).
- G. BARONE and G. DE BLASIO, *Electoral rules and voter turnout,* International Review of Law and Economics, v. 36, 1, pp. 25-35, **TD No. 833 (November 2011).**
- O. BLANCHARD and M. RIGGI, Why are the 2000s so different from the 1970s? A structural interpretation of changes in the macroeconomic effects of oil prices, Journal of the European Economic Association, v. 11, 5, pp. 1032-1052, **TD No. 835 (November 2011).**
- R. CRISTADORO and D. MARCONI, *Household savings in China*, in G. Gomel, D. Marconi, I. Musu, B. Quintieri (eds), The Chinese Economy: Recent Trends and Policy Issues, Springer-Verlag, Berlin, **TD No. 838 (November 2011).**
- A. ANZUINI, M. J. LOMBARDI and P. PAGANO, *The impact of monetary policy shocks on commodity prices*, International Journal of Central Banking, v. 9, 3, pp. 119-144, **TD No. 851 (February 2012).**
- R. GAMBACORTA and M. IANNARIO, *Measuring job satisfaction with CUB models*, Labour, v. 27, 2, pp. 198-224, **TD No. 852 (February 2012).**
- G. ASCARI and T. ROPELE, Disinflation effects in a medium-scale new keynesian model: money supply rule versus interest rate rule, European Economic Review, v. 61, pp. 77-100, **TD No. 867 (April 2012).**
- E. BERETTA and S. DEL PRETE, Banking consolidation and bank-firm credit relationships: the role of geographical features and relationship characteristics, Review of Economics and Institutions, v. 4, 3, pp. 1-46, TD No. 901 (February 2013).
- M. Andini, G. de Blasio, G. Duranton and W. Strange, *Marshallian labor market pooling: evidence from Italy*, Regional Science and Urban Economics, v. 43, 6, pp.1008-1022, **TD No. 922 (July 2013).**
- G. SBRANA and A. SILVESTRINI, Forecasting aggregate demand: analytical comparison of top-down and bottom-up approaches in a multivariate exponential smoothing framework, International Journal of Production Economics, v. 146, 1, pp. 185-98, **TD No. 929 (September 2013).**

- G. M. TOMAT, *Revisiting poverty and welfare dominance*, Economia pubblica, v. 44, 2, 125-149, **TD No. 651** (December 2007).
- M. TABOGA, *The riskiness of corporate bonds*, Journal of Money, Credit and Banking, v.46, 4, pp. 693-713, **TD No. 730 (October 2009).**
- G. MICUCCI and P. ROSSI, *Il ruolo delle tecnologie di prestito nella ristrutturazione dei debiti delle imprese in crisi*, in A. Zazzaro (a cura di), Le banche e il credito alle imprese durante la crisi, Bologna, Il Mulino, **TD No. 763 (June 2010).**
- F. D'AMURI, *Gli effetti della legge 133/2008 sulle assenze per malattia nel settore pubblico*, Rivista di politica economica, v. 105, 1, pp. 301-321, **TD No. 787 (January 2011).**
- R. BRONZINI and E. IACHINI, Are incentives for R&D effective? Evidence from a regression discontinuity approach, American Economic Journal: Economic Policy, v. 6, 4, pp. 100-134, TD No. 791 (February 2011).
- P. ANGELINI, S. NERI and F. PANETTA, *The interaction between capital requirements and monetary policy*, Journal of Money, Credit and Banking, v. 46, 6, pp. 1073-1112, **TD No. 801 (March 2011).**
- M. BRAGA, M. PACCAGNELLA and M. PELLIZZARI, *Evaluating students' evaluations of professors*, Economics of Education Review, v. 41, pp. 71-88, **TD No. 825 (October 2011).**
- M. Francese and R. Marzia, *Is there Room for containing healthcare costs? An analysis of regional spending differentials in Italy,* The European Journal of Health Economics, v. 15, 2, pp. 117-132, **TD No. 828 (October 2011).**
- L. GAMBACORTA and P. E. MISTRULLI, *Bank heterogeneity and interest rate setting: what lessons have we learned since Lehman Brothers?*, Journal of Money, Credit and Banking, v. 46, 4, pp. 753-778, **TD No. 829 (October 2011).**
- M. PERICOLI, *Real term structure and inflation compensation in the euro area*, International Journal of Central Banking, v. 10, 1, pp. 1-42, **TD No. 841 (January 2012).**
- E. GENNARI and G. MESSINA, How sticky are local expenditures in Italy? Assessing the relevance of the flypaper effect through municipal data, International Tax and Public Finance, v. 21, 2, pp. 324-344, TD No. 844 (January 2012).
- V. DI GACINTO, M. GOMELLINI, G. MICUCCI and M. PAGNINI, *Mapping local productivity advantages in Italy: industrial districts, cities or both?*, Journal of Economic Geography, v. 14, pp. 365–394, **TD No. 850** (January 2012).
- A. ACCETTURO, F. MANARESI, S. MOCETTI and E. OLIVIERI, *Don't Stand so close to me: the urban impact of immigration*, Regional Science and Urban Economics, v. 45, pp. 45-56, **TD No. 866 (April 2012)**.
- M. PORQUEDDU and F. VENDITTI, Do food commodity prices have asymmetric effects on euro area inflation, Studies in Nonlinear Dynamics and Econometrics, v. 18, 4, pp. 419-443, **TD No. 878** (September 2012).
- S. FEDERICO, *Industry dynamics and competition from low-wage countries: evidence on Italy*, Oxford Bulletin of Economics and Statistics, v. 76, 3, pp. 389-410, **TD No. 879 (September 2012).**
- F. D'AMURI and G. PERI, *Immigration, jobs and employment protection: evidence from Europe before and during the Great Recession,* Journal of the European Economic Association, v. 12, 2, pp. 432-464, **TD No. 886 (October 2012).**
- M. TABOGA, *What is a prime bank? A euribor-OIS spread perspective*, International Finance, v. 17, 1, pp. 51-75, **TD No. 895 (January 2013).**
- G. CANNONE and D. FANTINO, *Evaluating the efficacy of european regional funds for R&D*, Rassegna italiana di valutazione, v. 58, pp. 165-196, **TD No. 902 (February 2013).**
- L. GAMBACORTA and F. M. SIGNORETTI, Should monetary policy lean against the wind? An analysis based on a DSGE model with banking, Journal of Economic Dynamics and Control, v. 43, pp. 146-74, TD No. 921 (July 2013).
- M. BARIGOZZI, CONTI A.M. and M. LUCIANI, *Do euro area countries respond asymmetrically to the common monetary policy?*, Oxford Bulletin of Economics and Statistics, v. 76, 5, pp. 693-714, **TD No. 923 (July 2013).**
- U. Albertazzi and M. Bottero, *Foreign bank lending: evidence from the global financial crisis*, Journal of International Economics, v. 92, 1, pp. 22-35, **TD No. 926 (July 2013).**

- R. DE BONIS and A. SILVESTRINI, *The Italian financial cycle: 1861-2011*, Cliometrica, v.8, 3, pp. 301-334, **TD No. 936 (October 2013).**
- G. BARONE and S. MOCETTI, *Natural disasters, growth and institutions: a tale of two earthquakes,* Journal of Urban Economics, v. 84, pp. 52-66, **TD No. 949 (January 2014).**
- D. PIANESELLI and A. ZAGHINI, *The cost of firms' debt financing and the global financial crisis,* Finance Research Letters, v. 11, 2, pp. 74-83, **TD No. 950 (February 2014).**
- A. ZAGHINI, *Bank bonds: size, systemic relevance and the sovereign,* International Finance, v. 17, 2, pp. 161-183, **TD No. 966 (July 2014).**
- G. SBRANA and A. SILVESTRINI, *Random switching exponential smoothing and inventory forecasting,* International Journal of Production Economics, v. 156, 1, pp. 283-294, **TD No. 971 (October 2014).**
- M. SILVIA, Does issuing equity help R&D activity? Evidence from unlisted Italian high-tech manufacturing firms, Economics of Innovation and New Technology, v. 23, 8, pp. 825-854, **TD No. 978 (October 2014).**

2015

- M. BUGAMELLI, S. FABIANI and E. SETTE, *The age of the dragon: the effect of imports from China on firm-level prices*, Journal of Money, Credit and Banking, v. 47, 6, pp. 1091-1118, **TD No. 737** (January 2010).
- G. BULLIGAN, M. MARCELLINO and F. VENDITTI, Forecasting economic activity with targeted predictors, International Journal of Forecasting, v. 31, 1, pp. 188-206, **TD No. 847 (February 2012).**
- A. CIARLONE, *House price cycles in emerging economies*, Studies in Economics and Finance, v. 32, 1, **TD No. 863 (May 2012).**
- D. FANTINO, A. MORI and D. SCALISE, Collaboration between firms and universities in Italy: the role of a firm's proximity to top-rated departments, Rivista Italiana degli economisti, v. 1, 2, pp. 219-251, TD No. 884 (October 2012).
- G. BARONE and G. NARCISO, Organized crime and business subsidies: Where does the money go?, Journal of Urban Economics, v. 86, pp. 98-110, **TD No. 916 (June 2013).**
- P. ALESSANDRI and B. NELSON, *Simple banking: profitability and the yield curve,* Journal of Money, Credit and Banking, v. 47, 1, pp. 143-175, **TD No. 945 (January 2014).**
- R. AABERGE and A. BRANDOLINI, *Multidimensional poverty and inequality*, in A. B. Atkinson and F. Bourguignon (eds.), Handbook of Income Distribution, Volume 2A, Amsterdam, Elsevier, **TD No. 976 (October 2014).**
- V. CUCINIELLO and F. M. SIGNORETTI, *Large banks, loan rate markup and monetary policy,* International Journal of Central Banking, v. 11, 3, pp. 141-177, **TD No. 987 (November 2014).**
- M. Fratzscher, D. Rimec, L. Sarnob and G. Zinna, *The scapegoat theory of exchange rates: the first tests*, Journal of Monetary Economics, v. 70, 1, pp. 1-21, **TD No. 991 (November 2014).**
- A. NOTARPIETRO and S. SIVIERO, *Optimal monetary policy rules and house prices: the role of financial frictions*, Journal of Money, Credit and Banking, v. 47, S1, pp. 383-410, **TD No. 993 (November 2014).**
- R. Antonietti, R. Bronzini and G. Cainelli, *Inward greenfield FDI and innovation*, Economia e Politica Industriale, v. 42, 1, pp. 93-116, **TD No. 1006 (March 2015).**

- G. DE BLASIO, D. FANTINO and G. PELLEGRINI, Evaluating the impact of innovation incentives: evidence from an unexpected shortage of funds, Industrial and Corporate Change, **TD No. 792 (February 2011).**
- A. DI CESARE, A. P. STORK and C. DE VRIES, *Risk measures for autocorrelated hedge fund returns,* Journal of Financial Econometrics, **TD No. 831 (October 2011).**
- E. BONACCORSI DI PATTI and E. SETTE, Did the securitization market freeze affect bank lending during the financial crisis? Evidence from a credit register, Journal of Financial Intermediation, **TD No. 848** (February 2012).
- M. MARCELLINO, M. PORQUEDDU and F. VENDITTI, Short-Term GDP Forecasting with a mixed frequency dynamic factor model with stochastic volatility, Journal of Business & Economic Statistics, TD No. 896 (January 2013).
- M. Andini and G. de Blasio, *Local development that money cannot buy: Italy's Contratti di Programma*, Journal of Economic Geography, **TD No. 915 (June 2013).**
- J. LI and G. ZINNA, On bank credit risk: sytemic or bank-specific? Evidence from the US and UK, Journal of Financial and Quantitative Analysis, **TD No. 951 (February 2015).**
- A. L. MANCINI, C. MONFARDINI and S. PASQUA, *Is a good example the best sermon? Children's imitation of parental reading,* Review of Economics of the Household, **TD No. 958 (April 2014).**
- L. BURLON, *Public expenditure distribution, voting, and growth,* Journal of Public Economic Theory, **TD** No. 961 (April 2014).
- A. Brandolini and E. Viviano, *Behind and beyond the (headcount) employment rate,* Journal of the Royal Statistical Society: Series A, **TD No. 965 (July 2015).**