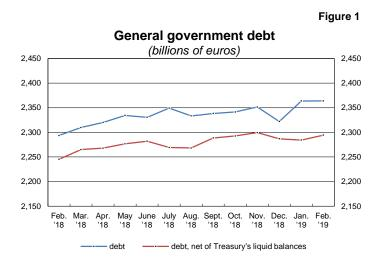
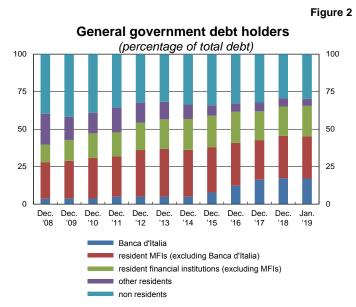


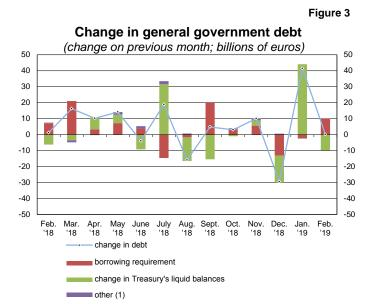


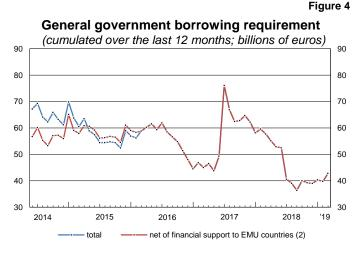
15 April 2019

For further information: statistiche@bancaditalia.it www.bancaditalia.it/statistiche/index.html









(1) Overall effect of: a) premiums and discounts at issuance and at redemption; b) appreciation of inflation-indexed bonds; c) exchange rate variations. - (2) The series excludes liabilities connected with loans granted to countries belonging to the EMU member States, both bilaterally and via the European Financial Stability Facility (EFSF), and with the contribution to European Stability Mechanism (ESM) paid-in capital.

Notice to readers

This publication reports data on the general government borrowing requirement and debt as revised following the notification sent to the European Commission on April 8th as part of the Excessive Deficit Procedure (EDP).

With respect to the figures published on 15 March this year, the debt has been revised upwards by €0.8 billion in 2016, by €5.5 billion in 2017, and by €5.3 billion in 2018 (see the table). The revisions mainly reflect the extension of the perimeter of general government as defined by Istat in agreement with Eurostat (see Banca d'Italia, press release "Revised estimates of general government debt for 2015-18", 9 April 2019). Revisions to the borrowing requirement were small¹.

General Government debt (million euro; end-of-period data)

	2015	2016	2017	2018
Data published on 15 March(a)	2,173,403	2,219,581	2,263,479	2,316,697
Percent of GDP (1)	131.6	131.3	131.3	132.1
Revisions (b)	25	788	5,531	5,260
of which: revision of perimeter	0	795	5,641	5,946
Revised data (c=a+b)	2,173,428	2,220,370	2,269,010	2,321,957
Percent of GDP (2)	131.6	131.4	131.4	132.2

⁽¹⁾ GDP estimate published by Istat on 1 March 2019.

The data will be analysed in the Bank of Italy's forthcoming Economic Bulletin, to be published on 18 April.

⁽²⁾ GDP estimate published by Istat on 9 April 2019.

^{1.} Only transactions which took place after the inclusion in the perimeter of general government are relevant for the borrowing requirement.

General information

- I Unless indicated otherwise, figures have been computed by the Bank of Italy.
- II Symbols and Conventions:
 - the phenomenon does not occur;
 - the phenomenon occurs but its value is not known;
 - .. the value is known but is nil or less than half the final digit shown.

Figures in parentheses in roman type () are provisional. Those in parentheses in italics () are estimated.

III The tables are identified both by a number and by an alphanumeric code that defines the content of the table in the electronic database holding the information to be released to the public. A similar code identifies the different aggregates shown in each table.

Contents

Notice to readers Access to data in BDS: General information Table 1 - Formation of the central government borrowing requirement TCCE0100 Table 2 - Financing of the general government borrowing requirement: by instrument TCCE0125 Table 3 - Financing of the general government borrowing requirement: by subsector TCCE0155 Table 4 - General government debt: by instrument TCCE0175 Table 5 - General government debt: by holding sector TCCE0200 Table 6 - General government debt: by subsector TCCE0225 Table 7 - General government debt: by residual maturity TCCE0325 - General government debt: by original maturity, instrument, currency of denomination Table 8 TCCE0350 and residence of the creditors - Central government debt: by original maturity, instrument, currency of denomination Table 9 TCCE0375 and residence of the creditors Table 10 - Local government debt: by subsector and instrument TCCE0250 Table 11 - Local government debt: by geographical area TCCE0275 Table 12 - General government debt, deposits and other assets TCCE0300 Methodological appendix

Tables available only on BDS

Main indicators of Public Finances

Table 1

Access to data: <u>TCCE0100</u>

Formation of the central government borrowing requirement

(millions of euros)

		Ві	udget receip	ts	Bu	dget paymeı	nts		Change in the of Treasury		Central		Central government borrowing
		Tax revenue (1)	Other revenue	Total	Current expenditure	Capital expenditure	Total	State budget balance (a)	(b)	of which: Tax collection accounts (2)	government borrowing requirement -(a+b)	Privatization receipts (c)	requirement net of privatization receipts -(a+b)+c
										l			
2017		447,297	61,959	509,256	519,040	52,258	571,297	-62,041	-317	-1,269	62,357	58	62,415
2018		(463,415)	(62,243)	(525,658)	(532,611)	(38,613)	(571,224)	(-45,565)	(3,357)	(-3)	(42,209)	(2)	(42,211)
2017 -	- Mar.	28,650	4,194	32,843	40,762	3,168	43,930	-11,087	-12,775	23	23,861		23,862
	Apr.	28,921	3,925	32,846	43,798	2,349	46,147	-13,301	8,391	178	4,910		4,910
	May	33,467	1,872	35,339	64,796	2,399	67,196	-31,857	24,323	-226	7,534	••	7,534
	June	31,606	4,302	35,909	26,971	3,477	30,448	5,461	-23,229	1,481	17,768	51	17,819
	July	47,135	6,380	53,514	49,974	1,656	51,629	1,885	10,610	-749	-12,495	3	-12,492
	Aug.	45,474	2,899	48,374	26,348	4,676	31,024	17,350	-18,478	-725	1,128		1,128
	Sept.	28,170	3,969	32,139	26,857	2,382	29,238	2,901	-19,476	353	16,575		16,575
	Oct.	32,241	3,183	35,424	63,390	7,235	70,626	-35,202	31,002	-282	4,199		4,199
	Nov.	35,864	3,820	39,684	40,811	8,332	49,143	-9,459	3,976	1,138	5,483	••	5,483
	Dec.	72,435	21,951	94,386	91,304	10,945	102,250	-7,864	21,024	263	-13,160	3	-13,158
2018 -	- Jan.	(33,713)	(2,629)	(36,342)	(19,573)	(781)	(20,354)	(15,988)	(-13,830)	(-1,527)	(-2,158)	()	(-2,158)
	Feb.	(29,439)	(2,248)	(31,688)	(26,319)	(5,718)	(32,037)	(-350)	(-6,598)	(194)	(6,948)	()	(6,948)
	Mar.	(28,501)	(2,134)	(30,635)	(70,194)	(928)	(71,122)	(-40,487)	(19,336)	(-150)	(21,151)	()	(21,151)
	Apr.	(29,981)	(6,911)	(36,892)	(35,127)	(2,296)	(37,424)	(-532)	(-2,459)	(221)	(2,991)	()	(2,991)
	May	(33,577)	(4,447)	(38,023)	(55,021)	(2,874)	(57,895)	(-19,871)	(12,381)	(352)	(7,491)	()	(7,491)
	June	(31,885)	(4,222)	(36,107)	(40,080)	(2,141)	(42,221)	(-6,114)	(2,534)	(452)	(3,580)	()	(3,580)
	July	(49,379)	(7,453)	(56,832)	(42,855)	(1,855)	(44,710)	(12,123)	(482)	(-140)	(-12,604)	()	(-12,604)
	Aug.	(43,716)	(1,781)	(45,497)	(27,064)	(1,880)	(28,944)	(16,554)	(-14,702)	(-486)	(-1,851)	()	(-1,851)
	Sept.	(28,116)	(1,469)	(29,585)	(58,058)	(5,347)	(63,405)	(-33,820)	(13,547)	(532)	(20,273)	()	(20,273)
	Oct.	(31,370)	(4,637)	(36,006)	(40,501)	(1,569)	(42,070)	(-6,063)	(3,221)	(-410)	(2,842)	(1)	(2,843)
	Nov.	(38,973)	(4,431)	(43,404)	(51,335)	(2,467)	(53,802)	(-10,398)	(4,748)	(1,197)	(5,650)	()	(5,650)
	Dec.	(84,765)	(19,882)	(104,647)	(66,485)	(10,756)	(77,242)	(27,405)	(-15,303)	(-237)	(-12,102)	()	(-12,102)
2019 -	- Jan.	(34,510)	(2,919)	(37,429)	(20,585)	(234)	(20,819)	(16,610)	(-14,853)	(-605)	(-1,757)	()	(-1,757)
	Feb.	(28,937)	(2,278)	(31,215)	(53,833)	(4,606)	(58,439)	(-27,224)	(17,194)	(-31)	(10,031)	()	(10,031)

(1) The revenues shown in this table do not correspond to the taxes actually paid. The monthly flows are observed with reference to the time receipts are entered in the state budget, which, since May 1998, has not been the same as the time they are paid. In fact, as of May 1998, the main central government taxes are paid to the Treasury (and entered in the so-called "Tax collection accounts") and allocated to the various items of the state budget only some time afterwards. — (2) The flows shown under this heading refer to the changes in the balance of the "Tax collection accounts". A positive flow indicates an increase in the balance (the taxes received exceeded those allocated to the state budget) and vice versa.

Table 2

Access to data: <u>TCCE0125</u>

Financing of the general government borrowing requirement: by instrument

	Currency a	nd deposits							easury's liquid sitive value: -)	General
		of which: Post Office funds	Short-term securities	Medium and long-term securities	MFI loans	Other liabilities	Transactions in debt instruments		of which: change in investments of liquidity (positive value: -)	government borrowing requirement
	I				l l		I	I		
2017	-42	-1,853	-463	41,084	3,649	1,240	45,467	13,761	10,500	59,228
2018	(7,129)	(-198)	(832)	(42,419)	(-4,570)	(315)	(46,125)	(-5,755)	(19,500)	(40,370)
2017 - Mar	2,433	248	-190	18,482	847	-81	21,491	2,172	-170	23,664
Apr	1,108	-19	529	7,406	130	185	9,358	-3,875	810	5,483
May	1,251	541	661	5,761	-276	709	8,106	-480	5,010	7,626
June	3,550	-1,031	240	-492	5,397	707	9,402	6,303	-5,810	15,705
July	-83	103	253	21,483	-1,891	173	19,935	-32,933	250	-12,998
Aug	1,861	-25	-52	-22,912	46	-139	-21,196	22,176	-220	980
Sept	2,170	-446	-757	3,298	768	-235	5,245	11,326	10	16,571
Oct	-927	359	-852	9,272	-1,733	-708	5,053	-1,272	800	3,782
Nov	-421	-520	-993	-13,438	594	-97	-14,355	20,222	17,430	5,867
Dec	-11,453	-135	-6,757	-894	-9	874	-18,239	3,797	-4,620	-14,442
2018 - Jan	(6,825)	(383)	(6,307)	(12,578)	(-2,201)	(34)	(23,543)	(-25,193)	(-9,130)	(-1,651)
Feb	(-858)	(-308)	(-45)	(1,577)	(557)	(-353)	(879)	(6,223)	(16,000)	(7,102)
Mar	(2,429)	(-190)	(2)	(15,234)	(35)	(-132)	(17,567)	(3,472)	(5,500)	(21,040)
Apr	(-2,300)	(-102)	(-5)	(12,390)	(389)	(105)	(10,580)	(-7,311)	(2,000)	(3,269)
May	(-808)	(-545)	(-118)	(13,334)	(105)	(108)	(12,621)	(-5,432)	()	(7,189)
June	(-2,378)	(274)	(735)	(-5,666)	(1,255)	(820)	(-5,235)	(9,178)	(-4,750)	(3,943)
July	(5,597)	(-219)	(-204)	(16,952)	(-4,180)	(-1,191)	(16,974)	(-31,579)	(-2,500)	(-14,605)
Aug	(-2,366)	(400)	(-586)	(-13,812)	(159)	(27)	(-16,579)	(14,901)	(-1,020)	(-1,678)
Sept	(-1,097)	(-641)	(156)	(5,468)	(287)	(-81)	(4,733)	(15,433)	(-5,600)	(20,166)
Oct	(-1,196)	(204)	(-4)	(4,556)	(-590)	(-682)	(2,085)	(970)	(-1,420)	(3,055)
Nov	(172)	(-544)	(468)	(6,406)	(849)	(1,002)	(8,896)	(-3,279)	(2,070)	(5,617)
Dec	(3,109)	(1,088)	(-5,873)	(-26,597)	(-1,235)	(658)	(-29,938)	(16,862)	(18,350)	(-13,077)
2019 - Jan	(5,372)	(329)	(8,041)	(29,444)	(-478)	(-581)	(41,798)	(-44,023)	(-13,990)	(-2,226)
Feb	(-3,577)	(-43)	(-112)	(4,446)	(-334)	(-103)	(321)	(9,796)	(-2,000)	(10,117)

Table 3Access to data:
TCCE0155

Financing of the general government borrowing requirement: by subsector

	Central govern	nment borrowing	requirements		al borrowing requ local governmer		Additional borrowing	General	General government borrowing
		of wl	hich:		of wh	nich:	requirement of social	government borrowing	requirement net of debt
		Securities	MFI loans		Securities	MFI loans	security institutions	requirement	settlement and privatization receipts
2017	62,357	41,673	5,947	-3,118	-1,053	-2,282	-12	59,228	59,262
2018	(42,209)	(44,441)	(-3,502)	(-1,831)	(-1,190)	(-1,037)	(-8)	(40,370)	(40,352)
2017 - Mar	23,861	18,339	1,003	-201	-46	-153	3	23,664	23,661
Apr	4,910	7,982	-383	524	-47	476	49	5,483	5,483
May	7,534	6,540	-549	101	-118	277	-9	7,626	7,623
June	17,768	224	6,964	-2,080	-476	-1,595	17	15,705	15,754
July	12,495	21,796	-1,216	-468	-60	-620	-35	-12,998	-12,996
Aug	1,128	-22,936	96	-62	-28	26	-86	980	980
Sept	16,575	2,535	620	-20	6	141	15	16,571	16,571
Oct	4,199	8,469	-1,191	-410	-48	-529	-8	3,782	3,777
Nov	5,483	-14,329	155	458	-102	506	-74	5,867	5,865
Dec	13,160	-7,593	1,254	-1,298	-58	-1,291	16	-14,442	-14,440
2018 - Jan	(-2,158)	(18,940)	(-2,383)	(509)	(-55)	(194)	(-2)	(-1,651)	(-1,657)
Feb	(6,948)	(1,552)	(172)	(67)	(-20)	(315)	(87)	(7,102)	(7,102)
Mar	(21,151)	(15,277)	(-64)	(-78)	(-41)	(102)	(-33)	(21,040)	(21,037)
Apr	(2,991)	(12,420)	(365)	(230)	(-35)	(4)	(49)	(3,269)	(3,269)
May	(7,491)	(13,337)	(357)	(-332)	(-121)	(-285)	(30)	(7,189)	(7,189)
June	(3,580)	(-4,649)	(453)	(393)	(-282)	(816)	(-30)	(3,943)	(3,943)
July	(-12,604)	(16,821)	(-2,119)	(-2,009)	(-74)	(-2,052)	(8)	(-14,605)	(-14,605)
Aug	(-1,851)	(-14,367)	(33)	(168)	(-31)	(129)	(6)	(-1,678)	(-1,677)
Sept	(20,273)	(5,665)	(100)	(13)	(-42)	(284)	(-120)	(20,166)	(20,165)
Oct	(2,842)	(4,586)	(-586)	(218)	(-34)	(16)	(-6)	(3,055)	(3,055)
Nov	(5,650)	(6,977)	(757)	(-32)	(-104)	(93)	(-1)	(5,617)	(5,616)
Dec	(-12,102)	(-32,117)	(-585)	(-978)	(-354)	(-654)	(3)	(-13,077)	(-13,084)
2019 - Jan	(-1,757)	(37,528)	(216)	(-520)	(-44)	(-743)	(51)	(-2,226)	(-2,226)
Feb	(10,031)	(4,353)	(-415)	(33)	(-19)	(31)	(53)	(10,117)	(10,117)

Table 4

Access to data: <u>TCCE0175</u>

General government debt: by instrument

	Currency a	ind deposits					her lities		General Gov	vernment debt	
		of which: Post Office funds	Short-term securities	Medium and long-term securities	MFI loans		of which: connected with EFSF loans		In foreign currency	of which: At medium and	long terms of which: variable rate
		I	l	I	l		l	I		l	
2017	172,260	14,323	106,563	1,806,786	136,135	47,267	33,893	2,269,010	3,093	1,978,893	386,13
2018	(179,390)	(14,124)	(107,395)	(1,856,026)	(131,565)	(47,582)	(33,893)	(2,321,957)	(3,180)	(2,024,106)	(392,330
2017 - Mar	175,203	15,494	114,290	1,798,374	133,109	45,797	33,893	2,266,773	3,405	1,965,785	418,25
Apr	176,311	15,476	114,819	1,806,805	133,239	45,982	33,893	2,277,157	3,366	1,974,556	405,62
May	177,563	16,017	115,479	1,813,449	132,963	46,691	33,893	2,286,145	3,300	1,981,604	421,21
June	181,113	14,986	115,719	1,813,044	138,360	47,397	33,893	2,295,634	3,214	1,985,637	413,418
July	181,030	15,089	115,972	1,833,444	136,469	47,570	33,893	2,314,486	3,151	2,005,530	415,59
Aug	182,892	15,064	115,920	1,810,445	136,515	47,432	33,893	2,293,203	3,127	1,982,760	417,27
Sept	185,061	14,618	115,163	1,813,050	137,283	47,197	33,893	2,297,755	3,140	1,985,981	404,25
Oct	184,135	14,977	114,312	1,822,152	135,550	46,489	33,893	2,302,638	3,168	1,994,289	394,14
Nov	. 183,714	14,457	113,319	1,808,302	136,144	46,393	33,893	2,287,872	3,134	1,980,621	386,89
Dec	. 172,260	14,323	106,563	1,806,786	136,135	47,267	33,893	2,269,010	3,093	1,978,893	386,13
2018 - Jan	. (179,085)	(14,706)	(112,869)	(1,819,163)	(133,934)	(47,301)	(33,893)	(2,292,353)	(3,001)	(1,989,341)	(389,471
Feb	. (178,228)	(14,398)	(112,824)	(1,821,125)	(134,491)	(46,948)	(33,893)	(2,293,616)	(3,065)	(1,991,895)	(394,743
Mar	. (180,656)	(14,208)	(112,826)	(1,835,053)	(134,526)	(46,816)	(33,893)	(2,309,877)	(3,019)	(2,006,168)	(398,321
Apr	(178,356)	(14,107)	(112,822)	(1,847,110)	(134,915)	(46,921)	(33,893)	(2,320,124)	(3,053)	(2,019,427)	(390,783
May	. (177,548)	(13,562)	(112,704)	(1,861,984)	(135,020)	(47,029)	(33,893)	(2,334,285)	(3,126)	(2,034,169)	(404,670
June	. (175,170)	(13,836)	(113,438)	(1,857,638)	(136,275)	(47,849)	(33,893)	(2,330,370)	(3,122)	(2,030,536)	(408,582
July	. (180,768)	(13,617)	(113,234)	(1,876,502)	(132,095)	(46,658)	(33,893)	(2,349,256)	(3,103)	(2,045,686)	(412,726
Aug	. (178,402)	(14,017)	(112,648)	(1,863,388)	(132,254)	(46,684)	(33,893)	(2,333,376)	(3,116)	(2,032,807)	(414,389
Sept	(177,305)	(13,376)	(112,804)	(1,868,976)	(132,541)	(46,604)	(33,893)	(2,338,229)	(3,136)	(2,038,753)	(402,885
Oct	. (176,109)	(13,580)	(112,800)	(1,874,478)	(131,951)	(45,922)	(33,893)	(2,341,260)	(3,176)	(2,043,836)	(401,058
Nov	. (176,281)	(13,036)	(113,268)	(1,882,059)	(132,800)	(46,924)	(33,893)	(2,351,331)	(3,172)	(2,051,667)	(395,118
Dec	(179,390)	(14,124)	(107,395)	(1,856,026)	(131,565)	(47,582)	(33,893)	(2,321,957)	(3,180)	(2,024,106)	(392,330
2019 - Jan	. (184,761)	(14,454)	(115,435)	(1,885,212)	(131,087)	(47,001)	(33,893)	(2,363,496)	(3,174)	(2,053,226)	(394,282
Feb	. (181,184)	(14.411)	(115.324)	(1,889,526)	(130.753)	(46,898)	(33.893)	(2,363,685)	(3.220)	(2,057,579)	(399,325

Table 5
Access to data:
TCCE0200

General government debt: by holding sector

	Bank	of Italy			Other r	esident nstitutions	Other re	esidents	Non re	sidents	General
		of which:		of which:		of which:		of which:		of which:	government debt
		Securities		Securities		Securities		Securities		Securities	
	I			I							
2017	367,824	363,272	600,011	333,522	437,819	428,949	130,911	106,596	732,446	681,010	2,269,010
2018	(401,513)	(396,872)	(654,013)	(384,082)	(455,182)	(445,938)	(129,357)	(106,646)	(681,892)	(629,882)	(2,321,957)
2017 - Mar	301,729	297,279	664,534	398,001	459,273	451,232	126,326	103,225	714,912	662,928	2,266,773
Apr	309,791	305,337	667,352	400,314	452,871	444,646	128,771	104,795	718,371	666,532	2,277,157
May	317,494	313,031	659,651	392,581	450,130	441,196	142,381	117,438	716,489	664,683	2,286,145
June	324,933	320,458	645,788	369,603	445,757	436,116	149,027	124,537	730,129	678,048	2,295,634
July	333,013	328,517	649,543	375,377	436,031	426,217	157,008	132,391	738,891	686,912	2,314,486
Aug	338,579	334,083	649,592	373,263	431,783	422,108	153,518	129,151	719,732	667,760	2,293,203
Sept	346,094	341,589	647,924	369,781	442,716	433,276	142,437	116,933	718,584	666,635	2,297,755
Oct	353,778	349,258	630,900	355,681	456,123	447,391	123,599	97,670	738,238	686,464	2,302,638
Nov	361,341	356,805	617,826	342,798	470,619	461,983	99,077	72,651	739,010	687,385	2,287,872
Dec	367,824	363,272	600,011	333,522	437,819	428,949	130,911	106,596	732,446	681,010	2,269,010
2018 - Jan	(370,395)	(365,843)	(609,613)	(339,523)	(443,516)	(434,612)	(125,798)	(100,361)	(743,031)	(691,694)	(2,292,353)
Feb	(372,457)	(367,888)	(613,006)	(342,355)	(438,857)	(430,305)	(128,440)	(104,547)	(740,856)	(688,854)	(2,293,616)
Mar	(375,324)	(370,743)	(614,380)	(341,386)	(444,513)	(436,094)	(111,127)	(87,026)	(764,534)	(712,630)	(2,309,877)
Apr	(378,133)	(373,551)	(616,252)	(345,343)	(430,664)	(422,140)	(120,169)	(96,754)	(774,905)	(722,143)	(2,320,124)
May	(381,211)	(376,619)	(643,717)	(373,381)	(453,251)	(444,619)	(104,834)	(81,554)	(751,273)	(698,515)	(2,334,285)
June	(384,838)	(380,244)	(657,228)	(387,486)	(453,868)	(444,416)	(117,820)	(94,577)	(716,616)	(664,354)	(2,330,370)
July	(388,399)	(383,799)	(663,066)	(392,228)	(457,292)	(449,032)	(115,824)	(92,214)	(724,674)	(672,464)	(2,349,256)
Aug	(391,193)	(386,591)	(661,820)	(393,820)	(455,675)	(447,387)	(115,811)	(91,684)	(708,878)	(656,554)	(2,333,376)
Sept	(394,626)	(390,014)	(662,305)	(395,216)	(451,714)	(443,507)	(121,127)	(96,820)	(708,458)	(656,223)	(2,338,229)
Oct	(396,650)	(392,021)	(665,695)	(400,917)	(439,233)	(431,709)	(135,589)	(110,749)	(704,093)	(651,883)	(2,341,260)
Nov	(398,886)	(394,249)	(666,843)	(401,887)	(458,841)	(450,314)	(127,391)	(101,716)	(699,371)	(647,161)	(2,351,331)
Dec	(401,513)	(396,872)	(654,013)	(384,082)	(455,182)	(445,938)	(129,357)	(106,646)	(681,892)	(629,882)	(2,321,957)
2019 - Jan	(404,148)	(399,506)	(665,331)	(393,578)	(479,510)	(470,848)	(111,695)	(85,940)	(702,813)	(650,776)	(2,363,496)
Feb	(404,883)	(400,228)									(2,363,685)

Table 6

Access to data: <u>TCCE0225</u>

General government debt: by subsector

			C	entral government			Lo	cal
				(Consolidated debt			
		Unconsolidated debt	Consolidating items		of wh	ich:	Unconsolidated debt	Consolidating items
					Securities	MFI loans		
		!	ı	ı	1		I	
2017 .		2,189,851	9,566	2,180,286	1,897,970	69,582	129,369	40,779
2018 .		(2,245,888)	(10,818)	(2,235,070)	(1,949,232)	(66,081)	(126,096)	(39,335
2017 -	· Mar	2,184,487	9,805	2,174,682	1,896,356	63,832	134,037	42,194
	Apr	2,194,203	9,712	2,184,491	1,905,363	63,449	134,470	42,102
	May	2,203,208	9,822	2,193,387	1,912,784	62,900	134,479	42,009
	June	2,214,633	9,694	2,204,939	1,913,095	69,864	131,917	41,527
	July	2,234,164	9,871	2,224,293	1,933,807	68,648	131,468	41,545
	Aug	2,212,999	9,841	2,203,159	1,910,785	68,744	131,406	41,546
	Sept	2,217,548	9,833	2,207,715	1,912,627	69,365	131,388	41,548
	Oct	2,222,569	9,554	2,213,016	1,920,925	68,174	130,897	41,46
	Nov	2,207,275	9,410	2,197,865	1,906,185	68,329	131,223	41,33
	Dec	2,189,851	9,566	2,180,286	1,897,970	69,582	129,369	40,779
018 -	Jan	(2,212,609)	(9,488)	(2,203,121)	(1,916,710)	(67,199)	(129,899)	(40,800
	Feb	(2,213,711)	(9,481)	(2,204,231)	(1,918,647)	(67,371)	(129,855)	(40,689
	Mar	(2,230,059)	(9,456)	(2,220,603)	(1,932,618)	(67,307)	(129,727)	(40,638
	Apr	(2,240,026)	(9,455)	(2,230,570)	(1,944,704)	(67,672)	(129,889)	(40,570
	May	(2,254,740)	(9,707)	(2,245,033)	(1,959,581)	(68,028)	(129,461)	(40,474
	June	(2,251,412)	(10,657)	(2,240,754)	(1,956,251)	(68,481)	(129,435)	(40,055
	July	(2,272,361)	(10,720)	(2,261,642)	(1,974,985)	(66,362)	(127,437)	(40,066
	Aug	(2,256,315)	(10,728)	(2,245,587)	(1,961,315)	(66,395)	(127,607)	(40,067
	Sept	(2,261,240)	(10,693)	(2,250,547)	(1,967,100)	(66,495)	(127,614)	(40,061
	Oct	(2,264,072)	(10,707)	(2,253,365)	(1,972,632)	(65,909)	(127,751)	(39,980
	Nov	(2,274,188)	(10,719)	(2,263,470)	(1,980,784)	(66,666)	(127,583)	(39,844
	Dec	(2,245,888)	(10,818)	(2,235,070)	(1,949,232)	(66,081)	(126,096)	(39,335
019 -	Jan	(2,287,942)	(10,865)	(2,277,078)	(1,986,501)	(66,297)	(125,588)	(39,346
	Feb	(2,288,055)	(10,874)	(2,277,181)	(1,990,723)	(65,882)	(125,497)	(39,222

Table 6

Access to data: <u>TCCE0225</u>

	government			Social security institutions		
	Consolidated debt		II	On a self-deffere flagge		General government debt
	of wh		Unconsolidated debt	Consolidating items	Consolidated debt	
	Securities	MFI loans				
88,590	15,378	66,435	134	-	134	2,269,010
(86,761)	(14,189)	(65,398)	(126)	()	(126)	(2,321,957)
91,844	16,308	69,044	248		248	2,266,773
92,368	16,261	69,519	297		297	2,277,157
92,470	16,144	69,797	288		288	2,286,145
90,390	15,668	68,202	305		305	2,295,634
89,923	15,609	67,582	270		270	2,314,486
89,860	15,580	67,608	184		184	2,293,203
89,840	15,586	67,749	200		200	2,297,755
89,431	15,538	67,220	192		192	2,302,638
89,889	15,436	67,726	118		118	2,287,872
88,590	15,378	66,435	134		134	2,269,010
(89,099)	(15,323)	(66,629)	(132)	()	(132)	(2,292,353)
(89,166)	(15,302)	(66,943)	(219)	()	(219)	(2,293,616)
(89,089)	(15,262)	(67,045)	(186)	()	(186)	(2,309,877)
(89,319)	(15,228)	(67,049)	(235)	()	(235)	(2,320,124)
(88,987)	(15,107)	(66,764)	(265)	()	(265)	(2,334,285)
(89,381)	(14,825)	(67,581)	(235)	()	(235)	(2,330,370)
(87,372)	(14,751)	(65,529)	(243)	()	(243)	(2,349,256)
(87,540)	(14,721)	(65,658)	(249)	()	(249)	(2,333,376)
(87,553)	(14,680)	(65,943)	(129)	()	(129)	(2,338,229)
(87,771)	(14,646)	(65,958)	(124)	()	(124)	(2,341,260)
(87,740)	(14,543)	(66,052)	(122)	()	(122)	(2,351,331)
(86,761)	(14,189)	(65,398)	(126)	()	(126)	(2,321,957)
(86,242)	(14,146)	(64,655)	(177)	()	(177)	(2,363,496)
(86,275)	(14,126)	(64,685)	(230)	()	(230)	(2,363,685)

Table 7

Access to data: <u>TCCE0325</u>

General government debt: by residual maturity

(millions of euros, years)

	Debt with residual	Debt with resi		Debt with resi over 5			General
	maturity up to		of which:		of which:	Average residual maturity	government debt
			variable rate		variable rate		
2017	485,171	734,615	144,949	1,049,224	209,682	7.4	2,269,010
2018	(507,183)	(778,431)	(172,694)	(1,036,343)	(188,718)	(7.3)	(2,321,957)
2017 - Mar	529,377	695,007	142,880	1,042,389	201,346	7.3	2,266,773
Apr	528,101	715,443	128,965	1,033,613	205,542	7.3	2,277,157
May	517,578	717,846	135,972	1,050,721	214,298	7.3	2,286,145
June	513,043	726,022	153,583	1,056,570	201,677	7.4	2,295,634
July	511,488	732,189	153,438	1,070,809	204,490	7.4	2,314,486
Aug	503,231	714,825	153,428	1,075,147	206,194	7.4	2,293,203
Sept	499,065	748,922	143,210	1,049,768	208,517	7.4	2,297,755
Oct	494,748	746,497	142,170	1,061,392	211,867	7.4	2,302,638
Nov	470,164	756,458	130,172	1,061,251	223,829	7.4	2,287,872
Dec	485,171	734,615	144,949	1,049,224	209,682	7.4	2,269,010
2018 - Jan	(482,090)	(745,146)	(145,943)	(1,065,117)	(212,030)	(7.4)	(2,292,353)
Feb	(482,648)	(729,882)	(147,159)	(1,081,086)	(216,032)	(7.5)	(2,293,616)
Mar	(493,487)	(734,283)	(146,835)	(1,082,108)	(221,231)	(7.4)	(2,309,877)
Apr	(488,496)	(744,120)	(156,100)	(1,087,508)	(216,426)	(7.4)	(2,320,124)
May	(502,795)	(755,889)	(168,132)	(1,075,600)	(217,277)	(7.4)	(2,334,285)
June	(489,915)	(760,717)	(169,020)	(1,079,738)	(220,238)	(7.3)	(2,330,370)
July	(494,531)	(780,956)	(183,644)	(1,073,770)	(208,623)	(7.3)	(2,349,256)
Aug	(483,671)	(793,602)	(182,366)	(1,056,103)	(210,535)	(7.3)	(2,333,376)
Sept	(509,036)	(776,443)	(181,302)	(1,052,751)	(192,398)	(7.3)	(2,338,229)
Oct	(520,503)	(772,479)	(177,281)	(1,048,278)	(194,851)	(7.3)	(2,341,260)
Nov	(524,748)	(790,074)	(175,210)	(1,036,510)	(188,945)	(7.2)	(2,351,331)
Dec	(507,183)	(778,431)	(172,694)	(1,036,343)	(188,718)	(7.3)	(2,321,957)
2019 - Jan	(519,560)	(789,015)	(172,592)	(1,054,922)	(190,794)	(7.2)	(2,363,496)
Feb	(515,758)	(789,769)	(188,293)	(1,058,158)	(180,157)	(7.3)	(2,363,685)

Table 8
Access to data:
TCCE0350

General government debt: by original maturity, instrument, currency of denomination and residence of the creditors

(minoris of euros)														
	2017	2018	2018 Mar.	2018 Apr.	2018 May	2018 June	2018 July	2018 Aug.	2018 Sept.	2018 Oct.	2018 Nov.	2018 Dec.	2019 Jan.	2019 Feb.
General government debt	2,269,010	(2,321,957)	(2,309,877)	(2,320,124)	(2,334,285)	(2,330,370)	(2,349,256)	(2,333,376)	(2,338,229)	(2,341,260)	(2,351,331)	(2,321,957)	(2,363,496)	(2,363,685)
By maturity														
Short-term by original maturity	290,117	(297,851)	(303,710)	(300,697)	(300,116)	(299,834)	(303,571)	(300,569)	(299,476)	(297,423)	(299,665)	(297,851)	(310,270)	(306,106)
Currency and deposits	171,694	(178,901)	(180,100)	(177,803)	(176,997)	(174,621)	(180,221)	(177,858)	(176,763)	(175,570)	(175,744)	(178,901)	(184,276)	(180,701)
Debt securities	106,563	(107,395)	(112,826)	(112,822)	(112,704)	(113,438)	(113,234)	(112,648)	(112,804)	(112,800)	(113,268)	(107,395)	(115,435)	(115,324)
MFI loans and other liabilities	11,861	(11,556)	(10,783)	(10,073)	(10,415)	(11,774)	(10,115)	(10,063)	(9,909)	(9,053)	(10,653)	(11,556)	(10,559)	(10,081)
Long-term by original maturity	1,978,893	(2,024,106)	(2,006,168)	(2,019,427)	(2,034,169)	(2,030,536)	(2,045,686)	(2,032,807)	(2,038,753)	(2,043,836)	(2,051,667)	(2,024,106)	(2,053,226)	(2,057,579)
With payment due in one year or less	195,054	(209,331)	(189,777)	(187,799)	(202,680)	(190,081)	(190,960)	(183,101)	(209,559)	(223,079)	(225,083)	(209,331)	(209,290)	(209,652)
Currency and deposits	39	(27)	(28)	(28)	(28)	(47)	(46)	(46)	(30)	(29)	(29)	(27)	(27)	(27)
Debt securities	183,134	(200,085)	(181,056)	(179,017)	(193,904)	(175,407)	(176,601)	(168,722)	(200,291)	(213,834)	(215,824)	(200,085)	(200,047)	(200,407)
MFI loans and other liabilities	11,881	(9,219)	(8,692)	(8,754)	(8,747)	(14,628)	(14,313)	(14,333)	(9,239)	(9,216)	(9,230)	(9,219)	(9,216)	(9,218)
With payment due in more than one year	1,783,839	(1,814,774)	(1,816,391)	(1,831,628)	(1,831,490)	(1,840,455)	(1,854,726)	(1,849,705)	(1,829,193)	(1,820,757)	(1,826,583)	(1,814,774)	(1,843,937)	(1,847,927)
Currency and deposits	527	(462)	(528)	(526)	(523)	(502)	(500)	(498)	(512)	(509)	(507)	(462)	(459)	(456)
Debt securities	1,623,652	(1,655,941)	(1,653,997)	(1,668,093)	(1,668,080)	(1,682,231)	(1,699,901)	(1,694,666)	(1,668,685)	(1,660,644)	(1,666,235)	(1,655,941)	(1,685,164)	(1,689,119)
MFI loans and other liabilities	159,660	(158,372)	(161,866)	(163,010)	(162,887)	(157,722)	(154,325)	(154,542)	(159,996)	(159,604)	(159,841)	(158,372)	(158,314)	(158,352)
By instrument														
Currency and deposits	172,260	(179,390)	(180,656)	(178,356)	(177,548)	(175,170)	(180,768)	(178,402)	(177,305)	(176,109)	(176,281)	(179,390)	(184,761)	(181,184)
Debt securities	1,913,348	(1,963,421)	(1,947,880)	(1,959,932)	(1,974,688)	(1,971,076)	(1,989,736)	(1,976,037)	(1,981,780)	(1,987,278)	(1,995,327)	(1,963,421)	(2,000,647)	(2,004,849)
MFI loans and other liabilities	183,402	(179,147)	(181,342)	(181,836)	(182,049)	(184,124)	(178,753)	(178,938)	(179,144)	(177,873)	(179,724)	(179,147)	(178,088)	(177,652)
By currency of denomination														
Domestic currency	2,265,917	(2,318,777)	(2,306,859)	(2,317,071)	(2,331,159)	(2,327,247)	(2,346,154)	(2,330,260)	(2,335,093)	(2,338,084)	(2,348,159)	(2,318,777)	(2,360,322)	(2,360,466)
Foreign currency	3,093	(3,180)	(3,019)	(3,053)	(3,126)	(3,122)	(3,103)	(3,116)	(3,136)	(3,176)	(3,172)	(3,180)	(3,174)	(3,220)
By residence of the creditor														
Domestic creditors	1,536,564	(1,640,065)	(1,545,344)	(1,545,219)	(1,583,012)	(1,613,754)	(1,624,582)	(1,624,498)	(1,629,771)	(1,637,167)	(1,651,960)	(1,640,065)	(1,660,683)	
Foreign creditors	732,446	(681,892)	(764,534)	(774,905)	(751,273)	(716,616)	(724,674)	(708,878)	(708,458)	(704,093)	(699,371)	(681,892)	(702,813)	

Table 9
Access to data:
TCCE0375

Central government debt: by original maturity, instrument, currency of denomination and residence of the creditors

(minoris or euros)										,				
	2017	2018	2018 Mar.	2018 Apr.	2018 May	2018 June	2018 July	2018 Aug.	2018 Sept.	2018 Oct.	2018 Nov.	2018 Dec.	2019 Jan.	2019 Feb.
Central government debt	2,189,851	(2,245,888)	(2,230,059)	(2,240,026)	(2,254,740)	(2,251,412)	(2,272,361)	(2,256,315)	(2,261,240)	(2,264,072)	(2,274,188)	(2,245,888)	(2,287,942)	(2,288,055)
By maturity														
Short-term by original maturity	285,267	(293,303)	(298,417)	(295,439)	(294,909)	(294,676)	(298,472)	(295,426)	(294,658)	(292,416)	(294,668)	(293,303)	(305,281)	(301,099)
Currency and deposits	171,694	(178,901)	(180,100)	(177,803)	(176,997)	(174,621)	(180,221)	(177,858)	(176,763)	(175,570)	(175,744)	(178,901)	(184,276)	(180,701)
Debt securities	106,595	(107,431)	(112,848)	(112,847)	(112,751)	(113,501)	(113,301)	(112,712)	(112,862)	(112,863)	(113,298)	(107,431)	(115,481)	(115,378)
MFI loans and other liabilities	6,978	(6,971)	(5,468)	(4,788)	(5,161)	(6,553)	(4,949)	(4,855)	(5,033)	(3,983)	(5,626)	(6,971)	(5,524)	(5,019)
Long-term by original maturity	1,904,585	(1,952,585)	(1,931,643)	(1,944,587)	(1,959,831)	(1,956,736)	(1,973,889)	(1,960,890)	(1,966,582)	(1,971,656)	(1,979,520)	(1,952,585)	(1,982,662)	(1,986,956)
With payment due in one year or less	189,719	(205,217)	(185,701)	(183,719)	(198,601)	(183,777)	(184,829)	(176,974)	(205,407)	(218,901)	(220,913)	(205,217)	(205,238)	(205,598)
Currency and deposits	39	(27)	(28)	(28)	(28)	(47)	(46)	(46)	(30)	(29)	(29)	(27)	(27)	(27)
Debt securities	182,541	(199,718)	(180,482)	(178,455)	(193,337)	(175,007)	(176,215)	(168,355)	(199,858)	(213,377)	(215,382)	(199,718)	(199,694)	(200,057)
MFI loans and other liabilities	7,139	(5,472)	(5,191)	(5,235)	(5,236)	(8,723)	(8,567)	(8,574)	(5,520)	(5,494)	(5,502)	(5,472)	(5,517)	(5,515)
With payment due in more than one year	1,714,865	(1,747,368)	(1,745,942)	(1,760,869)	(1,761,229)	(1,772,959)	(1,789,061)	(1,783,916)	(1,761,176)	(1,752,755)	(1,758,607)	(1,747,368)	(1,777,424)	(1,781,358)
Currency and deposits	527	(462)	(528)	(526)	(523)	(502)	(500)	(498)	(512)	(509)	(507)	(462)	(459)	(456)
Debt securities	1,618,400	(1,652,901)	(1,648,744)	(1,662,857)	(1,663,200)	(1,678,400)	(1,696,188)	(1,690,977)	(1,665,074)	(1,657,098)	(1,662,822)	(1,652,901)	(1,682,191)	(1,686,163)
MFI loans and other liabilities	95,938	(94,005)	(96,669)	(97,487)	(97,507)	(94,057)	(92,373)	(92,442)	(95,590)	(95,148)	(95,278)	(94,005)	(94,774)	(94,739)
By instrument														
Currency and deposits	172,260	(179,390)	(180,656)	(178,356)	(177,548)	(175,170)	(180,768)	(178,402)	(177,305)	(176,109)	(176,281)	(179,390)	(184,761)	(181,184)
Debt securities	1,907,536	(1,960,050)	(1,942,074)	(1,954,159)	(1,969,288)	(1,966,908)	(1,985,704)	(1,972,043)	(1,977,794)	(1,983,338)	(1,991,503)	(1,960,050)	(1,997,366)	(2,001,597)
MFI loans and other liabilities	110,055	(106,449)	(107,329)	(107,510)	(107,904)	(109,333)	(105,889)	(105,870)	(106,142)	(104,625)	(106,405)	(106,449)	(105,815)	(105,273)
By currency of denomination														
Domestic currency	2,186,843	(2,242,764)	(2,227,096)	(2,237,028)	(2,251,681)	(2,248,349)	(2,269,313)	(2,253,255)	(2,258,164)	(2,260,952)	(2,271,076)	(2,242,764)	(2,284,819)	(2,284,913)
Foreign currency	3,009	(3,124)	(2,963)	(2,998)	(3,059)	(3,063)	(3,048)	(3,060)	(3,076)	(3,120)	(3,112)	(3,124)	(3,123)	(3,141)
By residence of the creditor														
Domestic creditors	1,466,768	(1,572,146)	(1,474,914)	(1,474,495)	(1,512,793)	(1,543,350)	(1,556,211)	(1,555,951)	(1,561,130)	(1,568,345)	(1,583,147)	(1,572,146)	(1,593,291)	
Foreign creditors	723,083	(673,742)	(755,145)	(765,531)	(741,947)	(708,062)	(716,150)	(700,365)	(700,110)	(695,726)	(691,041)	(673,742)	(694,651)	

Table 10

Access to data: <u>TCCE0250</u>

Local government debt: by subsector and instrument

	Regions an	d autonomou	s provinces	Provinces	and metropo	litan cities		Municipalities	<u> </u>		
		of w	hich:		of w	hich:		of w	hich:	Other	Local government
		Securities	MFI		Securities	MFI		Securities	MFI	entities	debt
2017	 31,119	6,581	21,029	7,319	2,306	4,984	39,553	5,577	32,809	10,599	88,590
2018	 (31,565)	(6,196)	(21,925)	(6,887)	(2,136)	(4,722)	(37,682)	(5,124)	(31,438)	(10,627)	(86,761)
2017 - Mar	 30,855	6,559	20,576	7,503	2,449	5,027	41,526	5,962	34,537	11,959	91,844
Apr	 30,697	6,534	20,558	7,513	2,447	5,039	41,793	5,949	34,863	12,365	92,368
May	 30,584	6,446	20,575	7,498	2,435	5,038	42,004	5,936	35,103	12,384	92,470
June	 30,444	6,369	20,366	7,440	2,388	5,025	40,552	5,794	33,742	11,954	90,390
July	 30,203	6,360	20,231	7,386	2,372	4,982	40,255	5,767	33,396	12,079	89,923
Aug	 30,315	6,346	20,355	7,388	2,371	4,985	40,201	5,761	33,407	11,957	89,860
Sept	 30,483	6,341	20,433	7,364	2,366	4,972	40,279	5,734	33,562	11,714	89,840
Oct	 30,434	6,315	20,522	7,373	2,364	4,978	40,199	5,722	33,422	11,425	89,431
Nov	 30,807	6,242	20,989	7,303	2,350	4,921	40,289	5,710	33,547	11,490	89,889
Dec	 31,119	6,581	21,029	7,319	2,306	4,984	39,553	5,577	32,809	10,599	88,590
2018 - Jan	 (30,939)	(6,571)	(20,914)	(7,217)	(2,294)	(4,889)	(39,557)	(5,552)	(32,767)	(11,387)	(89,099)
Feb	 (30,895)	(6,565)	(20,897)	(7,183)	(2,293)	(4,861)	(39,849)	(5,546)	(33,141)	(11,239)	(89,166)
Mar	 (31,192)	(6,562)	(21,106)	(7,188)	(2,288)	(4,871)	(39,798)	(5,522)	(33,142)	(10,912)	(89,089)
Apr	 (31,090)	(6,550)	(21,014)	(7,191)	(2,286)	(4,876)	(40,040)	(5,509)	(33,374)	(10,999)	(89,319)
May	 (30,998)	(6,458)	(21,070)	(7,176)	(2,273)	(4,876)	(39,598)	(5,496)	(32,985)	(11,216)	(88,987)
June	 (31,477)	(6,381)	(21,618)	(7,165)	(2,221)	(4,916)	(39,504)	(5,354)	(33,056)	(11,235)	(89,381)
July	 (30,569)	(6,371)	(20,842)	(7,012)	(2,208)	(4,774)	(38,505)	(5,311)	(32,011)	(11,286)	(87,372)
Aug	 (30,541)	(6,358)	(20,843)	(7,014)	(2,205)	(4,780)	(38,703)	(5,304)	(32,229)	(11,283)	(87,540)
Sept	 (30,657)	(6,354)	(20,900)	(7,010)	(2,200)	(4,785)	(38,859)	(5,279)	(32,505)	(11,027)	(87,553)
Oct	 (30,685)	(6,342)	(20,976)	(6,981)	(2,199)	(4,755)	(38,921)	(5,267)	(32,511)	(11,185)	(87,771)
Nov	 (30,596)	(6,266)	(20,987)	(6,971)	(2,186)	(4,758)	(38,833)	(5,256)	(32,450)	(11,340)	(87,740)
Dec	 (31,565)	(6,196)	(21,925)	(6,887)	(2,136)	(4,722)	(37,682)	(5,124)	(31,438)	(10,627)	(86,761)
2019 - Jan	 (31,595)	(6,194)	(22,028)	(6,853)	(2,124)	(4,689)	(36,613)	(5,102)	(30,362)	(11,181)	(86,242)
Feb	 (31,530)	(6,188)	(22,026)	(6,853)	(2,124)	(4,688)	(36,747)	(5,097)	(30,535)	(11,144)	(86,275)

Table 11

Access to data: <u>TCCE0275</u>

Local government debt: by geographical area

	North-West	North-East	Centre	South	Islands	Local government debt	
2017	25,440	12,739	23,317	19,023	8,071	88,590	
2018	(24,653)	(11,783)	(23,225)	(19,158)	(7,942)	(86,761)	
2017 - Mar	26,947	13,297	23,361	19,819	8,420	91,844	
Apr	27,104	13,317	23,459	19,940	8,549	92,368	
May	27,063	13,325	23,539	20,014	8,529	92,470	
June	26,526	12,646	23,357	19,505	8,357	90,390	
July	26,380	12,594	23,107	19,498	8,345	89,923	
Aug	26,259	12,515	23,392	19,417	8,277	89,860	
Sept	26,364	12,516	23,313	19,411	8,236	89,840	
Oct	25,936	12,511	23,201	19,551	8,231	89,431	
Nov	26,258	12,449	23,369	19,512	8,300	89,889	
Dec	25,440	12,739	23,317	19,023	8,071	88,590	
2018 - Jan	(25,468)	(12,690)	(23,445)	(19,300)	(8,197)	(89,099)	
Feb	(25,463)	(12,588)	(23,405)	(19,517)	(8,194)	(89,166)	
Mar	(25,500)	(12,684)	(23,383)	(19,351)	(8,170)	(89,089)	
Apr	(25,526)	(12,720)	(23,270)	(19,538)	(8,265)	(89,319)	
May	(25,333)	(12,677)	(23,270)	(19,579)	(8,128)	(88,987)	
June	(25,687)	(12,546)	(23,385)	(19,601)	(8,161)	(89,381)	
July	(24,883)	(12,312)	(22,698)	(19,446)	(8,033)	(87,372)	
Aug	(24,958)	(12,266)	(22,675)	(19,533)	(8,109)	(87,540)	
Sept	(24,944)	(12,236)	(22,670)	(19,537)	(8,166)	(87,553)	
Oct	(25,013)	(12,266)	(22,826)	(19,462)	(8,204)	(87,771)	
Nov	(25,028)	(12,216)	(22,822)	(19,495)	(8,179)	(87,740)	
Dec	(24,653)	(11,783)	(23,225)	(19,158)	(7,942)	(86,761)	
2019 - Jan	(24,630)	(11,886)	(22,301)	(19,391)	(8,033)	(86,242)	
Feb	(24,509)	(11,803)	(22,418)	(19,449)	(8,096)	(86,275)	

Table 12

Access to data: TCCE0300

General government debt, deposits and other assets

			ı	Treasury's liquid balances								
		General government debt			of which: held with the Bank of Italy cluding Sinking fund) of which:		Sinking fund for the redemption	Investments	General government debt net of Treasury's liquid	Deposits held with resident MFIs net of liquidity	States (bilateral or	Contribution to ESM paid- in capital
					Treasury payments account	Other deposits	of government securities	liquidity	balances	transactions	through EFSF)	
2017		2,269,010	29,323	6,821	6,550	271	2	22,500	2,239,687	32,186	43,901	14,331
2017		2,209,010	29,323	0,021	0,330	271	2	22,300	2,239,007	32,100	43,901	14,551
2018		(2,321,957)	(35,078)	(31,992)	31,634	(358)	(87)	(3,000)	(2,286,879)	(31,367)	(43,901)	(14,331)
2017	- Mar.	2,266,773	54,589	18,280	17,903	377	149	36,160	2,212,184	32,582	43,901	14,331
	Apr.	2,277,157	58,463	22,964	22,613	352	149	35,350	2,218,693	33,872	43,901	14,331
	May	2,286,145	58,943	28,454	28,108	346	149	30,340	2,227,202	35,311	43,901	14,331
	June	2,295,634	52,640	16,341	16,000	341	149	36,150	2,242,993	35,308	43,901	14,331
	July	2,314,486	85,573	49,525	49,198	327	149	35,900	2,228,912	36,996	43,901	14,331
	Aug.	2,293,203	63,397	26,976	26,652	323	302	36,120	2,229,806	36,656	43,901	14,331
	Sept.	2,297,755	52,071	15,659	15,348	311	302	36,110	2,245,684	35,217	43,901	14,331
	Oct.	2,302,638	53,342	17,432	17,128	304	600	35,310	2,249,295	34,655	43,901	14,331
2018 -	Nov.	2,287,872	33,120	15,239	14,928	311	1	17,880	2,254,752	35,297	43,901	14,331
	Dec.	2,269,010	29,323	6,821	6,550	271	2	22,500	2,239,687	32,186	43,901	14,331
	- Jan.	(2,292,353)	(54,517)	(22,885)	22,628	(257)	(2)	(31,630)	(2,237,836)	(33,511)	(43,901)	(14,331)
	Feb.	(2,293,616)	(48,294)	(32,662)	32,381	(281)	(2)	(15,630)	(2,245,322)	(34,406)	(43,901)	(14,331)
	Mar.	(2,309,877)	(44,821)	(34,689)	34,404	(286)	(2)	(10,130)	(2,265,056)	(33,227)	(43,901)	(14,331)
	Apr.	(2,320,124)	(52,132)	(43,843)	43,487	(355)	(159)	(8,130)	(2,267,993)	(34,822)	(43,901)	(14,331)
	May	(2,334,285)	(57,564)	(49,081)	48,723	(357)	(353)	(8,130)	(2,276,721)	(35,876)	(43,901)	(14,331)
	June	(2,330,370)	(48,386)	(35,153)	34,788	(365)	(353)	(12,880)	(2,281,984)	(33,835)	(43,901)	(14,331)
	July	(2,349,256)	(79,965)	(64,124)	63,783	(341)	(461)	(15,380)	(2,269,291)	(35,145)	(43,901)	(14,331)
	Aug.	(2,333,376)	(65,064)	(48,202)	47,869	(334)	(461)	(16,400)	(2,268,312)	(34,773)	(43,901)	(14,331)
	Sept.	(2,338,229)	(49,631)	(27,169)	26,821	(348)	(461)	(22,000)	(2,288,598)	(33,556)	(43,901)	(14,331)
	Oct.	(2,341,260)	(48,661)	(24,780)	24,441	(339)	(461)	(23,420)	(2,292,599)	(33,707)	(43,901)	(14,331)
	Nov.	(2,351,331)	(51,940)	(29,881)	29,543	(338)	(709)	(21,350)	(2,299,391)	(33,143)	(43,901)	(14,331)
	Dec.	(2,321,957)	(35,078)	(31,992)	31,634	(358)	(87)	(3,000)	(2,286,879)	(31,367)	(43,901)	(14,331)
2019	- Jan.	(2,363,496)	(79,102)	(62,026)	61,666	(360)	(86)	(16,990)	(2,284,394)	(32,554)	(43,901)	(14,331)
	Feb.	(2,363,685)	(69,306)	(50,225)	49,881	(344)	(90)	(18,990)	(2,294,379)	(33,434)	(43,901)	(14,331)

Methodological appendix

General indications

This publication contains figures on the borrowing requirement and debt of general government and its subsectors (central government, local government and social security institutions).

The borrowing requirement does not coincide with the change in the debt mainly owing to the different ways in which Treasury's liquid balances (general government deposits held with the Bank of Italy and Treasury's investments of liquidity) are treated; in fact the borrowing requirement is obtained as the change in the debt net of Treasury's liquid balances. The borrowing requirement and the debt also differ as a consequence of the different accounting standards applied in calculating the two aggregates. In particular: a) in the borrowing requirement issues of securities apart from BOTs are valued net of issue discounts, whereas they are included in the debt at nominal value; and b) in the borrowing requirement liabilities denominated in foreign currencies are converted using the exchange rate obtaining at the transaction settlement date, whereas in the debt they are converted using the end-of-period exchange rate; c) in the borrowing requirement indexed securities are revalued at redemption, whereas for debt the revaluation is imputed periodically. The formation of the central government borrowing requirement includes transactions with other general government entities; consequently, the borrowing requirements of local government and the social security institutions corresponds exclusively to their additional financing needs with respect to those met by state transfers.

General government debt consists of all the sector's financial liabilities valued at their face value. It is consolidated between and within the subsectors. In other words it excludes liabilities that are assets, consisting of the same instruments, of entities belonging to general government, in line with the definition adopted for the European Economic and Monetary Union's excessive deficit procedure. The aggregate is calculated according to the methodological criteria established in European Council Regulation no. 479/2009 by summing the following categories of financial liabilities: currency and deposits; non-equity securities and loans. Loans from monetary financial institutions are allocated to the general government subsector the final borrower belongs to, i.e. that of the entity required to repay the loan and not that of the entity to which it is disbursed.

Table TCCE0100 provides information about the formation of the central government borrowing requirement, starting from the state budget balance calculated as the balance on a cash basis of current and capital items (except for changes in Treasury's liquid balances); borrowing transactions are thus excluded. The change in treasury accounts balance is calculated as difference between the central government borrowing requirement (calculated on the financing side), with the sign reversed, and the state budget balance. As a memorandum item the table shows the extraordinary revenues arising primarily in connection with privatizations.

Table TCCE0125 shows a breakdown of the general government borrowing requirement by instrument.

Table TCCE0155 shows the breakdown of the general government borrowing requirement by subsector.

Table TCCE0175 shows the breakdown of general government debt by instrument along the same lines as for the borrowing requirement. Securities are divided by maturity, with an indication of the variable rate component. The share of foreign currency debt is also shown.

Table TCCE0200 shows the distribution of general government debt among the following holding sectors: Bank of Italy, other resident monetary financial institutions, resident financial institutions, other residents and non-residents.

Table TCCE0225 shows the distribution of general government debt among the different subsectors. Both the unconsolidated and the consolidated debt of each sector are reported.

Tables TCCE0250 and TCCE0275 cover local government debt. They analyze the debt by subsector (regions and autonomous provinces, provinces, municipalities and other entities) and instrument and by geographical area (north-west, north-east, centre, south and islands).

Table TCCE0300 shows general government debt together with Treasury's liquid balances (deposits held with the Bank of Italy and Treasury liquidity investments), general government deposits held with resident monetary financial institutions (net of Treasury liquidity investments), loans granted to countries belonging to the Economic and Monetary Union (both bilaterally and via the European Financial Stability Facility) and the Italian contribution to the capital of the European Stability Mechanim. The table also shows the debt net of Treasury's liquid balances.

Table TCCE0325 shows the breakdown of general government debt by residual maturity, with an indication of the variable rate component; the average residual maturity of the debt is also shown (in years).

Tables TCCE0350 and TCCE0375 show, for general government and central government respectively, the breakdown of debt by original maturity, instrument, currency and holders' residence.

In addition to this supplement, the historical series are also available in the electronic Statistical Database (BDS) in the Statistics section of the Bank of Italy's website (infostat.bancaditalia.it/inquiry).

Notes to tables

The order of the tables in the following notes is based on their code numbers.

TCCE0100 - Formation of the central government borrowing requirement

FP.M.IT.S13.TS02.888.102.116.COV.EUR.FPBI - Tax collection accounts

The amounts shown under this heading are the changes in the balance of taxes paid to the Treasury using the single mandate procedure and waiting to be allocated, with reference to central government taxes, Irap due to the regions and social security contributions due to INPS. A negative value indicates that the total amount allocated during the month exceeded the taxes and contributions actually paid to the Treasury and vice versa.

FP.M.IT.S1311.DIS.888.102.116.COV.EUR.FPBI - Privatization receipts and other extraordinary revenue

The series includes receipts deriving from the privatization of public enterprises and some items of extraordinary revenue, such as extraordinary dividends paid by public enterprises (associated with the disposal of assets; so-called super dividends) and the proceeds of the sale of UMTS licences. It also includes proceeds from the reimbursement of the financial instruments issued by banks and subscribed by the Ministry of the Economy and Finance in the context of the measures to support the financial system (Laws 2/2009 and 135/2012).

FP.M.IT.S1311.FAB.SBI3.103.115.COV.EUR.FPBI - Central Government: financing of the gross borrowing requirement

Balance of the change in central government liabilities, excluding those that are assets of general government entities, and the change in Treasury's liquid balances. State transfers to other general government entities contribute to the formation of the central government borrowing requirement. The series includes liabilities connected with loans granted to countries belonging to the Economic and Monetary Union via the European Financial Stability Facility.

FP.M.IT.S1311.TS01.888.102.116.COV.EUR.FPBI - Central Government: balance of treasury account (deficit: -)

The difference between the central government borrowing requirement (calculated on the financing side), with the sign reversed, and the state budget balance. The series consists primarily of two components: i) the balance of treasury's receipt not yet accounted for in the state budget and payments accounted for in the state budget but not yet disbursed (with the exception of borrowing transactions); 2) the balance of receipts and payments that pass through the treasury accounts carried out by government entities other than the state.

FP.M.IT.SBI38.BS01.888.102.116.COV.EUR.FPBI - State budget: tax revenue

Tax revenue refers to the amounts allocated each month to the relevant chapters of the state budget. It should be noted that as of 1998, with the introduction of the unified tax payment form and the single mandate procedure, the time taxes are paid to the Treasury is not the same as the time they are allocated; in some cases amounts may be paid in one month and allocated in another. Tax revenue is not adjusted for tax refunds (included in the budget under payments) and includes VAT accruing to the European Union. The monthly figures are consistent with those published by the Ministry for the Economy and Finance in "Conto riassuntivo del Tesoro", except that they are net of accounting transactions with the following regions: Sicily, Sardinia, since 2009 Friuli-Venezia Giulia and since 2012 Trentino-Alto Adige and autonomous provinces of Trento and Bolzano.

FP.M.IT.SBI38.BS07.888.102.116.COV.EUR.FPBI - State budget: balance between revenue and expenditure (deficit: -)

Balance on a cash basis of state budget current and capital items (except for changes in Treasury's liquid balances); the state budget balance excludes borrowing transactions.

TCCE0125 - Financing of the general government borrowing requirement: by instrument

FP.M.IT.S13.F2.SBI3.103.115.COV.EUR.FPBI - General Government: currency and deposits (liabilities) in domestic currency - changes

Changes in Post Office funds, coins in circulation and deposits held with the Treasury by entities outside general government. As of December 2003, following the exclusion of Cassa Depositi e Prestiti from general government, Post Office funds include only the part pertaining to Ministry for the Economy and Finance.

FP.M.IT.S13.F22OP.SBI51.103.115.COV.EUR.FPBI - General Government:investments of liquid assets - changes

The change in the amounts of operations on behalf of the Treasury (OPTES) involving the investment of Treasury funds with the banking system (Decree of the Ministry for the Economy and Finance 25391, 25 october 2011). These operations are carried out by way of auctions or bilateral negotiation.

FP.M.IT.S13.F2BI1.S12BI19.103.115.COV.EUR.FPBI - General Government: Change in Treasury's liquid balances

The change in the Treasury payments account (Law 483/1993 and Ministerial Decree of 19.09.2005), the sinking fund for the redemption of government securities (Law 432/1993 as amended by Decree Law 436/1994, reiterated several times and ratified by Law 110/1996), other deposits held with the Bank of Italy including time deposits, operations on behalf of the Treasury (OPTES) involving the investment of Treasury funds with the banking system (Decree of the Ministry for the Economy and Finance 25391, 25 october 2011) and, until November 1994, the Treasury's current account with the Bank of Italy and of the provisional account (Law 483/1993).

FP.M.IT.S13.F2PO.SBI3.103.115.COV.EUR.FPBI - General Government:post office funds - changes

Change in Post Office funds. As of December 2003, following the exclusion of Cassa Depositi e Prestiti from general government, Post Office funds include only the part pertaining to Ministry for the Economy and Finance.

FP.M.IT.S13.F31.SBI3.103.115.COV.EUR.FPBI - General Government:short-term securities - net issues

Net issues of securities with an initial maturity equal to or less than one year made by general government and not subscribed by general government entities. Gross issues are valued net of issue discounts, except for BOTs, which are included at nominal value; redemptions are included at nominal value, except for commercial paper for which the net proceeds at issuanceare included. For securities denominated in foreign currencies, the conversion is made using the exchange rate obtaining on the issue/redemption date; account is also taken of possible operations of cross currency swaps.

FP.M.IT.S13.F32.SBI3.103.115.COV.EUR.FPBI - General Government:medium and long-term securities - net issues

Net issues of securities with an initial maturity of more than one year made by general government and not subscribed by general government entities. Gross issues are valued net of issue discounts; redemptions are included at nominal value, except for CTZs, for which the net proceeds at issuance are included. For securities denominated in foreign currencies, the conversion is made using the exchange rate obtaining on the issue/redemption date; account is also taken of possible operations of cross currency swaps. The series also includes securities issued for the settlement of past debts, those issued by former autonomous government agencies to be redeemed by the state, those issued in December 1993 to establish the Treasury payments account at the Bank of Italy pursuant to Law 483/1993 and those issued in November 1994 to consolidate the suspense account referred to in the Ministerial Decree of 15.11.1994 (76.206 trillion lire); the latter securities, initially held in the Bank of Italy's portfolio, were the subject of a bond conversion transaction in December 2002. Following the decisions of Eurostat announced on 23 May 2005, the series includes securities issued by Infrastrutture S.p.A. to finance the construction of high-speed railway infrastructure.

FP.M.IT.S13.F4.SBI2.103.115.COV.EUR.FPBI - General Government: other financing - changes

The change in liabilities other than currency and deposits, securities and IMF loans. This item mainly includes the

change in liabilities associated with: securitization transactions (for the part considered to be loan according to European statistics rules); public-private partnership (PPP); loans granted to countries belonging to the Economic and Monetary Union via the European Financial Stability Facility; assignments without recourse to non-bank financial intermediaries (following Eurostat's decision of 31 July 2012). As of December 2003, following the exclusion of Cassa depositi e prestiti S.p.A. from general government, up to August 2006 (when the Cassa depositi e prestiti has been included in the IFM sector), the series includes the loans disbursed by Cassa depositi e prestiti S.p.A. to general government (the specific-purpose loans are included net of the part not yet disbursed by Cassa Depositi e Prestiti S.p.A. and reported in the deposits in the supervisory reports).

FP.M.IT.S13.F4.SBI51.103.115.COV.EUR.FPBI - General Government: net disbursements of loans by other monetary financial institutions

Net disbursements of loans to general government by monetary financial institutions, the European Investment Bank and, as of September 2006 (when Cassa Depositi e Prestiti has been included in the IFM sector), Cassa Depositi e Prestiti S.p.A. (the specific-purpose loans are included net of the part not yet disbursed by Cassa Depositi e Prestiti S.p.A. and reported in the deposits in the supervisory reports). Loans denominated in foreign currencies are converted using the exchange rate obtaining on the transaction settlement date; account is also taken of possible operations of cross currency swaps. Following the decisions of Eurostat announced on 23 May 2005, the series includes loans disbursed to Infrastrutture S.p.A. to finance the construction of high-speed railway infrastructure.

FP.M.IT.S13.FAB.SBI3.103.115.COV.EUR.FPBI - General Government: financing of the gross borrowing requirement

Difference between the change in the general government financial liabilities (excluding those that are assets of general government entities) and the change in Treasury's liquid balances. The series includes liabilities connected with loans granted to countries belonging to the Economic and Monetary Union via the European Financial Stability Facility.

FP.M.IT.S13.MGD.SBI3.103.115.COV.EUR.FPBI - General Government:transactions in debt instruments

The change in general government financial liabilities, excluding those that are assets of general government entities.

TCCE0155 - Financing of the general government borrowing requirement: by subsector

FP.M.IT.S13.FAB.SBI3.103.115.COV.EUR.FPBI - General Government: financing of the gross borrowing requirement

Difference between the change in the general government financial liabilities (excluding those that are assets of general government entities) and the change in Treasury's liquid balances. The series includes liabilities connected with loans granted to countries belonging to the Economic and Monetary Union via the European Financial Stability Facility.

FP.M.IT.S1311.F3.SBI3.103.115.COV.EUR.FPBI - Central Government: securities - net issues

Net issues of securities made by central government and not subscribed by general government entities. Gross issues are valued net of issue, except for BOTs, which are included at nominal value; redemptions are included at nominal value, except for commercial paper and CTZs, for which the net proceeds at issuance are included. For securities denominated in foreign currencies, the conversion is made using the exchange rate obtaining on the issue/redemption date; account is also taken of possible operations of cross currency swaps. The series also includes securities issued for the settlement of past debts, those issued by former autonomous government agencies to be redeemed by the state, those issued in December 1993 to establish the Treasury payments account at the Bank of Italy pursuant to Law 483/1993 and those issued in November 1994 to consolidate the suspense account referred to in the Ministerial Decree of 15.11.1994 (76.206 trillion lire); the latter securities, initially held in the Bank of Italy's portfolio, were the subject of a bond conversion transaction in December 2002. Following the decisions of Eurostat announced on 23 May 2005, the series includes securities issued by Infrastrutture S.p.A. to finance the construction

of high-speed railway infrastructure.

FP.M.IT.S1311.F4.SBI51.103.115.COV.EUR.FPBI - Central Government: net disbursements of loans by other monetary financial institutions

Net disbursements of loans by monetary financial institutions, the European Investment Bank and, as of September 2006 (when the Cassa depositi e prestiti has been included in the IFM sector), Cassa Depositi e Prestiti S.p.A (the specific-purpose loans are included net of the part not yet disbursed by Cassa Depositi e Prestiti S.p.A. and reported in the deposits in the supervisory reports), to be redeemed by central government. Loans denominated in foreign currencies are converted using the exchange rate obtaining on the transaction settlement date; account is also taken of possible operations of cross currency swaps. Following the decisions of Eurostat announced on 23 May 2005, the series includes loans disbursed to Infrastrutture S.p.A. to finance the construction of high-speed railway infrastructure.

FP.M.IT.S1311.FAB.SBI3.103.115.COV.EUR.FPBI - Central Government: financing of the gross borrowing requirement

Balance of the change in central government liabilities, excluding those that are assets of general government entities, and the change in Treasury's liquid balances. State transfers to other general government entities contribute to the formation of the central government borrowing requirement. The series includes liabilities connected with loans granted to countries belonging to the Economic and Monetary Union via the European Financial Stability Facility.

FP.M.IT.S1313.F3.SBI3.103.115.COV.EUR.FPBI - Local Government: securities - net issues

Net issues of securities made by local government and not subscribed by general government entities. Gross issues are valued net of issue discounts; redemptions are included at nominal value. For securities denominated in foreign currencies, the conversion is made using the exchange rate obtaining on the issue/redemption date; account is also taken of possible operations of cross currency swaps.

FP.M.IT.S1313.F4.SBI51.103.115.COV.EUR.FPBI - Local Government: net disbursements of loans by other monetary financial institutions

Net disbursements of loans by monetary financial institutions, the European Investment Bank and, as of September 2006 (when the Cassa depositi e prestiti has been included in the IFM sector), Cassa Depositi e Prestiti S.p.A. (the specific-purpose loans are included net of the part not yet disbursed by Cassa Depositi e Prestiti S.p.A. and reported in the deposits in the supervisory reports) to be redeemed by local government. Loans denominated in foreign currencies are converted using the exchange rate obtaining on the transaction settlement date; account is also taken of possible operations of cross currency swaps.

FP.M.IT.S1313.FAB.SBI3.103.115.COV.EUR.FPBI - Local Government: financing of the additional gross borrowing requirements after consolidation

Change in local government liabilities, excluding those that are assets of general government entities. It reflects exclusively the need for additional financing with respect to that provided by state transfers.

FP.M.IT.S1314.FAB.SBI3.103.115.COV.EUR.FPBI - Social security institutions: financing of the additional gross borrowing requirement after consolidation

Change in social security institutions liabilities, excluding those that are assets of general government entities. It reflects exclusively the need for additional financing with respect to provided by state transfers.

TCCE0175 - General government debt: by instrument

FP.M.IT.S13.F2.SBI3.101.112.FAV.EUR.EDP - General Government: currency and deposits (liabilities) in domestic currency Post Office funds, coins in circulation and deposits held with the Treasury by entities outside general government. As of December 2003, following the exclusion of Cassa Depositi e Prestiti from general government, Post Office funds

include only the part pertaining to Ministry for the Economy and Finance. This comprises ordinary and fixed-term post office savings certificates, and Post Office current accounts. Following the decisions of Eurostat announced on 23 May 2005, the series includes the prepayments of taxes by tax collection agencies (Decree Law 341/2003 ratified by Law 31/2004 and Decree Law 282/2004 ratified by Law 307/2004).

FP.M.IT.S13.F2PO.SBI3.101.112.FAV.EUR.EDP - General Government: post office funds

As of December 2003, following the exclusion of Cassa depositi e prestiti from general government, Post Office funds include only the part pertaining to Ministry for the Economy and Finance. This comprises ordinary and fixed-term post office savings certificates, and Post Office current accounts.

FP.M.IT.S13.F31.SBI3.101.112.FAV.EUR.EDP - General Government: short-term securities

Securities with an initial maturity equal to or less than one year issued by general government and not subscribed by general government entities. The securities are included at nominal value. For securities denominated in foreign currencies, the conversion is made using the end-of- period exchange rate. Account is also taken of swaps.

FP.M.IT.S13.F32.SBI3.101.112.FAV.EUR.EDP - General Government: medium and long-term securities

Securities with an initial maturity of more than one year issued by general government and not subscribed by general government entities. The securities are included at nominal value. For securities denominated in foreign currencies, the conversion is made using the end-of- period exchange rate. Account is also taken of swaps. The series also includes securities issued for the settlement of past debts, those issued by former autonomous government agencies to be redeemed by the state and those issued in December 1993 to establish the Treasury payments account at the Bank of Italy pursuant to Law 483/1993 and those issued in November 1994 to consolidate the suspense account referred to in the Ministerial Decree of 15.11.1994 (76.206 trillion lire); the latter securities, initially held in the Bank of Italy's portfolio, were the subject of a bond conversion transaction in December 2002. Following the decisions of Eurostat announced on 23 May 2005, the series includes securities issued by Infrastrutture S.p.A. to finance the construction of high-speed railway infrastructure.

FP.M.IT.S13.F4.SBI2.101.112.FAV.EUR.EDP - General Government: other liabilities

Liabilities to the Bank of Italy and the proceeds of securitizations for the part considered to be loans according to the criteria established by Eurostat. As of December 2003, following the exclusion of Cassa Depositi e Prestiti S.p.A. from general government, up to August 2006, the series includes the loans disbursed by Cassa Depositi e Prestiti S.p.A. to general government net of the part of the specific purpose loans not yet disbursed and included in the deposits in the supervisory reports. The series also includes liabilities connected with loans granted to countries belonging to the Economic and Monetary Union via the European Financial Stability Facility and following Eurostat's decision of 31 July 2012, as of December 1997, the series includes assignments without recourse to non-bank financial intermediaries.

FP.M.IT.S13.F4.SBI51.101.112.FAV.EUR.EDP - General Government: loans from other monetary financial institutions

Loans disbursed to general government by resident monetary financial institutions, the European Investment Bank and, as of September 2006, Cassa Depositi e Prestiti S.p.A.. Loans denominated in foreign currencies are converted using the end-of-period exchange rate. Following the decisions of Eurostat announced on 23 May 2005, the series includes loans raised by Infrastrutture S.p.A. to finance the construction of high-speed railway infrastructure, net of the part of the specific-purpose loans not yet disbursed by Cassa Depositi e Prestiti S.p.A. and included in the deposits in the supervisory reports.

FP.M.IT.S13.MGD.SBI3.101.112.FAV.EUR.EDP - General Government: gross debt

The sum of general government financial liabilities, excluding those that are assets of general government entities. The aggregate is calculated according to the methodological criteria established in European Council Regulation no. 479/2009.

FP.M.IT.S13.MGD01.SBI3.101.112.FAV.EUR.EDP - General Government: gross debt with initial maturity > 1 year

The sum of general government financial liabilities with initial maturity of more than one year, excluding those that are assets of general government entities. The aggregate is calculated according to the methodological criteria established in European Council Regulation no. 479/2009.

FP.M.IT.S13.MGD02.SBI3.101.112.FAV.EUR.EDP - General Government: other variable interest rate instruments with initial maturity over 1 year

The sum of general government variable rate financial liabilities with initial maturity of more than one year, excluding those that are assets of general government entities. The aggregate is calculated according to the methodological criteria established in European Council Regulation no. 479/2009.

FP.M.IT.S13.MGD04.SBI3.101.112.FAV.EUR.EDP - General Government: gross debt denominated in foreign currencies

The sum of general government financial liabilities denominated in foreign currency, excluding those that are assets of entities belonging to the same sector. The aggregate is calculated in accordance with the methods laid down in Council Regulation (EC) No. 479/2009.

FP.M.IT.S1311.F4.S2BI15.101.112.FAV.EUR.EDP - Central Government: liabilities connected with medium and long-term loans in domestic currency from European Financial Stability Facility (EFSF)

Liabilities connected with loans granted to countries belonging to the Economic and Monetary Union via the European Financial Stability Facility.

TCCE0200 - General government debt: by holding sector

FP.M.IT.S13.F3.S121.101.112.FAV.EUR.EDP - General Government: securities held by Central bank

The share of securities issued by general government held by the Bank of Italy. The series includes the securities acquired by the Bank of Italy under the Securities market programme (SMP) and the Public sector purchase programme (PSPP).

FP.M.IT.S13.F3.S12BI1.101.112.FAV.EUR.EDP - General Government: securities held by other monetary financial institutions

The share of securities issued by general government held by other monetary financial institutions.

FP.M.IT.S13.F3.S12BI2.101.112.FAV.EUR.EDP - General Government: securities held by other financial institutions. The share of securities issued by general government held by other financial institutions.

FP.M.IT.S13.F3.S2.101.112.FAV.EUR.EDP - General Government: securities held by non-residents

The share of general government securities held by non-residents. The aggregate is partly estimated on the basis of information contained in the Balance of payment report. As of December 2008, the data are collected on a security-by-security basis, at nominal value and include securities subscribed by the Eurosystem, apart from those held by the Bank of Italy, under the Securities market programme (SMP) and the Public sector purchase programme (PSPP).

FP.M.IT.S13.F3.SBI1.101.112.FAV.EUR.EDP - General Government: securities held by other residents

The share of general government securities held by other residents not belonging to general government. The aggregate is calculated as a residual.

FP.M.IT.S13.MGD.S121.101.112.FAV.EUR.EDP - General Government: gross debt held by Central bank

The share of general government financial liabilities held by the Bank of Italy. The aggregate is calculated according to the methodological criteria established in European Council Regulation no. 479/2009.

FP.M.IT.S13.MGD.S12BI1.101.112.FAV.EUR.EDP - General Government: gross debt held by other monetary financial institutions

The share of general government financial liabilities held by other monetary financial institutions. The aggregate is calculated according to the methodological criteria established in European Council Regulation no.479/2009.

FP.M.IT.S13.MGD.S12BI2.101.112.FAV.EUR.EDP - General Government: gross debt held by other financial institutions

The share of general government financial liabilities held by other financial institutions. The aggregate is calculated according to the methodological criteria established in European Council Regulation no. 479/2009.

FP.M.IT.S13.MGD.S2.101.112.FAV.EUR.EDP - General Government: gross debt held by non-residents

The share of general government financial liabilities held by non-residents. The aggregate is partly estimated on the basis of information contained in reports for the calculation of the Balance of payment; it includes liabilities connected with loans granted to countries belonging to EMU via the European Financial Stability Facility. The aggregate is calculated according to the methodological criteria established in European Council Regulation no. 479/2009. As of December 2008, the data are collected on a security-by- security basis, at nominal value and include securities subscribed by the Eurosystem, apart from those held by the Bank of Italy, under the Securities market programme (SMP) and the Public sector purchase programme (PSPP).

FP.M.IT.S13.MGD.SBI1.101.112.FAV.EUR.EDP - General Government: gross debt held by other residents

The share of general government financial liabilities held by other residents not belonging to general government. The aggregate is calculated as a residual according to the methodological criteria established in European Council Regulation no. 479/2009.

FP.M.IT.S13.MGD.SBI3.101.112.FAV.EUR.EDP - General Government: gross debt

The sum of general government financial liabilities, excluding those that are assets of general government entities. The aggregate is calculated according to the methodological criteria established in European Council Regulation no. 479/2009.

TCCE0225 - General government debt: by subsector

FP.M.IT.S13.MGD.SBI3.101.112.FAV.EUR.EDP - General Government: gross debt

The sum of general government financial liabilities, excluding those that are assets of general government entities. The aggregate is calculated according to the methodological criteria established in European Council Regulation no. 479/2009.

FP.M.IT.S1311.F3.SBI3.101.112.FAV.EUR.EDP - Central Government: securities

Securities issued by central government and not subscribed by general government entities. They are included at nominal value. For securities denominated in foreign currencies, the conversion is made using the end-of-period exchange rate. Account is also taken of swaps. The series also includes securities issued for the settlement of past debts, those issued by former autonomous government agencies to be redeemed by the state and those issued in December 1993 to establish the Treasury payments account at the Bank of Italy pursuant to Law 483/1993 and those issued in November 1994 to consolidate the suspense account referred to in the Ministerial Decree of 15.11.1994 (76.206 trillion lire); the latter securities, initially held in the Bank of Italy's portfolio, were the subject of a bond conversion transaction in December 2002. Following the decisions of Eurostat announced on 23 May 2005, the series includes securities issued by Infrastrutture S.p.A. to finance the construction of high-speed railway infrastructure.

FP.M.IT.S1311.F4.SBI51.101.112.FAV.EUR.EDP - Central Government: loans from other monetary financial institutions

Loans disbursed by resident monetary financial institutions, the European Investment Bank and, as of September 2006, Cassa Depositi e Prestiti S.p.A. to be redeemed by the state. Loans denominated in foreign currencies are

converted using the end-of-period exchange rate. Following the decisions of Eurostat announced on 23 May 2005, the series loans raised by Infrastrutture S.p.A. to finance the construction of high-speed railway infrastructure, net of the part of the specific-purpose loans not yet disbursed by Cassa Depositi e Prestiti S.p.A. and included in the deposits in the supervisory reports.

FP.M.IT.S1311.MGD.S13BI1.101.112.FAV.EUR.EDP - Central Government: consolidating items

Central government financial liabilities that are assets of entities belonging to other subsectors of general government. The aggregate is calculated according to the methodological criteria established in European Council Regulation no. 479/2009.

FP.M.IT.S1311.MGD.SBI3.101.112.FAV.EUR.EDP - Central Government: gross debt

The sum of central government financial liabilities, excluding those that are assets of general government entities. The aggregate is calculated according to the methodological criteria established in European Council Regulation no. 479/2009.

FP.M.IT.S1311.MGD.SBI4.101.112.FAV.EUR.EDP - Central Government: unconsolidated gross debt

The sum of central government financial liabilities (excluding those held by that subsector), including those that are assets of entities belonging to the other subsectors of general government. The aggregate is calculated according to the methodological criteria established in European Council Regulation no. 479/2009.

FP.M.IT.S1313.F3.SBI3.101.112.FAV.EUR.EDP - Local Government: securities

Securities issued by local government and not subscribed by general government entities. They are included at nominal value. For securities denominated in foreign currencies, the conversion is made using the end-of-period exchange rate. Account is also taken of swaps.

FP.M.IT.S1313.F4.SBI51.101.112.FAV.EUR.EDP - Local Government: loans from other monetary financial institutions

Loans disbursed by resident monetary financial institutions, the European Investment Bank and, as of September 2006, Cassa Depositi e Prestiti S.p.A. to be redeemed by local government. Loans denominated in foreign currencies are converted using the end-of-period exchange rate, net of the part of the specific-purpose loans not yet disbursed by Cassa Depositi e Prestiti S.p.A. and included in the deposits in the supervisory reports.

FP.M.IT.S1313.MGD.S13BI2.101.112.FAV.EUR.EDP - Local Government: consolidating items

Local government financial liabilities that are assets of entities belonging to the other subsectors of general government. The aggregate is calculated according to the methodological criteria established in European Council Regulation no. 479/2009.

FP.M.IT.S1313.MGD.SBI3.101.112.FAV.EUR.EDP - Local Government: gross debt

The sum of local government financial liabilities, excluding those that are assets of general government entities. The aggregate is calculated according to the methodological criteria established in European Council Regulation no. 479/2009.

FP.M.IT.S1313.MGD.SBI5.101.112.FAV.EUR.EDP - Local Government: unconsolidated gross debt

The sum of local government financial liabilities (excluding those held by that subsector), including those that are assets of entities belonging to the other subsectors of general government. The aggregate is calculated according to the methodological criteria established in European Council Regulation no. 479/2009.

FP.M.IT.S1314.MGD.S13BI3.101.112.FAV.EUR.EDP - Social security funds: consolidating items

Financial liabilities of social security institutions that are assets of entities belonging to the other subsectors of

general government. The aggregate is calculated according to the methodological criteria established in European Council Regulation no. 479/2009.

FP.M.IT.S1314.MGD.SBI3.101.112.FAV.EUR.EDP - Social security institutions: gross debt

The sum of the financial liabilities of social security institutions, excluding those that are assets of general government entities. The aggregate is calculated according to the methodological criteria established in European Council Regulation no. 479/2009.

FP.M.IT.S1314.MGD.SBI6.101.112.FAV.EUR.EDP - Social security institutions: unconsolidated gross debt

The sum of the financial liabilities of social security institutions (excluding those held by that subsector), including those that are assets of entities belonging to the other subsectors of general government. The aggregate is calculated according to the methodological criteria established in European Council Regulation no. 479/2009.

TCCE0250 - Local government debt: by subsector and instrument

FP.M.IT.173.F3.SBI3.101.112.FAV.EUR.EDP - Municipalities: securities

Securities issued by municipalities and unions of municipalities and not subscribed by general government entities. For securities denominated in foreign currencies, the conversion is made using the end-of-period exchange rate. Account is also taken of swaps.

FP.M.IT.173.F4.SBI51.101.112.FAV.EUR.EDP - Municipalities: loans from other monetary financial institutions and CDP SpA

Loans disbursed by resident monetary financial institutions, Depositi e Prestiti S.p.A. and the European Investment Bank to be redeemed by municipalities and unions of municipalities. Loans denominated in foreign currencies are converted using the end-of-period exchange rate, net of the part of the specific-purpose loans not yet disbursed by Cassa Depositi e Prestiti S.p.A. and included in the deposits in the supervisory reports.

FP.M.IT.173.MGD.SBI3.101.112.FAV.EUR.EDP - Municipalities: gross debt

The sum of the financial liabilities of municipalities and unions of municipalities excluding those that are assets of general government entities. The aggregate is calculated according to the methodological criteria established in European Council Regulation no. 479/2009.

FP.M.IT.S1313.MGD.SBI3.101.112.FAV.EUR.EDP - Local Government: gross debt

The sum of local government financial liabilities, excluding those that are assets of general government entities. The aggregate is calculated according to the methodological criteria established in European Council Regulation no. 479/2009.

FP.M.IT.S13BI27.F3.SBI3.101.112.FAV.EUR.EDP - Regions and autonomous Provinces: securities

Securities issued by regions and not subscribed by general government entities. They are included at nominal value. For securities denominated in foreign currencies, the conversion is made using the end-of-period exchange rate. Account is also taken of swaps.

 $FP.M.IT.S13BI27.F4.SBI51.101.112.FAV.EUR.EDP - Regions \ and \ autonomous: \ loans \ from \ other \ monetary \ financial institutions and CDP SpA$

Loans disbursed by resident monetary financial institutions, Cassa Depositi e Prestiti S.p.A. and the European Investment Bank to be redeemed by regions. Loans denominated in foreign currencies are converted using the end-of-period exchange rate, net of the part of the specific-purpose loans not yet disbursed by Cassa Depositi e Prestiti S.p.A. and included in the deposits in the supervisory reports.

FP.M.IT.S13BI27.MGD.SBI3.101.112.FAV.EUR.EDP - Regions and autonomous Provinces: gross debt

The sum of the financial liabilities of regions, excluding those that are assets of general government entities. The aggregate is calculated according to the methodological criteria established in European Council Regulation no.479/2009. The series also includes the liabilities in connection with securitizations of receivables from health-sector bodies.

FP.M.IT.S13BI28.F3.SBI3.101.112.FAV.EUR.EDP - Provinces: securities

Securities issued by provinces and metropolitan areas and not subscribed by general government entities. For securities denominated in foreign currencies, the conversion is made using the end-of-period exchange rate. Account is also taken of swaps.

FP.M.IT.S13BI28.F4.SBI51.101.112.FAV.EUR.EDP - Provinces: loans from other monetary financial institutions and CDP SpA

Loans disbursed by resident monetary financial institutions, Depositi e Prestiti S.p.A. and the European Investment Bank to be redeemed by provinces and metropolitan areas. Loans denominated in foreign currencies are converted using the end-of-period exchange rate, net of the part of the specific-purpose loans not yet disbursed by Cassa Depositi e Prestiti S.p.A. and included in the deposits in the supervisory reports.

FP.M.IT.S13BI28.MGD.SBI3.101.112.FAV.EUR.EDP - Provinces: gross debt

The sum of the financial liabilities of provinces and metropolitan areas excluding those that are assets of general government entities. The aggregate is calculated according to the methodological criteria established in European Council Regulation no. 479/2009.

FP.M.IT.S13BI29.MGD.SBI3.101.112.FAV.EUR.EDP - Other Local Government: gross debt

The sum of the financial liabilities of other local government entities, excluding those that are assets of general government entities. The aggregate is calculated according to the methodological criteria established in European Council Regulation no. 479/2009.

TCCE0275 - Local government debt: by geographical area

FP.M.IT.S1313.MGD.SBI3.101.112.FAV.EUR.EDP - Local Government: gross debt

The sum of local government financial liabilities, excluding those that are assets of general government entities. The aggregate is calculated according to the methodological criteria established in European Council Regulation no. 479/2009.

FP.M.ITC.S1313.MGD.SBI3.101.112.FAV.EUR.EDP - North-West: gross debt

The sum of the financial liabilities of local government entities located in the North-West, excluding those that are assets of general government entities. The aggregate is calculated according to the methodological criteria established in European Council Regulation no. 479/2009.

FP.M.ITF.S1313.MGD.SBI3.101.112.FAV.EUR.EDP - South: gross debt

The sum of the financial liabilities of local government entities located in the South, excluding those that are assets of general government entities. The aggregate is calculated according to the methodological criteria established in European Council Regulation no. 479/2009.

FP.M.ITG.S1313.MGD.SBI3.101.112.FAV.EUR.EDP - Islands: gross debt

The sum of the financial liabilities of local government entities located in the Islands, excluding those that are assets of general government entities. The aggregate is calculated according to the methodological criteria established in European Council Regulation no. 479/2009.

FP.M.ITH.S1313.MGD.SBI3.101.112.FAV.EUR.EDP - North-East: gross debt

The sum of the financial liabilities of local government entities located in the North-East, excluding those that are assets of general government entities. The aggregate is calculated according to the methodological criteria established in European Council Regulation no. 479/2009.

FP.M.ITI.S1313.MGD.SBI3.101.112.FAV.EUR.EDP - Centre: gross debt

The sum of the financial liabilities of local government entities located in the Centre, excluding those that are assets of general government entities. The aggregate is calculated according to the methodological criteria established in European Council Regulation no. 479/2009.

TCCE0300 - General government debt, deposits and other assets

FP.M.IT.S13.F22DI.S121.101.111.FAV.EUR.FPBI - Treasury payments account

The Treasury payments account (Law 483/1993).

FP.M.IT.S13.F22FA.S121.101.111.FAV.EUR.FPBI - Sinking fund for the redemption of Government securities

The sinking fund for the redemption of government securities (Law 432/1993 as amended by Decree Law 436/1994, reiterated several times and ratified by Law 110/1996). In January 2015 the fund account and the available balance were transferred from Banca d'Italia to Cassa Depositi e Prestiti Spa (Law 190/2014).

FP.M.IT.S13.F22OP.SBI51.101.111.FAV.EUR.FPBI - General Government: investments of liquid assets

The amounts generated by OPTES operations involving Treasury liquidity investments with the banking system under the new system for managing the Treasury's liquidity on deposit with the Bank of Italy. These operations are carried out by way of auctions or bilateral negotiation. (Ministry Decree 25391 of 25 October 2011).

FP.M.IT.S13.F2AL.S121.101.111.FAV.EUR.FPBI - General Government: other deposits held with Bank of Italy

Other time deposits. Consists mainly of the Treasury's current account, instituted under the convention between the Bank of Italy and the counterparties admitted to the operations on behalf of the Treasury (OPTES) (Decree of the Ministry for the Economy and Finance 25391, 25 October 2011).

FP.M.IT.S13.F2BI1.S121.101.111.FAV.EUR.FPBI - General Government: deposits held with Central bank

Consists mainly of the Treasury payments account (Law 483/1993 and Ministerial Decree of 19.09.2005), the sinking fund for the redemption of government securities (Law 432/ 1993 as amended by Decree Law 436/1994, reiterated several times and ratified by Law 110/1996) and other time deposits.

FP.M.IT.S13.F2BI1.S12BI1.101.111.FAV.EUR.FPBI - General Government: deposits held with other resident monetary financial institutions net of investments of liquid assets

The sum of general government deposits held with resident monetary financial institutions. Does not include OPTES operations involving Treasury liquidity investments with resident institutions, part of the specific-purpose loans not yet disbursed by Cassa Depositi e Prestiti S.p.A. and sinking fund for the redemption of government securities.

FP.M.IT.S13.F2BI1.S12BI19.101.111.FAV.EUR.FPBI - General Government: Treasury's liquid balances

Consists of the Treasury payments account (Law 483/1993 and Ministerial Decree of 19.09.2005), the sinking fund for the redemption government securities (Law 432/1993 as amended by Decree Law 436/1994, reiterated several times and ratified by Law 110/1996), other time deposits, operations on behalf of the Treasury (OPTES) involving the investment of Treasury funds with the banking system (Decree of the Ministry for the Economy and Finance 25391, 25 october 2011) and, until November 1994, the Treasury's current account with the Bank of Italy and a suspense account (Law 483/1993).

FP.M.IT.S13.F2BI3.S121.101.111.FAV.EUR.FPBI - General Government: deposits held with Central bank (excluding sinking Fund)

Consists mainly of the Treasury payments account (Law 483/1993 and Ministerial Decree of 19.09.2005) and other time deposits.

FP.M.IT.S13.MGD.SBI3.101.112.FAV.EUR.EDP - General Government: gross debt

The sum of general government financial liabilities, excluding those that are assets of general government entities. The aggregate is calculated according to the methodological criteria established in European Council Regulation no. 479/2009.

FP.M.IT.S13.MGD03.SBI3.101.112.FAV.EUR.EDP - General government: debt net of Treasury's liquid balances

The sum of the financial liabilities of general government, excluding those that are assets of general government entities, net of deposits held with the Bank of Italy and OPTES operations involving the Treasury liquidity investments with the banking system. The aggregate is calculated according to the methodological criteria established in European Council Regulation no. 479/2009.

FP.M.IT.S1311.F4.S211.101.111.FAV.EUR.EDP - Central Government: liabilities connected with loans to EMU member states (bilateral or through the European Financial Stability Facility - EFSF)

Liabilities connected with loans granted to countries belonging to the Economic and Monetary Union both bilaterally and via the European Financial Stability Facility.

FP.M.IT.S1311.F5.S212.101.111.FAV.EUR.FPBI - Central Government: partecipation in the capital by European Stability Mechanism (ESM)

Participation in the capital of the European Stability Mechanism (ESM). The ESM's capital amounts to "700 billion, of which "80 billion to be paid up by the participating Member States not later than the end of the first half of 2014; the remaining part consists of callable capital.

TCCE0325 - General government debt: by residual maturity

FP.M.IT.S13.MGD.SBI3.101.112.FAV.EUR.EDP - General Government: gross debt

The sum of general government financial liabilities, excluding those that are assets of general government entities. The aggregate is calculated according to the methodological criteria established in European Council Regulation no. 479/2009.

FP.M.IT.S13.MGD05.SBI3.101.112.FAV.EUR.EDP - General Government: gross debt with residual maturity up to 1 year

The sum of local government financial liabilities, excluding those that are assets of general government entities. The aggregate is calculated according to the methodological criteria established in European Council Regulation no. 479/2009.

FP.M.IT.S13.MGD06.SBI3.101.112.FAV.EUR.EDP - General Government: gross debt with residual maturity over 1 and up to 5 years

The sum of general government financial liabilities with residual maturity of between 1 and 5 years, excluding those that are assets of general government entities. Until November 2008 the residual maturity of the loans is estimated on the basis of that of the securities; until August 2010 the residual maturity of the loans disbursed by Cassa Depositi e Prestiti is estimated on the basis of that of the loans of MFIs. The aggregate is calculated according to the methodological criteria established in European Council Regulation no. 479/2009.

FP.M.IT.S13.MGD07.SBI3.101.112.FAV.EUR.EDP - General Government: gross debt with residual maturity over 5 years. The sum of general government financial liabilities with residual maturity of more than 5 years, excluding those

that are assets of general government entities. Until November 2008 the residual maturity of the loans is estimated on the basis of that of the securities; until August 2010 the residual maturity of the loans disbursed by Cassa Depositi e Prestiti is estimated on the basis of that of the loans of MFIs. The aggregate is calculated according to the methodological criteria established in European Council Regulation no. 479/2009.

FP.M.IT.S13.MGD08.SBI3.101.112.FAV.EUR.EDP - General Government: variable interest rate instruments with residual maturity over 1 and up to 5 years

The sum of general government variable rate financial liabilities with residual maturity of between 1 and 5 years, excluding those that are assets of general government entities. Until November 2008 the residual maturity of the loans is estimated on the basis of that of the securities; until August 2010 the residual maturity of the loans disbursed by Cassa Depositi e Prestiti is estimated on the basis of that of the loans of MFIs. The aggregate is calculated according to the methodological criteria established in European Council Regulation no. 479/2009.

FP.M.IT.S13.MGD09.SBI3.101.112.FAV.EUR.EDP - General Government: variable interest rate instruments with residual maturity over 5 years

The sum of general government variable rate financial liabilities with residual maturity of more than 5 years, excluding those that are assets of general government entities. Until November 2008 the residual maturity of the loans is estimated on the basis of that of the securities; until August 2010 the residual maturity of the loans disbursed by Cassa Depositi e Prestiti is estimated on the basis of that of the loans of MFIs. The aggregate is calculated according to the methodological criteria established in European Council Regulation no. 479/2009.

FP.M.IT.S13.MGD10.SBI3.101.112.FAV.AA.EDP - General Government: average residual maturity of gross debt

The average residual maturity in years of general government financial liabilities, excluding those that are assets of general government entities. Until November 2008 the residual maturity of the loans is estimated on the basis of that of the securities; until August 2010 the residual maturity of the loans disbursed by Cassa Depositi e Prestiti is estimated on the basis of that of the loans of MFIs. The aggregate is calculated according to the methodological criteria established in European Council Regulation no. 479/2009.

TCCE0350 - Gross general government debt: by original maturity, instrument, currency of denomination and residence of the creditors

FP.M.IT.S13.F2.SBI3.101.112.FAV.EUR.EDP - General Government: currency and deposits (liabilities) in domestic currency

Post Office funds, coins in circulation and deposits held with the Treasury by entities outside general government. As of December 2003, following the exclusion of Cassa Depositi e Prestiti from general government, Post Office funds include only the part pertaining to Ministry for the Economy and Finance. This comprises ordinary and fixed-term post office savings certificates, and Post Office current accounts. Following the decisions of Eurostat announced on 23 May 2005, the series includes the prepayments of taxes by tax collection agencies (Decree Law 341/2003 ratified by Law 31/2004 and Decree Law 282/2004 ratified by Law 307/2004).

FP.M.IT.S13.F2R00.SBI3.101.112.FAV.EUR.EDP - General Government: short-term currency and deposits

Coins in circulation, deposits with the Treasury of non-general-government bodies and post office funds except for fixed-term post office savings certificates and post office savings-book time deposits. As of December 2003, following the exit of Cassa Depositi e Prestiti from the general government sector, post office funds include only the portion pertaining to the Ministry for the Economy and Finance. It includes ordinary post office savings certificates and post office current accounts. Following Eurostat's decision of 23 May 2005, the series includes the deposits made in advance by tax collection agents (Decree Law 341/2003, converted into Law 31/2004 and Decree Law 282/2004, converted into Law 307/2004).

FP.M.IT.S13.F2R01.SBI3.101.112.FAV.EUR.EDP - General Government: medium and long-term currency and deposits with payment due in less than one year

The portion pertaining to the Ministry for the Economy and Finance of post office savings-book time deposits and fixed-term post office savings certificates with a residual maturity of one year or less.

FP.M.IT.S13.F2R02.SBI3.101.112.FAV.EUR.EDP - General Government: medium and long-term currency and deposits with payment due in more than one year

The portion pertaining to the Ministry for the Economy and Finance of post office savings-book time deposits and fixed-term post office savings certificates with a residual maturity of more than one year.

FP.M.IT.S13.F3.SBI3.101.112.FAV.EUR.EDP - General Government: debt securities

Debt securities issued by general government and not taken up by entities belonging to the same sector. The securities are valued at par. For securities denominated in currencies other than the euro, the translation is made using the end-of-period exchange rate. Swaps are taken into consideration. The series includes securities issued in repayment of past debts, those issued by the former autonomous agencies, which are repaid from the budget, those issued in 1993 to set up the Treasury's current account with the central bank in accordance with Law 483/1993, and those issued in November 1994 in connection with the conversion of the temporary Treasury account pursuant to Ministerial Decree of 15/11/1994 (76,206 billion lire). The latter, which were initially held in the Bank of Italy's portfolio, were the subject of a bond conversion transaction in December 2002. Following Eurostat's decision of 23 May 2005, the series includes the securities issued by Infrastrutture S.p.A. to finance high-speed railway investments.

FP.M.IT.S13.F31.SBI3.101.112.FAV.EUR.EDP - General Government: short-term securities

Securities with an initial maturity equal to or less than one year issued by general government and not subscribed by general government entities. The securities are included at nominal value. For securities denominated in foreign currencies, the conversion is made using the end-of- period exchange rate. Account is also taken of swaps.

FP.M.IT.S13.F32R01.SBI3.101.112.FAV.EUR.EDP - General Government: medium and long-term debt securities with payment due in less than one year

Securities with an original maturity of more than one year and a residual maturity of one year or less issued by general government, excluding those taken up by entities belonging to the same sector. The securities are valued at par. For securities denominated in currencies other than the euro, the translation is made using the end-of-period exchange rate. Swaps are taken into consideration.

FP.M.IT.S13.F32R02.SBI3.101.112.FAV.EUR.EDP - General Government: medium and long-term debt securities with payment due in more than one year

Securities with a residual maturity of more than one year issued by general government, excluding those taken up by entities belonging to the same sector. The securities are valued at par. For securities denominated in currencies other than the euro, the translation is made using the end-of-period exchange rate.

FP.M.IT.S13.F4.SBI3.101.112.FAV.EUR.EDP - General Government: loans

Loans granted to general government, excluding those that are assets of entities belonging to the same sector. For the components, see Table TCCE0175.

FP.M.IT.S13.F41.SBI3.101.112.FAV.EUR.EDP - General Government: short-term loans

Loans granted to general government with an original maturity of one year or less, excluding those that are assets of entities belonging to the same sector.

FP.M.IT.S13.F42R01.SBI3.101.112.FAV.EUR.EDP - General Government: medium and long-term loans with payment due in less than a year

Loans granted to general government with an original maturity of more than one year and a residual maturity of one year or less, excluding those that are assets of entities belonging to the same sector.

FP.M.IT.S13.F42R02.SBI3.101.112.FAV.EUR.EDP - General Government: medium and long-term loans with payment due in more than one year

Loans granted to general government with a residual maturity of more than one year, excluding those that are assets of entities belonging to the same sector.

FP.M.IT.S13.MGD.S2.101.112.FAV.EUR.EDP - General Government: gross debt held by non-residents

The share of general government financial liabilities held by non-residents. The aggregate is partly estimated on the basis of information contained in reports for the calculation of the Balance of payment; it includes liabilities connected with loans granted to countries belonging to EMU via the European Financial Stability Facility. The aggregate is calculated according to the methodological criteria established in European Council Regulation no. 479/2009. As of December 2008, the data are collected on a security-by- security basis, at nominal value and include securities subscribed by the Eurosystem, apart from those held by the Bank of Italy, under the Securities market programme (SMP) and the Public sector purchase programme (PSPP).

FP.M.IT.S13.MGD.SBI122.101.112.FAV.EUR.EDP - General Government: gross debt held by residents

The portion of general government financial liabilities held by residents. For the components, see Table TCCE0200.

FP.M.IT.S13.MGD.SBI3.101.112.FAV.EUR.EDP - General Government: gross debt

The sum of general government financial liabilities, excluding those that are assets of general government entities. The aggregate is calculated according to the methodological criteria established in European Council Regulation no. 479/2009.

FP.M.IT.S13.MGD01.SBI3.101.112.FAV.EUR.EDP - General Government: gross debt with initial maturity > 1 year

The sum of general government financial liabilities with initial maturity of more than one year, excluding those that are assets of general government entities. The aggregate is calculated according to the methodological criteria established in European Council Regulation no. 479/2009.

FP.M.IT.S13.MGD04.SBI3.101.112.FAV.EUR.EDP - General Government: gross debt denominated in foreign currencies

The sum of general government financial liabilities denominated in foreign currency, excluding those that are assets of entities belonging to the same sector. The aggregate is calculated in accordance with the methods laid down in Council Regulation (EC) No. 479/2009.

FP.M.IT.S13.MGD11.SBI3.101.112.FAV.EUR.EDP - General Government: gross debt denominated in Euros

The sum of general government financial liabilities denominated in euros, excluding those that are assets of entities belonging to the same sector. The aggregate is calculated in accordance with the methods laid down in Council Regulation (EC) No. 479/2009.

FP.M.IT.S13.MGD12.SBI3.101.112.FAV.EUR.EDP - General Government: medium and long-term gross debt with payment due in less than one year

The sum of general government financial liabilities with an original maturity of more than one year and a residual maturity of one year or less, excluding those that are assets of entities belonging to the same sector. The aggregate is calculated in accordance with the methods laid down in Council Regulation (EC) No. 479/2009.

FP.M.IT.S13.MGD13.SBI3.101.112.FAV.EUR.EDP - General Government: medium and long-term gross debt with payment due in more than one year

The sum of general government financial liabilities with a residual maturity of more than one year, excluding those that are assets of entities belonging to the same sector. The aggregate is calculated in accordance with the methods laid down in Council Regulation (EC) No. 479/2009.

FP.M.IT.S13.MGD14.SBI3.101.112.FAV.EUR.EDP - General Government: short-term gross debt

The sum of general government financial liabilities with an original maturity of one year or less, excluding those that are assets of entities belonging to the same sector. The aggregate is calculated in accordance with the methods laid down in Council Regulation (EC) No. 479/2009.

TCCE0375 - Gross central government debt: by original maturity, instrument, currency of denomination and residence of the creditors

FP.M.IT.S1311.F2.SBI4.101.112.FAV.EUR.EDP - Central Government: currency and deposits (consolidated within Central Government)

The aggregate coincides with that specified for general government (see Table TCCE0175).

FP.M.IT.S1311.F2R00.SBI4.101.112.FAV.EUR.EDP - Central Government: short-term currency and deposits

The aggregate coincides with that specified for general government (see Table TCCE0350).

FP.M.IT.S1311.F2R01.SBI4.101.112.FAV.EUR.EDP - Central Government: medium and long-term currency and deposits with payment due in less than one year

The aggregate coincides with that specified for general government (see Table TCCE0350).

FP.M.IT.S1311.F2R02.SBI4.101.112.FAV.EUR.EDP - Central Government: medium and long-term currency and deposits with payment due in more than one year

The portion pertaining to the Ministry for the Economy and Finance of post office savings-book time deposits and fixed-term post office savings certificates with a residual maturity of more than one year.

FP.M.IT.S1311.F3.SBI4.101.112.FAV.EUR.EDP - Central Government: debt securities (consolidated within Central Government)

Debt securities issued by central government and not taken up by entities belonging to the same sector. The securities are valued at par. For securities denominated in currencies other than the euro, the translation is made using the end-of-period exchange rate. Swaps are taken into consideration. The series includes securities issued in repayment of past debts, those issued by the former autonomous agencies, which are repaid from the budget, those issued in 1993 to set up the Treasury's current account with the central bank in accordance with Law 483/1993, and those issued in November 1994 in connection with the conversion of the temporary Treasury account pursuant to Ministerial Decree of 15/11/1994 (76,206 billion lire). The latter, which were initially held in the Bank of Italy's portfolio, were the subject of a bond conversion transaction in December 2002. Following Eurostat's decision of 23 May 2005, the series includes the securities issued by Infrastrutture S.p.A. to finance high-speed railway investments.

FP.M.IT.S1311.F31.SBI4.101.112.FAV.EUR.EDP - Central Government: short-term debt securities (consolidated within Central Government)

Securities with an original maturity of one year or less, issued by central government, excluding those taken up by entities belonging to the same sector. The securities are valued at par. For securities denominated in currencies other than the euro, the translation is made using the end-of-period exchange rate. Swaps are taken into consideration.

FP.M.IT.S1311.F32R01.SBI4.101.112.FAV.EUR.EDP - Central Government: medium and long-term debt securities with payment due in less than one year

The sum of central government financial liabilities with an original maturity of more than one year and a residual maturity of one year or less, excluding those taken up by entities belonging to the same sector but including those that are assets of entities belonging to other sectors of general government. The aggregate is calculated in accordance with the methods laid down in Council Regulation (EC) No. 479/2009.

FP.M.IT.S1311.F32R02.SBI4.101.112.FAV.EUR.EDP - Central Government: medium and long-term debt securities with payment due in more than one year

Securities with a residual maturity of more than one year issued by central government, excluding those taken up by entities belonging to the same sector. The securities are valued at par. For securities denominated in currencies other than the euro, the translation is made using the end-of-period exchange rate. Swaps are taken into consideration.

FP.M.IT.S1311.F4.SBI4.101.112.FAV.EUR.EDP - Central Government: loans (consolidated within Central Government)

Loans granted to central government, excluding those that are assets of entities belonging to the same sector. For loans denominated in currencies other than the euro, the translation is made using the end-of-period exchange rate. The series includes loans granted by banks and monetary funds (see Table TCCE0225) and other residents, liabilities to the Bank of Italy, the proceeds of securitization transactions for the part considered as loans according to the Eurostat criteria, the liabilities in connection with loans to EMU countries via the European Financial Stability Facility and, from 1997 onwards, assignments without recourse to non-bank financial intermediaries in accordance with the Eurostat decision of 31 July 2012. As of December 2003, following the exit of Cassa Depositi e Prestiti from the general government sector, the series included, until August 2006, the loans granted by Cassa Depositi e Prestiti S.p.A. to central government net of the part of the specific-purpose loans not yet disbursed and included in the deposits in the supervisory reports. Following Eurostat's decision of 23 May 2005, the series includes the securities issued by Infrastrutture S.p.A. to finance high-speed railway investments.

FP.M.IT.S1311.F41.SBI4.101.112.FAV.EUR.EDP - Central Government: short-term loans (consolidated within Central Government)

Loans granted to central government with an original maturity of one year or less. The series includes liabilities to the Bank of Italy and, from 1997 onwards, assignments without recourse to non-bank financial intermediaries in accordance with the Eurostat decision of 31 July 2012.

FP.M.IT.S1311.F42R01.SBI4.101.112.FAV.EUR.EDP - Central Government: medium and long-term loans with payment due in less than a year

Loans granted to central government with an original maturity of more than one year and a residual maturity of one year or less.

FP.M.IT.S1311.F42R02.SBI4.101.112.FAV.EUR.EDP - Central Government: medium and long-term loans with payment due in more than one year

Loans granted to central government with a residual maturity of more than one year. For loans denominated in currencies other than the euro, the translation is made using the end-of-period exchange rate.

FP.M.IT.S1311.MGD.S2.101.112.FAV.EUR.EDP - Central Government: gross debt held by non-residents The portion of central government financial liabilities held by non-residents.

FP.M.IT.S1311.MGD.SBI146.101.112.FAV.EUR.EDP - Central Government: gross debt held by residents The portion of central government financial liabilities held by residents.

FP.M.IT.S1311.MGD.SBI4.101.112.FAV.EUR.EDP - Central Government: unconsolidated gross debt

The sum of central government financial liabilities (excluding those held by that subsector), including those that are assets of entities belonging to the other subsectors of general government. The aggregate is calculated according to the methodological criteria established in European Council Regulation no. 479/2009.

FP.M.IT.S1311.MGD01.SBI4.101.112.FAV.EUR.EDP - Central Government: medium and long-term gross debt

The sum of central government financial liabilities with an original maturity of more than one year, excluding those that are assets of entities belonging to the same sector but including those that are assets of entities belonging to other sectors of general government. The aggregate is calculated in accordance with the methods laid down in Council Regulation (EC) No. 479/2009.

FP.M.IT.S1311.MGD04.SBI4.101.112.FAV.EUR.EDP - Central Government: total unconsolidated debt in foreign currencies

The sum of central government financial liabilities denominated in foreign currency, excluding those that are assets of entities belonging to the same sector but including those that are assets of entities belonging to other sectors of general government. The aggregate is calculated in accordance with the methods laid down in Council Regulation (EC) No. 479/2009.

FP.M.IT.S1311.MGD11.SBI4.101.112.FAV.EUR.EDP - Central Government: gross debt denominated in Euros

The sum of central government financial liabilities denominated in euros, excluding those that are assets of entities belonging to the same sector but including those that are assets of entities belonging to other sectors of general government. The aggregate is calculated in accordance with the methods laid down in Council Regulation (EC) No. 479/2009.

FP.M.IT.S1311.MGD12.SBI4.101.112.FAV.EUR.EDP - Central Government: long-term gross debt with payment due in less than one year

The sum of central government financial liabilities with an original maturity of more than one year and a residual maturity of one year or less, excluding those that are assets of entities belonging to the same sector but including those that are assets of entities belonging to other sectors of general government. The aggregate is calculated in accordance with the methods laid down in Council Regulation (EC) No. 479/2009.

FP.M.IT.S1311.MGD13.SBI4.101.112.FAV.EUR.EDP - Central Government: medium and long-term gross debt with payment due in more than one year

The sum of central government financial liabilities with a residual maturity of more than one year, excluding those that are assets of entities belonging to the same sector but including those that are assets of entities belonging to other sectors of general government. The aggregate is calculated in accordance with the methods laid down in Council Regulation (EC) No. 479/2009.

FP.M.IT.S1311.MGD14.SBI4.101.112.FAV.EUR.EDP - Central Government: short-term gross debt

The sum of general government financial liabilities with an original maturity of one year or less, excluding those that are assets of entities belonging to the same sector but including those that are assets of entities belonging to other sectors of central government. The aggregate is calculated in accordance with the methods laid down in Council Regulation (EC) No. 479/2009.

