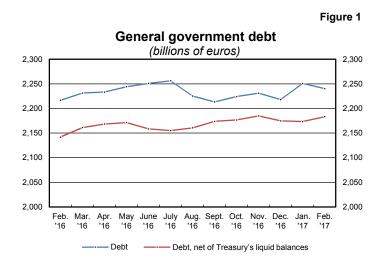
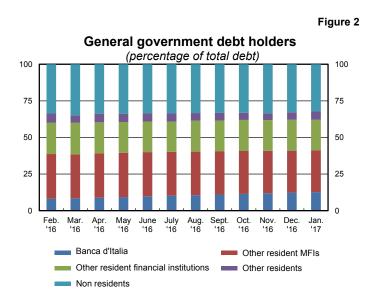


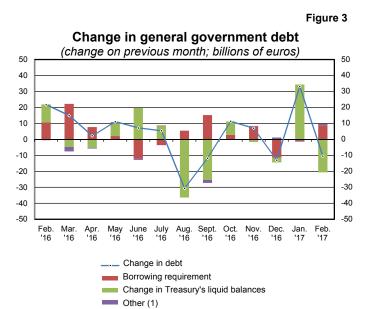


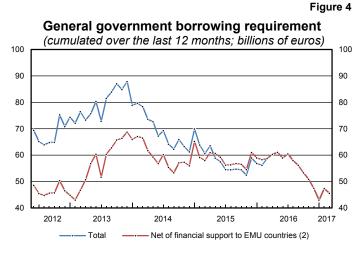
14 April 2017

For further information: statistiche@bancaditalia.it www.bancaditalia.it/statistiche/index.html









(1) Overall effect of: a) premiums and discounts at issuance and at redemption; b) appreciation of inflation-indexed bonds; c) exchange rate variations. - (2) The series excludes liabilities connected with loans granted to countries belonging to the EMU member States, both bilaterally and via the European Financial Stability Facility (EFSF), and with the contribution to European Stability Mechanism (ESM) paid-in capital.

#### **Notice to readers**

This publication reports data on the general government borrowing requirement and debt revised following the Notification sent on 31 March 2017 to the European Commission as part of the Excessive Deficit Procedure (EDP). With respect to the data published on 15 March, the revisions are negligible and take account of the ordinary updating of the sources (see table).

#### General government debt

(millions of euros; end-of-period data)

	2013	2014	2015	2016
Data released on March 15 <sup>th</sup> (a)	2,070,013	2,137,113	2,172,670	2,217,693
Revisions (b)	167	127	180	217
Revised data (c=a+b)	2,070,180	2,137,240	2,172,850	2,217,909
In percentage of GDP	129.0	131.8	132.1	132.6

#### **General information**

- I Unless indicated otherwise, figures have been computed by the Bank of Italy.
- II Symbols and Conventions:
  - the phenomenon in question does not occur;
  - .... the phenomenon occurs but its value is not known;
  - .. the value is known but is nil or less than half the final digit shown.

Figures in parentheses in roman type () are provisional, Those in parentheses in italics () are estimated.

III The tables are identified both by a number and by an alphanumeric code that defines the content of the table in the database in the electronic archive in which information to be released to the public is held, a similar code identifies the different aggregates shown in each table.

#### Contents

#### Notice to readers

#### General information

		Access to data in BDS:
Table 1	- Formation of the central government borrowing requirement	TCCE0100
Table 2	- Financing of the general government borrowing requirement: by instrument	TCCE0125
Table 3	- Financing of the general government borrowing requirement: by subsector	TCCE0155
Table 4	- General government debt: by instrument	TCCE0175
Table 5	- General government debt: by holding sector	TCCE0200
Table 6	- General government debt: by subsector	TCCE0225
Table 7	- General government debt: by residual maturity	TCCE0325
Table 8	<ul> <li>General government debt: by original maturity, instrument, currency of denomination and residence of the creditors</li> </ul>	<u>TCCE0350</u>
Table 9	<ul> <li>Central government debt: by original maturity, instrument, currency of denomination and residence of the creditors</li> </ul>	<u>TCCE0375</u>
Table 10	- Local government debt: by subsector and instrument	TCCE0250
Table 11	- Local government debt: by geographical area	TCCE0275
Table 12	- General government debt, deposits and other assets	TCCE0300

Methodological appendix

Table 1

Access to data: <u>TCCE0100</u>

#### Formation of the central government borrowing requirement

(millions of euros)

		Ві	udget receip	ts	Bu	dget paymer	nts		Change in the of Treasury		Central		Central government
		Tax revenue (1)	Other revenue	Total	Current expenditure	Capital expenditure	Total	State budget balance (a)	(b)	of which: Tax collection accounts (2)	government borrowing requirement -(a+b)	receipts	borrowing requirement net of privatization receipts -(a+b)+c
2015		433,430	60,657	494,087	536,479	44,997	581,475	-87,388	29,127	1,247	58,261	6,560	64,821
		•		•	•		•			•	•		
2016		(438,577)	(63,831)	(502,408)	(508,362)	(35,905)	(544,267)	(-41,859)	(-4,300)	7	(46,159)	(883)	(47,042)
2015 -	Mar.	27,731	4,838	32,569	51,764	3,626	55,390	-22,821	5,348	135	17,472	2,162	19,635
	Apr.	29,470	3,305	32,775	45,868	1,523	47,390	-14,616	7,884	-186	6,732		6,732
	May	31,021	2,271	33,292	36,549	3,472	40,020	-6,729	3,023	260	3,706		3,706
	June	40,951	6,337	47,288	36,282	4,998	41,280	6,008	6,120	355	-12,127	1,106	-11,022
	July	37,793	3,406	41,199	37,393	4,728	42,122	-923	422	-325	501	20	521
	Aug.	33,728	2,101	35,829	54,012	1,347	55,359	-19,530	11,783	3,889	7,747		7,747
	Sept.	30,156	2,854	33,010	33,045	1,363	34,408	-1,398	-16,589	-3,906	17,987	180	18,167
	Oct.	29,964	6,103	36,067	32,799	2,157	34,956	1,111	-3,976	-218	2,865	3,034	5,899
	Nov.	34,568	3,178	37,746	46,969	4,401	51,370	-13,624	2,583	933	11,041	55	11,095
	Dec.	80,091	22,187	102,278	92,961	11,728	104,688	-2,410	4,161	1,896	-1,751	3	-1,748
2016 -	Jan.	(34,220)	(1,719)	(35,938)	(12,140)	(37)	(12,177)	(23,762)	(-18,174)	-2,463	(-5,588)	()	(-5,588)
	Feb.	(27,549)	(5,214)	(32,763)	(58,462)	(6,196)	(64,658)	(-31,895)	(21,324)	-369	(10,571)	()	(10,571)
	Mar.	(27,830)	(2,516)	(30,346)	(30,280)	(1,448)	(31,728)	(-1,383)	(-20,768)	351	(22,150)	()	(22,151)
	Apr.	(28,884)	(1,885)	(30,769)	(36,457)	(2,741)	(39,198)	(-8,429)	(1,171)	-305	(7,258)	()	(7,258)
	May	(33,794)	(4,559)	(38,353)	(25,151)	(2,621)	(27,771)	(10,582)	(-12,215)	373	(1,633)	()	(1,633)
	June	(45,138)	(3,597)	(48,735)	(56,548)	(4,006)	(60,554)	(-11,819)	(21,501)	272	(-9,682)	(32)	(-9,650)
	July	(38,629)	(10,543)	(49,172)	(34,914)	(1,455)	(36,368)	(12,803)	(-9,345)	-295	(-3,458)	(777)	(-2,681)
	Aug.	(34,012)	(3,131)	(37,143)	(31,194)	(1,944)	(33,139)	(4,005)	(-9,810)	4,210	(5,805)	(74)	(5,879)
	Sept.	(31,972)	(2,563)	(34,534)	(41,906)	(1,251)	(43,157)	(-8,622)	(-6,264)	-3,162	(14,886)	()	(14,886)
	Oct.	(32,625)	(3,182)	(35,808)	(46,135)	(2,037)	(48,172)	(-12,364)	(8,397)	-1,310	(3,968)	()	(3,968)
	Nov.	(33,755)	(2,838)	(36,594)	(55,584)	(2,697)	(58,281)	(-21,687)	(13,232)	942	(8,455)	()	(8,455)
	Dec.	(70,170)	(22,084)	(92,253)	(79,591)	(9,473)	(89,064)	(3,189)	(6,650)	1,764	(-9,839)	()	(-9,839)
2017 -	Jan.	(35,356)	(3,316)	(38,672)	(33,085)	(94)	(33,180)	(5,493)	(-4,952)	-2,547	(-540)	()	(-540)
	Feb.	(27,978)	(2,149)	(30,127)	(10,943)	(5,544)	(16,487)	(13,640)	(-21,691)	-178	(8,050)	(1)	(8,051)

(1) The revenues shown in this table do not correspond to the taxes actually paid. The monthly flows are observed with reference to the time receipts are entered in the state budget, which, since May 1998, has not been the same as the time they are paid. In fact, as of May 1998, the main central government taxes are paid to the Treasury (and entered in the so-called "Tax collection accounts") and allocated to the various items of the state budget only some time afterwards. — (2) The flows shown under this heading refer to the changes in the balance of the "Tax collection accounts". A positive flow indicates an increase in the balance (the taxes received exceeded those allocated to the state budget) and vice versa.

Access to data: <u>TCCE0125</u>

## Financing of the general government borrowing requirement: by instrument

	Currency a	nd deposits							easury's liquid sitive value: -)	General
		of which: Post Office funds	Short-term securities	Medium and long-term securities	MFI loans	Other liabilities	Transactions in debt instruments		of which: change in investments of liquidity (positive value: -)	government borrowing requirement
2015	5,055	-1,498	-9,508	43,480	1,693	-1,092	39,628	10,684	8,000	50,312
2016	(-4,894)	(145)	(-8,006)	(62,705)	(1,126)	(-1,429)	(49,502)	(-7,378)	-3,000	(42,124)
2015 - Mar	386	284	-1,695	18,503	905	244	18,343	205	3,200	18,548
Apr	-908	-107	-1,034	12,084	1,210	-312	11,040	-4,174	6,200	6,866
May	1,657	-351	-70	20,083	563	-154	22,080	-17,839	1,200	4,241
June	4,317	79	-947	-16,358	-2,239	631	-14,596	-4	-600	-14,600
July	-3,113	-247	17	334	-1,939	-435	-5,135	4,731	-170	-404
Aug	923	489	-2,271	-13,376	-248	-213	-15,185	22,488	-1,500	7,303
Sept	-1,314	306	-2,142	11,191	-131	555	8,159	9,701	4,900	17,860
Oct	-554	-124	-1,408	22,812	-237	-627	19,987	-17,703	1,100	2,285
Nov	-698	-829	-398	912	4,319	270	4,406	7,272	1,700	11,677
Dec	6,349	147	-6,762	-43,364	-3,772	1,885	-45,664	38,740	21,000	-6,924
2016 - Jan	(1,573)	(637)	(4,541)	(17,100)	(-212)	(-597)	(22,406)	(-27,802)	-22,070	(-5,396)
Feb	(-2,588)	(-984)	(-1,061)	(24,999)	(877)	(-299)	(21,929)	(-11,166)	-500	(10,763)
Mar	(-662)	(197)	(197)	(16,252)	(1,298)	(386)	(17,471)	(4,719)	-2,050	(22,191)
Apr	(-2,044)	(-311)	(171)	(4,887)	(-59)	(-459)	(2,494)	(5,212)	3,250	(7,707)
May	(-23)	(63)	(-141)	(9,512)	(761)	(-66)	(10,043)	(-7,975)	4,800	(2,068)
June	(-2,357)	(432)	(-842)	(14,294)	(-2,890)	(-431)	(7,774)	(-19,769)	-9,500	(-11,996)
July	(738)	(-603)	(-573)	(3,258)	(966)	(528)	(4,917)	(-8,539)	9,510	(-3,622)
Aug	(-543)	(157)	(-276)	(-29,163)	(-520)	(-512)	(-31,014)	(36,390)	560	(5,377)
Sept	(-1,135)	(-97)	(-745)	(-8,265)	(525)	(-484)	(-10,104)	(25,341)	13,940	(15,237)
Oct	(1,073)	(-44)	(-1,446)	(12,554)	(-1,444)	(526)	(11,264)	(-8,374)	-3,500	(2,890)
Nov	(-2,039)	(-242)	(-608)	(7,899)	(1,173)	(291)	(6,716)	(1,609)	2,500	(8,325)
Dec	(3,112)	(939)	(-7,224)	(-10,623)	(651)	(-311)	(-14,394)	(2,975)	60	(-11,420)
2017 - Jan	(2,343)	(-1,398)	(7,257)	(24,145)	(-1,355)	(921)	(33,311)	(-34,346)	-2,920	(-1,035)
Feb	(-1,906)	(469)	(197)	(-10,906)	(1,136)	(-228)	(-11,706)	(20,670)	-70	(8,963)

#### Access to data: TCCE0155

#### Financing of the general government borrowing requirement: by subsector (millions of euros)

	Central govern	ment borrowing	requirements		l borrowing required		Additional borrowing	General	General government borrowing	
		of wh	nich:		of w	hich:	requirement of social	government borrowing	requirement net of debt	
		Securities	MFI loans		Securities	MFI loans	security institutions	requirement	settlement and privatization receipts	
2015	58,261	39,092	4,251	-7,850	-5,120	-2,476	-100	50,312	56,845	
2016	(46,159)	(56,940)	(2,399)	(-4,068)	(-2,241)	(-1,345)	(32)	(42,124)	(42,964)	
2015 - Mar	17,472	16,841	-177	1,048	-33	1,064	27	18,548	20,709	
Apr	6,732	11,113	858	146	-63	356	-12	6,866	6,864	
May	3,706	20,136	-113	498	-123	639	37	4,241	4,239	
June	-12,127	-16,919	-52	-2,425	-386	-2,133	-47	-14,600	-13,496	
July	501	402	-1,146	-1,092	-51	-982	187	-404	-386	
Aug	7,747	-15,603	119	-450	-44	-365	5	7,303	7,302	
Sept	17,987	9,089	22	-119	-40	-146	-9	17,860	18,039	
Oct	2,865	21,463	118	-555	-60	-333	-26	2,285	5,318	
Nov	11,041	471	3,663	632	44	655	5	11,677	11,728	
Dec	-1,751	-45,861	-2,583	-4,956	-4,265	-981	-217	-6,924	-6,924	
2016 - Jan	(-5,588)	(21,692)	(-600)	(-270)	(-50)	(-70)	(462)	(-5,396)	(-5,396)	
Feb	(10,571)	(23,958)	(505)	(146)	(-19)	(326)	(46)	(10,763)	(10,760)	
Mar	(22,150)	(16,483)	(1,269)	(33)	(-34)	(-11)	(7)	(22,191)	(22,188)	
Apr	(7,258)	(5,105)	(-626)	(395)	(-48)	(521)	(54)	(7,707)	(7,701)	
May	(1,633)	(9,498)	(175)	(409)	(-127)	(562)	(26)	(2,068)	(2,063)	
June	(-9,682)	(13,773)	(-925)	(-2,278)	(-321)	(-1,944)	(-36)	(-11,996)	(-11,967)	
July	(-3,458)	(2,740)	(1,023)	(-182)	(-55)	(-58)	(18)	(-3,622)	(-2,845)	
Aug	(5,805)	(-29,417)	(-269)	(-363)	(-23)	(-193)	(-65)	(5,377)	(5,450)	
Sept	(14,886)	(-8,975)	(265)	(405)	(-35)	(302)	(-54)	(15,237)	(15,234)	
Oct	(3,968)	(11,157)	(-551)	(-1,073)	(-49)	(-873)	(-5)	(2,890)	(2,888)	
Nov	(8,455)	(7,384)	(1,175)	(-128)	(-93)	()	(-2)	(8,325)	(8,323)	
Dec	(-9,839)	(-16,457)	(960)	(-1,161)	(-1,389)	(92)	(-419)	(-11,420)	(-11,435)	
2017 - Jan	(-540)	(31,451)	(-890)	(-582)	(-49)	(-555)	(88)	(-1,035)	(-1,038)	
Feb	(8,050)	(-10,696)	(84)	(902)	(-13)	(1,040)	(11)	(8,963)	(8,956)	

Table 4

Access to data: <u>TCCE0175</u>

## General government debt: by instrument

		Currency a	nd deposits				Oth liabil			General Gov	vernment debt	
			of which:	Short-term	Medium and			of which:			of which:	
			Post Office funds	securities	long-term securities	MFI loans		connected with EFSF loans		In foreign currency	At medium and	of which: variable rate
			l								l	
2015		178,270	16,031	115,032	1,707,186	128,462	43,900	33,893	2,172,850	3,480	1,865,584	410,66
2016		(173,376)	(16,176)	(107,026)	(1,765,342)	(129,695)	(42,470)	33,893	(2,217,909)	(3,436)	(1,927,050)	(412,679
2015 - Mar	r	171,610	16,669	130,048	1,711,838	130,937	42,298	33,893	2,186,731	3,505	1,873,762	396,74
Apr.		170,702	16,562	129,013	1,723,387	132,147	41,987	33,893	2,197,236	3,456	1,886,101	410,83
May	y	172,359	16,211	128,943	1,744,788	132,710	41,833	33,893	2,220,634	3,502	1,907,626	415,74
Jun	e	176,676	16,290	127,997	1,728,502	130,471	42,464	33,893	2,206,109	3,458	1,888,213	416,93
July	/	173,564	16,043	128,014	1,729,556	128,532	42,029	33,893	2,201,694	3,503	1,888,850	420,04
Aug	J	174,486	16,532	125,742	1,716,231	128,284	41,816	33,893	2,186,559	3,444	1,875,640	422,03
Sep	ot	173,172	16,838	123,601	1,726,221	128,153	42,371	33,893	2,193,518	3,436	1,885,803	414,59
Oct		172,619	16,714	122,192	1,749,019	127,916	41,745	33,893	2,213,491	3,482	1,908,413	421,84
Nov	/	171,921	15,885	121,795	1,749,424	132,235	42,015	33,893	2,217,389	3,579	1,912,843	425,44
Dec	D	178,270	16,031	115,032	1,707,186	128,462	43,900	33,893	2,172,850	3,480	1,865,584	410,66
2016 - Jan	l	(179,844)	(16,668)	(119,573)	(1,724,025)	(128,357)	(43,303)	33,893	(2,195,101)	(3,459)	(1,882,634)	(413,255
Feb	)	(177,256)	(15,684)	(118,513)	(1,748,556)	(129,234)	(43,004)	33,893	(2,216,562)	(3,461)	(1,907,785)	(416,256
Mar	r	(176,594)	(15,881)	(118,710)	(1,761,990)	(130,532)	(43,390)	33,893	(2,231,216)	(3,359)	(1,923,192)	(409,562
Apr.		(174,549)	(15,570)	(118,880)	(1,766,361)	(130,473)	(42,931)	33,893	(2,233,194)	(3,359)	(1,927,601)	(420,269
May	y	(174,526)	(15,633)	(118,739)	(1,776,692)	(131,234)	(42,865)	33,893	(2,244,056)	, ,	(1,938,442)	(428,248
Jun	e	(172,169)	(16,065)	(117,898)	(1,790,158)	(128,344)	(42,433)	33,893	(2,251,002)	(3,330)	(1,948,847)	(429,401
July	/	(172,908)	(15,462)	(117,325)	(1,793,659)	(129,310)	(42,961)	33,893	(2,256,162)	(3,323)	(1,953,640)	(420,011
Aug	J	(172,365)	(15,619)	(117,049)	(1,764,607)	(128,790)	(42,449)	33,893	(2,225,259)	(3,316)	(1,924,722)	(422,598
Sep	ot	(171,230)	(15,522)	(116,303)	(1,754,419)	(129,315)	(41,965)	33,893	(2,213,232)	(3,308)	(1,914,817)	(414,289
Oct		(172,303)	, ,	, ,	(1,766,787)	, ,	(42,491)	33,893	(2,224,309)	, ,	(1,926,429)	(405,283
Nov	<i>I</i>	(170,264)	(15,237)	(114,250)	(1,774,776)	(129,043)	(42,782)	33,893	(2,231,115)	, ,	(1,935,519)	(410,099
Dec	2	(173,376)	(16,176)	(107,026)	(1,765,342)	(129,695)	(42,470)	33,893	(2,217,909)	(3,436)	(1,927,050)	(412,679
2017 - Jan	l	(175,719)	(14,778)	(114,283)	(1,789,104)	(128,339)	(43,391)	33,893	(2,250,837)	(3,394)	(1,949,557)	(415,606
Feb	)	(173,813)	(15,247)	(114,480)	(1,779,200)	(129,475)	(43,164)	33,893	(2,240,132)	(3,426)	(1,940,285)	(420,515

Table 5

Access to data: <u>TCCE0200</u>

## General government debt: by holding sector

		Bank	of Italy	Other resi	dent MFIs	Other r		Other re	esidents	Non re	sidents	General
			of which: Securities		of which: Securities		of which: Securities		of which: Securities		of which: Securities	government debt
2015 .		169,560	165,159	655,568	387,224	457,782	449,075	148,857	125,650	741,082	695,110	2,172,850
2016 .		(274,058)	(269,625)	(635,525)	(374,979)	(466,182)	(458,954)	(115,467)	(92,161)	(726,678)	(676,649)	(2,217,909
2015 -	Mar	112,158	107,735	673,702	408,017	449,480	442,275	178,886	157,551	772,506	726,308	2,186,73
	Apr	118,496	114,069	674,944	408,964	436,930	430,038	184,065	163,058	782,801	736,272	2,197,230
	May	125,063	120,634	681,187	412,939	439,004	432,265	185,716	164,749	789,665	743,144	2,220,634
	June	131,337	126,903	676,152	405,082	426,996	419,627	198,050	177,596	773,574	727,290	2,206,109
	July	138,371	133,986	669,621	403,230	437,777	430,785	181,604	161,529	774,321	728,041	2,201,694
	Aug	142,816	138,428	666,240	400,447	403,030	396,251	219,648	198,298	754,827	708,549	2,186,559
	Sept	149,840	145,449	662,920	398,867	436,649	429,315	177,837	156,173	766,273	720,018	2,193,51
	Oct	157,136	152,740	663,266	401,334	439,645	432,938	175,876	152,730	777,569	731,469	2,213,49
	Nov	163,971	159,573	671,431	404,542	439,474	432,496	176,611	154,805	765,903	719,803	2,217,38
	Dec	169,560	165,159	655,568	387,224	457,782	449,075	148,857	125,650	741,082	695,110	2,172,85
2016 -	Jan	(176,220)	(171,815)	(661,272)	(391,747)	(469,050)	(460,940)	(146,391)	(122,950)	(742,168)	(696,146)	(2,195,101
	Feb	(182,807)	(178,400)	(673,515)	(403,383)	(473,799)	(465,986)	(140,581)	(119,714)	(745,861)	(699,586)	(2,216,562
	Mar	(189,575)	(185,163)	(669,586)	(399,196)	(480,362)	(472,163)	(114,323)	(93,567)	(777,370)	(730,610)	(2,231,216
	Apr	(198,537)	(194,123)	(674,938)	(406,673)	(472,682)	(464,943)	(133,159)	(112,346)	(753,879)	(707,157)	(2,233,194
	May	(209,730)	(205,315)	(679,087)	(410,301)	(469,555)	(461,882)	(127,333)	(106,279)	(758,352)	(711,653)	(2,244,056
	June	(220,841)	(216,423)	(679,427)	(415,173)	(469,644)	(462,402)	(124,040)	(103,421)	(757,050)	(710,636)	(2,251,002
	July	(230,958)	(226,530)	(676,317)	(412,712)	(462,902)	(455,133)	(127,072)	(105,844)	(758,914)	(710,765)	(2,256,162
	Aug	(236,983)	(232,555)	(661,066)	(399,604)	(467,589)	(460,331)	(116,413)	(94,102)	(743,209)	(695,063)	(2,225,259
	Sept	(245,590)	(241,161)	(653,786)	(393,032)	(462,675)	(455,902)	(115,044)	(92,613)	(736,136)	(688,014)	(2,213,232
	Oct	(256,114)	(251,682)	(651,446)	(392,278)	(470,490)	(463,192)	(108,333)	(84,522)	(737,926)	(689,970)	(2,224,309
	Nov	(266,151)	(261,719)	(644,878)	(387,233)	(469,670)	(462,080)	(100,272)	(76,995)	(750,144)	(700,998)	(2,231,115
	Dec	(274,058)	(269,625)	(635,525)	(374,979)	(466,182)	(458,954)	(115,467)	(92,161)	(726,678)	(676,649)	(2,217,909
2017 -	Jan	(284,602)	(280,169)	(646,084)	(383,157)	(465,793)	(457,644)	(127,130)	(105,108)	(727,228)	(677,309)	(2,250,837
	Feb	(293,912)	(289,473)									(2,240,132

Table 6

Access to data: <u>TCCE0225</u>

## General government debt: by subsector

			C	entral government			Lo	cal
				(	Consolidated debt			
		Unconsolidated debt	Consolidating items		of wh	ich:	Unconsolidated debt	Consolidating items
					Securities	MFI loans		
		1	1	'	ı			
2015		2,089,073	9,258	2,079,815	1,805,224	59,294	135,826	42,905
016.		(2,138,135)	(9,694)	(2,128,442)	(1,857,147)	(61,800)	(131,584)	(42,261
:015 -	Mar	2,097,699	10,980	2,086,719	1,821,323	58,408	137,901	38,078
	Apr	2,108,129	11,032	2,097,097	1,831,909	59,266	137,956	37,996
	May	2,131,109	11,153	2,119,956	1,853,359	59,153	138,220	37,757
	June	2,118,952	11,045	2,107,907	1,836,515	59,100	135,115	37,08
	July	2,115,658	11,264	2,104,394	1,837,634	57,955	135,794	38,84
	Aug	2,100,924	11,217	2,089,707	1,822,084	58,073	135,340	38,84
	Sept	2,107,792	11,000	2,096,792	1,829,973	58,095	135,225	38,85
	Oct	2,128,259	10,915	2,117,343	1,851,420	58,213	134,610	38,78
	Nov	2,131,007	10,408	2,120,599	1,851,378	61,877	135,124	38,66
	Dec	2,089,073	9,258	2,079,815	1,805,224	59,294	135,826	42,90
)16 -	Jan	(2,111,077)	(9,203)	(2,101,874)	(1,826,654)	(58,800)	(135,537)	(42,885
	Feb	(2,132,275)	(9,133)	(2,123,142)	(1,850,143)	(59,305)	(135,564)	(42,766
	Mar	(2,146,997)	(9,237)	(2,137,760)	(1,863,813)	(60,574)	(135,545)	(42,718
	Apr	(2,148,538)	(9,249)	(2,139,290)	(1,868,403)	(59,947)	(135,856)	(42,634
	May	(2,159,007)	(9,292)	(2,149,715)	(1,878,718)	(60,122)	(136,019)	(42,387
	June	(2,168,540)	(9,565)	(2,158,975)	(1,891,663)	(59,197)	(133,378)	(42,024
	July	(2,173,639)	(9,341)	(2,164,299)	(1,894,646)	(60,220)	(133,203)	(42,031
	Aug	(2,143,180)	(9,356)	(2,133,824)	(1,865,341)	(59,952)	(133,056)	(42,246
	Sept	(2,130,893)	(9,447)	(2,121,446)	(1,854,442)	(60,216)	(133,463)	(42,249
	Oct	(2,143,072)	(9,472)	(2,133,600)	(1,865,412)	(59,665)	(132,326)	(42,184
	Nov	(2,149,992)	(9,458)	(2,140,535)	(1,872,884)	(60,840)	(132,067)	(42,052
	Dec	(2,138,135)	(9,694)	(2,128,442)	(1,857,147)	(61,800)	(131,584)	(42,261
017 -	Jan	(2,171,613)	(9,750)	(2,161,864)	(1,888,215)	(60,910)	(131,010)	(42,270
	Feb	(2,160,135)	(9,889)	(2,150,246)	(1,878,520)	(60,993)	(131,804)	(42,162

Table 6
Access to data:
TCCE0225

	government			Social security institutions		
	Consolidated debt					General government debt
	of whi		Unconsolidated debt	Consolidating items	Consolidated debt	Conoral government dept
	Securities	MFI loans				
92,922	16,994	69,106	114		114	2,172,850
(89,322)	(15,221)	(67,761)	(146)	()	(146)	(2,217,909)
99,823	20,563	72,396	190		190	2,186,731
99,960	20,492	72,752	179		179	2,197,236
100,463	20,373	73,391	215		215	2,220,634
98,034	19,984	71,258	168		168	2,206,109
96,944	19,935	70,276	355		355	2,201,694
96,492	19,889	69,911	361		361	2,186,559
96,374	19,849	69,765	352		352	2,193,518
95,821	19,791	69,432	326		326	2,213,491
96,459	19,841	70,087	331		331	2,217,389
92,922	16,994	69,106	114		114	2,172,850
(92,652)	(16,944)	(69,036)	(575)	()	(575)	(2,195,101)
(92,798)	(16,925)	(69,362)	(622)	()	(622)	(2,216,562)
(92,827)	(16,887)	(69,352)	(629)	()	(629)	(2,231,216)
(93,222)	(16,838)	(69,873)	(683)	()	(683)	(2,233,194)
(93,633)	(16,714)	(70,434)	(709)	()	(709)	(2,244,056)
(91,354)	(16,392)	(68,491)	(673)	()	(673)	(2,251,002)
(91,173)	(16,338)	(68,433)	(691)	()	(691)	(2,256,162)
(90,809)	(16,315)	(68,240)	(626)	()	(626)	(2,225,259)
(91,214)	(16,281)	(68,542)	(571)	()	(571)	(2,213,232)
(90,142)	(16,233)	(67,669)	(567)	()	(567)	(2,224,309)
(90,015)	(16,142)	(67,669)	(565)	()	(565)	(2,231,115)
(89,322)	(15,221)	(67,761)	(146)	()	(146)	(2,217,909)
(88,740)	(15,172)	(67,206)	(233)	()	(233)	(2,250,837)
(89,641)	(15,160)	(68,246)	(244)	()	(244)	(2,240,132)

Table 7

Access to data: <u>TCCE0325</u>

## General government debt: by residual maturity

(millions of euros, years)

	Debt with residual	Debt with res	idual maturity up to 5 years	Debt with res	idual maturity 5 years		General
	maturity up to 1 year	ovor 1 und c	of which:  variable rate	07010	of which: variable rate	Average residual maturity	government debt
	l						
2015	498,516	715,033	210,775	959,302	153,638	7.1	2,172,850
2016	(515,304)	(699,843)	(143,775)	(1,002,763)	(188,274)	(7.3)	(2,217,909)
2015 - Mar	497,329	766,130	210,569	923,273	158,119	6.9	2,186,731
Apr	506,518	764,575	231,006	926,143	152,165	6.9	2,197,236
May	522,069	760,784	231,563	937,781	156,665	6.8	2,220,634
June	491,494	764,649	231,889	949,966	155,393	7.1	2,206,109
July	487,236	750,661	217,345	963,797	159,161	7.1	2,201,694
Aug	500,986	717,440	217,339	968,133	161,151	7.1	2,186,559
Sept	514,756	719,254	206,567	959,508	165,695	7.1	2,193,518
Oct	530,030	716,797	196,041	966,665	165,501	7.0	2,213,491
Nov	525,567	712,692	196,211	979,131	168,906	7.0	2,217,389
Dec	498,516	715,033	210,775	959,302	153,638	7.1	2,172,850
2016 - Jan	(502,232)	(723,039)	(210,714)	(969,831)	(156,317)	(7.0)	(2,195,101)
Feb	(535,559)	(691,378)	(210,723)	(989,625)	(159,317)	(7.1)	(2,216,562)
Mar	(536,008)	(713,565)	(202,747)	(981,643)	(160,404)	(7.0)	(2,231,216)
Apr	(522,093)	(700,186)	(185,715)	(1,010,915)	(171,082)	(7.1)	(2,233,194)
May	(534,807)	(695,418)	(185,334)	(1,013,831)	(179,325)	(7.1)	(2,244,056)
June	(555,749)	(677,929)	(176,688)	(1,017,323)	(181,646)	(7.1)	(2,251,002)
July	(539,947)	(686,126)	(176,866)	(1,030,089)	(185,261)	(7.1)	(2,256,162)
Aug	(533,332)	(681,540)	(176,945)	(1,010,387)	(187,743)	(7.1)	(2,225,259)
Sept	(517,326)	(714,359)	(179,523)	(981,547)	(171,350)	(7.2)	(2,213,232)
Oct	(512,202)	(704,844)	(166,190)	(1,007,264)	(180,365)	(7.3)	(2,224,309)
Nov	(534,024)	(680,149)	(144,111)	(1,016,942)	(185,253)	(7.3)	(2,231,115)
Dec	(515,304)	(699,843)	(143,775)	(1,002,763)	(188,274)	(7.3)	(2,217,909)
2017 - Jan	(541,770)	(691,314)	(143,705)	(1,017,753)	(191,162)	(7.2)	(2,250,837)
Feb	(527,346)	(679,480)	(143,986)	(1,033,307)	(195,716)	(7.3)	(2,240,132)

Table 8

Access to data: <u>TCCE0350</u>

#### General government debt: by original maturity, instrument, currency of denomination and residence of the creditors

· · · · · · · · · · · · · · · · · · ·														
	2015	2016	2016 Mar.	2016 Apr.	2016 May	2016 June	2016 July	2016 Aug.	2016 Sept.	2016 Oct.	2016 Nov.	2016 Dec.	2017 Jan.	2017 Feb.
General government debt	2,172,850	(2,217,909)	(2,231,216)	(2,233,194)	(2,244,056)	(2,251,002)	(2,256,162)	(2,225,259)	(2,213,232)	(2,224,309)	(2,231,115)	(2,217,909)	(2,250,837)	(2,240,132)
By maturity														
Short-term by original maturity	307,267	(290,859)	(308,024)	(305,593)	(305,614)	(302,155)	(302,522)	(300,538)	(298,415)	(297,880)	(295,596)	(290,859)	(301,280)	(299,847)
Currency and deposits	177,499	(172,725)	(175,847)	(173,808)	(173,790)	(171,439)	(172,182)	(171,645)	(170,515)	(171,593)	(169,559)	(172,725)	(175,072)	(173,171)
Debt securities	115,032	(107,026)	(118,710)	(118,880)	(118,739)	(117,898)	(117,325)	(117,049)	(116,303)	(114,857)	(114,250)	(107,026)	(114,283)	(114,480)
MFI loans and other liabilities	14,736	(11,109)	(13,467)	(12,905)	(13,085)	(12,819)	(13,014)	(11,845)	(11,597)	(11,430)	(11,788)	(11,109)	(11,925)	(12,197)
Long-term by original maturity	1,865,584	(1,927,050)	(1,923,192)	(1,927,601)	(1,938,442)	(1,948,847)	(1,953,640)	(1,924,722)	(1,914,817)	(1,926,429)	(1,935,519)	(1,927,050)	(1,949,557)	(1,940,285)
With payment due in one year or less	191,250	(224,444)	(227,984)	(216,500)	(229,193)	(253,594)	(237,425)	(232,794)	(218,911)	(214,322)	(238,428)	(224,444)	(240,490)	(227,498)
Currency and deposits	39	(41)	(38)	(38)	(37)	(41)	(41)	(41)	(38)	(38)	(38)	(41)	(40)	(40)
Debt securities	183,300	(214,371)	(219,816)	(208,329)	(220,996)	(244,643)	(228,400)	(223,762)	(210,343)	(205,795)	(229,841)	(214,371)	(230,495)	(217,464)
MFI loans and other liabilities	7,911	(10,033)	(8,131)	(8,133)	(8,159)	(8,911)	(8,984)	(8,992)	(8,530)	(8,490)	(8,549)	(10,033)	(9,955)	(9,995)
With payment due in more than one year	1,674,334	(1,702,606)	(1,695,208)	(1,711,101)	(1,709,249)	(1,695,253)	(1,716,215)	(1,691,927)	(1,695,906)	(1,712,107)	(1,697,091)	(1,702,606)	(1,709,067)	(1,712,786)
Currency and deposits	733	(611)	(709)	(704)	(698)	(689)	(684)	(679)	(677)	(672)	(668)	(611)	(607)	(603)
Debt securities	1,523,886	(1,550,971)	(1,542,174)	(1,558,031)	(1,555,695)	(1,545,515)	(1,565,259)	(1,540,845)	(1,544,076)	(1,560,993)	(1,544,935)	(1,550,971)	(1,558,610)	(1,561,736)
MFI loans and other liabilities	149,716	(151,023)	(152,324)	(152,366)	(152,855)	(149,048)	(150,272)	(150,403)	(151,153)	(150,442)	(151,489)	(151,023)	(149,851)	(150,448)
By instrument														
Currency and deposits	178,270	(173,376)	(176,594)	(174,549)	(174,526)	(172,169)	(172,908)	(172,365)	(171,230)	(172,303)	(170,264)	(173,376)	(175,719)	(173,813)
Debt securities	1,822,218	(1,872,368)	(1,880,700)	(1,885,241)	(1,895,431)	(1,908,055)	(1,910,984)	(1,881,656)	(1,870,722)	(1,881,645)	(1,889,026)	(1,872,368)	(1,903,387)	(1,893,680)
MFI loans and other liabilities	172,362	(172,165)	(173,922)	(173,404)	(174,099)	(170,777)	(172,271)	(171,239)	(171,280)	(170,362)	(171,825)	(172,165)	(171,731)	(172,639)
By currency of denomination														
Domestic currency	2,169,370	(2,214,473)	(2,227,857)	(2,229,835)	(2,240,644)	(2,247,672)	(2,252,839)	(2,221,943)	(2,209,924)	(2,220,975)	(2,227,703)	(2,214,473)	(2,247,443)	(2,236,706)
Foreign currency	3,480	(3,436)	(3,359)	(3,359)	(3,412)	(3,330)	(3,323)	(3,316)	(3,308)	(3,334)	(3,412)	(3,436)	(3,394)	(3,426)
By residence of the creditor														
Domestic creditors	1,431,768	(1,491,231)	(1,453,846)	(1,479,315)	(1,485,704)	(1,493,952)	(1,497,248)	(1,482,050)	(1,477,096)	(1,486,383)	(1,480,971)	(1,491,231)	(1,523,609)	
Foreign creditors	741,082	(726,678)	(777,370)	(753,879)	(758,352)	(757,050)	(758,914)	(743,209)	(736,136)	(737,926)	(750,144)	(726,678)	(727,228)	

Table 9

Access to data: <u>TCCE0375</u>

#### Central government debt: by original maturity, instrument, currency of denomination and residence of the creditors

, , , , , , , , , , , , , , , , , , , ,			1	1					T				1	
	2015	2016	2016 Mar.	2016 Apr.	2016 May	2016 June	2016 July	2016 Aug.	2016 Sept.	2016 Oct.	2016 Nov.	2016 Dec.	2017 Jan.	2017 Feb.
Central government debt	2,089,073	(2,138,135)	(2,146,997)	(2,148,538)	(2,159,007)	(2,168,540)	(2,173,639)	(2,143,180)	(2,130,893)	(2,143,072)	(2,149,992)	(2,138,135)	(2,171,613)	(2,160,135)
By maturity														
Short-term by original maturity	299,994	(284,818)	(300,638)	(297,934)	(297,848)	(294,774)	(295,131)	(293,642)	(291,165)	(291,441)	(289,137)	(284,818)	(295,389)	(293,454)
Currency and deposits	177,499	(172,725)	(175,847)	(173,808)	(173,790)	(171,439)	(172,182)	(171,645)	(170,515)	(171,593)	(169,559)	(172,725)	(175,072)	(173,171)
Debt securities	115,057	(107,106)	(118,732)	(118,905)	(118,759)	(117,918)	(117,339)	(117,064)	(116,316)	(114,868)	(114,262)	(107,106)	(114,324)	(114,522)
MFI loans and other liabilities	7,439	(4,988)	(6,059)	(5,220)	(5,299)	(5,417)	(5,610)	(4,933)	(4,334)	(4,981)	(5,316)	(4,988)	(5,994)	(5,762)
Long-term by original maturity	1,789,079	(1,853,317)	(1,846,359)	(1,850,605)	(1,861,159)	(1,873,766)	(1,878,508)	(1,849,538)	(1,839,728)	(1,851,631)	(1,860,856)	(1,853,317)	(1,876,224)	(1,866,681)
With payment due in one year or less	186,966	(219,520)	(223,523)	(212,086)	(224,728)	(248,810)	(232,689)	(228,062)	(214,445)	(209,900)	(233,930)	(219,520)	(235,558)	(222,595)
Currency and deposits	39	(41)	(38)	(38)	(37)	(41)	(41)	(41)	(38)	(38)	(38)	(41)	(40)	(40)
Debt securities	182,467	(213,690)	(218,859)	(207,431)	(220,071)	(243,707)	(227,508)	(222,878)	(209,522)	(205,006)	(228,974)	(213,690)	(229,791)	(216,814)
MFI loans and other liabilities	4,461	(5,789)	(4,626)	(4,617)	(4,620)	(5,062)	(5,141)	(5,144)	(4,885)	(4,856)	(4,918)	(5,789)	(5,727)	(5,740)
With payment due in more than one year	1,602,113	(1,633,797)	(1,622,836)	(1,638,519)	(1,636,431)	(1,624,957)	(1,645,819)	(1,621,476)	(1,625,283)	(1,641,731)	(1,626,926)	(1,633,797)	(1,640,666)	(1,644,086)
Currency and deposits	733	(611)	(709)	(704)	(698)	(689)	(684)	(679)	(677)	(672)	(668)	(611)	(607)	(603)
Debt securities	1,516,959	(1,546,045)	(1,535,459)	(1,551,315)	(1,549,180)	(1,539,604)	(1,559,141)	(1,534,755)	(1,538,050)	(1,555,010)	(1,539,105)	(1,546,045)	(1,553,850)	(1,557,073)
MFI loans and other liabilities	84,421	(87,141)	(86,668)	(86,501)	(86,553)	(84,664)	(85,994)	(86,042)	(86,556)	(86,049)	(87,153)	(87,141)	(86,209)	(86,411)
By instrument														
Currency and deposits	178,270	(173,376)	(176,594)	(174,549)	(174,526)	(172,169)	(172,908)	(172,365)	(171,230)	(172,303)	(170,264)	(173,376)	(175,719)	(173,813)
Debt securities	1,814,482	(1,866,841)	(1,873,050)	(1,877,651)	(1,888,010)	(1,901,229)	(1,903,987)	(1,874,696)	(1,863,889)	(1,874,884)	(1,882,341)	(1,866,841)	(1,897,964)	(1,888,409)
MFI loans and other liabilities	96,321	(97,918)	(97,353)	(96,338)	(96,471)	(95,142)	(96,745)	(96,119)	(95,775)	(95,886)	(97,387)	(97,918)	(97,930)	(97,913)
By currency of denomination														
Domestic currency	2,085,754	(2,134,767)	(2,143,793)	(2,145,333)	(2,155,750)	(2,165,323)	(2,170,431)	(2,139,976)	(2,127,699)	(2,139,852)	(2,146,696)	(2,134,767)	(2,168,289)	(2,156,777)
Foreign currency	3,319	(3,368)	(3,204)	(3,205)	(3,257)	(3,217)	(3,209)	(3,204)	(3,194)	(3,221)	(3,297)	(3,368)	(3,324)	(3,358)
By residence of the creditor														
Domestic creditors	1,356,667	(1,418,380)	(1,378,481)	(1,403,496)	(1,409,442)	(1,419,625)	(1,422,833)	(1,408,071)	(1,403,349)	(1,413,722)	(1,408,392)	(1,418,380)	(1,451,275)	
Foreign creditors	732,406	(719,755)	(768,516)	(745,043)	(749,565)	(748,915)	(750,806)	(735,109)	(727,544)	(729,350)	(741,601)	(719,755)	(720,338)	

Table 10

Access to data: <u>TCCE0250</u>

## Local government debt: by subsector and instrument

	Regions an	nd autonomou	s provinces		Provinces			Municipalities			
	of w		hich:		of which:			of which:		Other	Local government
		Securities	MFI		Securities	MFI		Securities	MFI	entities	debt
2015	31,977	7,755	20,452	7,801	2,634	5,121	42,153	6,452	34,541	10,991	92,922
2016	(31,511)	(6,579)	(21,261)	(7,532)	(2,471)	(5,033)	(40,906)	(6,019)	(33,798)	(9,373)	(89,322)
2015 - Mar	35,081	10,959	20,349	7,953	2,764	5,135	44,454	6,831	36,549	12,335	99,823
Apr	34,926	10,902	20,416	7,944	2,762	5,129	44,674	6,818	36,880	12,416	99,960
May	35,206	10,808	20,761	7,936	2,751	5,134	44,788	6,805	37,037	12,533	100,463
June	34,744	10,595	20,404	7,890	2,709	5,132	43,048	6,671	35,305	12,352	98,034
July	34,256	10,585	20,048	7,873	2,697	5,122	42,835	6,644	35,222	11,981	96,944
Aug	34,144	10,547	19,978	7,868	2,696	5,119	43,075	6,636	35,510	11,405	96,492
Sept	34,282	10,543	19,998	7,881	2,687	5,138	42,924	6,610	35,249	11,287	96,374
Oct	33,923	10,500	19,832	7,880	2,686	5,144	42,985	6,597	35,439	11,033	95,821
Nov	34,331	10,422	20,333	7,897	2,674	5,173	43,069	6,586	35,578	11,163	96,459
Dec	31,977	7,755	20,452	7,801	2,634	5,121	42,153	6,452	34,541	10,991	92,922
2016 - Jan	(31,361)	(7,742)	(20,019)	(7,781)	(2,621)	(5,116)	(42,095)	(6,426)	(34,622)	(11,416)	(92,652)
Feb	(30,937)	(7,735)	(19,659)	(7,795)	(2,617)	(5,137)	(42,586)	(6,419)	(35,176)	(11,480)	(92,798)
Mar	(31,044)	(7,727)	(19,651)	(7,788)	(2,612)	(5,135)	(42,851)	(6,395)	(35,354)	(11,145)	(92,827)
Apr	(30,986)	(7,693)	(19,743)	(7,795)	(2,609)	(5,147)	(43,068)	(6,382)	(35,688)	(11,372)	(93,222)
May	(30,993)	(7,593)	(19,870)	(7,779)	(2,598)	(5,147)	(43,487)	(6,369)	(36,137)	(11,374)	(93,633)
June	(30,827)	(7,452)	(19,695)	(7,697)	(2,554)	(5,113)	(41,893)	(6,232)	(34,628)	(10,938)	(91,354)
July	(30,652)	(7,440)	(19,739)	(7,657)	(2,538)	(5,089)	(41,580)	(6,206)	(34,453)	(11,285)	(91,173)
Aug	(30,603)	(7,425)	(19,675)	(7,659)	(2,537)	(5,094)	(41,717)	(6,199)	(34,638)	(10,831)	(90,809)
Sept	(30,939)	(7,421)	(19,806)	(7,630)	(2,533)	(5,069)	(41,994)	(6,174)	(34,846)	(10,651)	(91,214)
Oct	(30,638)	(7,388)	(19,733)	(7,624)	(2,531)	(5,066)	(41,878)	(6,161)	(34,781)	(10,002)	(90,142)
Nov	(30,625)	(7,319)	(19,793)	(7,623)	(2,519)	(5,076)	(41,608)	(6,150)	(34,553)	(10,160)	(90,015)
Dec	(31,511)	(6,579)	(21,261)	(7,532)	(2,471)	(5,033)	(40,906)	(6,019)	(33,798)	(9,373)	(89,322)
2017 - Jan	(30,562)	(6,569)	(20,481)	(7,546)	(2,458)	(5,059)	(40,780)	(5,992)	(33,763)	(9,852)	(88,740)
Feb	(30,815)	(6,564)	(20,739)	(7,524)	(2,457)	(5,039)	(41,242)	(5,986)	(34,279)	(10,061)	(89,641)

Table 11

Access to data: <u>TCCE0275</u>

## Local government debt: by geographical area

(millions of euros)							
	North-West	North-East	Centre	South	Islands	Local government debt	
2015	27,150	12,611	23,671	20,945	8,545	92,922	
2016	(26,141)	(11,696)	(23,180)	(20,040)	(8,267)	(89,322)	
2015 - Mar	28,799	13,649	25,008	22,311	10,056	99,823	
Apr	28,863	13,625	25,096	22,435	9,942	99,960	
May	29,015	13,569	25,233	22,484	10,162	100,463	
June	28,229	13,060	24,839	22,006	9,901	98,034	
July	27,822	12,994	24,446	22,135	9,549	96,944	
Aug	27,861	12,974	24,543	22,052	9,062	96,492	
Sept	27,805	13,034	24,622	21,816	9,097	96,374	
Oct	27,677	13,056	24,068	21,938	9,081	95,821	
Nov	27,855	12,929	24,463	21,986	9,226	96,459	
Dec	27,150	12,611	23,671	20,945	8,545	92,922	
2016 - Jan	(27,605)	(12,655)	(23,285)	(20,503)	(8,604)	(92,652)	
Feb	(27,613)	(12,679)	(23,368)	(20,513)	(8,625)	(92,798)	
Mar	(27,388)	(12,634)	(23,663)	(20,553)	(8,590)	(92,827)	
Apr	(27,612)	(12,642)	(23,607)	(20,652)	(8,708)	(93,222)	
May	(27,729)	(12,602)	(23,873)	(20,748)	(8,681)	(93,633)	
June	(27,010)	(12,257)	(23,443)	(20,264)	(8,382)	(91,354)	
July	(27,042)	(12,208)	(23,354)	(20,135)	(8,434)	(91,173)	
Aug	(26,933)	(12,053)	(23,395)	(20,074)	(8,355)	(90,809)	
Sept	(27,314)	(12,088)	(23,318)	(20,092)	(8,401)	(91,214)	
Oct	(26,751)	(11,986)	(23,104)	(19,965)	(8,337)	(90,142)	
Nov	(26,796)	(12,025)	(23,022)	(19,863)	(8,309)	(90,015)	
Dec	(26,141)	(11,696)	(23,180)	(20,040)	(8,267)	(89,322)	
2017 - Jan	(26,078)	(11,629)	(23,271)	(19,459)	(8,303)	(88,740)	
Feb	(26,754)	(11,664)	(23,148)	(19,583)	(8,492)	(89,641)	

Table 12

Access to data: TCCE0300

## General government debt, deposits and other assets

				Treasury's liquid balances  of which:								
		General government debt			hald with the Donk of Italy		reactificati	Investments	General government debt net of Treasury's liquid	Deposits held with resident MFIs net of liquidity	States (bilateral or	Contribution to ESM paid- in capital
					Treasury payments account	Other deposits	of government securities	of liquidity	balances	transactions	through EFSF)	iii Sapital
2015		2,172,850	35,706	5,194	4,752	442	513	30,000	2,137,144	26,911	43,901	14,331
2016		(2,217,909)	(43,085)	(10,084)	9,734	(350)	1	33,000	(2,174,825)	(29,905)	(43,901)	(14,331
2015	- Mar.	2,186,731	78,919	15,084	14,473	611	5	63,830	2,107,812	23,246	43,901	14,33
	Apr.	2,197,236	83,093	25,457	24,933	524	5	57,630	2,114,143	23,642	43,901	14,33
	May	2,220,634	100,932	41,944	41,357	586	2,558	56,430	2,119,702	25,198	43,901	14,331
	June	2,206,109	100,936	41,348	40,815	532	2,558	57,030	2,105,173	25,496	43,901	14,33
	July	2,201,694	96,205	36,446	36,036	411	2,558	57,200	2,105,489	26,617	43,901	14,33
	Aug.	2,186,559	73,717	12,459	12,048	411	2,558	58,700	2,112,842	27,006	43,901	14,33
	Sept.	2,193,518	64,016	7,658	7,249	409	2,558	53,800	2,129,502	27,279	43,901	14,33
	Oct.	2,213,491	81,719	25,071	24,584	487	3,948	52,700	2,131,772	29,305	43,901	14,33
	Nov.	2,217,389	74,447	23,446	22,978	468	1	51,000	2,142,942	30,232	43,901	14,33
	Dec.	2,172,850	35,706	5,194	4,752	442	513	30,000	2,137,144	26,911	43,901	14,33
2016	- Jan.	(2,195,101)	(63,508)	(10,926)	10,493	(432)	513	52,070	(2,131,593)	(26,474)	(43,901)	(14,331
	Feb.	(2,216,562)	(74,674)	(21,591)	21,183	(408)	513	52,570	(2,141,888)	(27,640)	(43,901)	(14,331
	Mar.	(2,231,216)	(69,955)	(11,708)	11,350	(359)	3,627	54,620	(2,161,261)	(27,372)	(43,901)	(14,331
	Apr.	(2,233,194)	(64,742)	(13,371)	13,021	(350)	2	51,370	(2,168,452)	(27,909)	(43,901)	(14,331
	May	(2,244,056)	(72,718)	(26,146)	25,788	(358)	2	46,570	(2,171,338)	(29,905)	(43,901)	(14,331
	June	(2,251,002)	(92,487)	(36,415)	36,070	(345)	2	56,070	(2,158,515)	(29,034)	(43,901)	(14,331
	July	(2,256,162)	(101,025)	(54,465)	54,112	(352)	1	46,560	(2,155,137)	(30,982)	(43,901)	(14,331
	Aug.	(2,225,259)	(64,635)	(18,634)	18,294	(340)	1	46,000	(2,160,624)	(32,142)	(43,901)	(14,331
	Sept.	(2,213,232)	(39,294)	(6,745)	6,369	(375)	490	32,060	(2,173,937)	(31,211)	(43,901)	(14,331
	Oct.	(2,224,309)	(47,668)	(11,618)	11,237	(381)	490	35,560	(2,176,641)	(31,710)	(43,901)	(14,331
	Nov.	(2,231,115)	(46,059)	(12,998)	12,612	(386)	1	33,060	(2,185,056)	(33,451)	(43,901)	(14,331
	Dec.	(2,217,909)	(43,085)	(10,084)	9,734	(350)	1	33,000	(2,174,825)	(29,905)	(43,901)	(14,331
2017	- Jan.	(2,250,837)	(77,430)	(41,510)	41,174	(337)		35,920	(2,173,406)	(29,938)	(43,901)	(14,331
	Feb.	(2,240,132)	(56,761)	(20,755)	20,427	(328)	16	35,990	(2,183,371)	(31,442)	(43,901)	(14,331

#### Methodological appendix

#### **General indications**

This publication contains figures on the borrowing requirement and debt of general government and its subsectors (central government, local government and social security institutions).

The borrowing requirement does not coincide with the change in the debt mainly owing to the different ways in which Treasury's liquid balances (general government deposits held with the Bank of Italy and Treasury's investments of liquidity) are treated; in fact the borrowing requirement is obtained as the change in the debt net of Treasury's liquid balances. The borrowing requirement and the debt also differ as a consequence of the different accounting standards applied in calculating the two aggregates. In particular: a) in the borrowing requirement issues of securities apart from BOTs are valued net of issue discounts, whereas they are included in the debt at nominal value; and b) in the borrowing requirement liabilities denominated in foreign currencies are converted using the exchange rate obtaining at the transaction settlement date, whereas in the debt they are converted using the end-of-period exchange rate. The formation of the central government borrowing requirement includes transactions with other general government entities; consequently, the borrowing requirements of local government and the social security institutions corresponds exclusively to their additional financing needs with respect to those met by state transfers.

General government debt consists of all the sector's financial liabilities valued at their face value. It is consolidated between and within the subsectors. In other words it excludes liabilities that are assets, consisting of the same instruments, of entities belonging to general government, in line with the definition adopted for the European Economic and Monetary Union's excessive deficit procedure. The aggregate is calculated according to the methodological criteria established in European Council Regulation no. 479/2009 by summing the following categories of financial liabilities: currency and deposits; non-equity securities and loans. Loans from monetary financial institutions are allocated to the general government subsector the final borrower belongs to, i.e. that of the entity required to repay the loan and not that of the entity to which it is disbursed.

Table TCCE0100 provides information about the formation of the central government borrowing requirement, starting from the state budget balance calculated as the balance on a cash basis of current and capital items (except for changes in Treasury's liquid balances); borrowing transactions are thus excluded. The change in treasury accounts balance is calculated as difference between the central government borrowing requirement (calculated on the financing side), with the sign reversed, and the state budget balance. As a memorandum item the table shows the extraordinary revenues arising primarily in connection with privatizations.

Table TCCE0125 shows a breakdown of the general government borrowing requirement by instrument.

Table TCCE0155 shows the breakdown of the general government borrowing requirement by subsector.

Table TCCE0175 shows the breakdown of general government debt by instrument along the same lines as for the borrowing requirement. Securities are divided by maturity, with an indication of the variable rate component. The share of foreign currency debt is also shown.

Table TCCE0200 shows the distribution of general government debt among the following holding sectors: Bank of Italy, other resident monetary financial institutions, resident financial institutions, other residents and non-residents.

Table TCCE0225 shows the distribution of general government debt among the different subsectors. Both the unconsolidated and the consolidated debt of each sector are reported.

Tables TCCE0250 and TCCE0275 cover local government debt. They analyze the debt by subsector (regions and autonomous provinces, provinces, municipalities and other entities) and instrument and by geographical area (north-west, north-east, centre, south and islands).

Table TCCE0300 shows general government debt together with Treasury's liquid balances (deposits held with the Bank of Italy and Treasury liquidity investments), general government deposits held with resident monetary financial institutions (net of Treasury liquidity investments), loans granted to countries belonging to the Economic and Monetary Union (both bilaterally and via the European Financial Stability Facility) and the Italian contribution to the capital of the European Stability Mechanim. The table also shows the debt net of Treasury's liquid balances.

Table TCCE0325 shows the breakdown of general government debt by residual maturity, with an indication of the variable rate component; the average residual maturity of the debt is also shown (in years).

Tables TCCE0350 and TCCE0375 show, for general government and central government respectively, the breakdown of debt by original maturity, instrument, currency and holders' residence.

In addition to this supplement, the historical series are also available in the electronic Statistical Database (BDS) in the Statistics section of the Bank of Italy's website (infostat.bancaditalia.it/inquiry).

#### Notes to the tables

The order of the tables in the following notes is based on their code numbers. The notes to each table are set out below, together with references to the Notes to the classification variables section where appropriate.

# TCCE0100 - Formation of the central government borrowing requirement

S857863M - Tax collection accounts

The amounts shown under this heading are the changes in the balance of taxes paid to the Treasury

using the single mandate procedure and waiting to be allocated, with reference to central government taxes, Irap due to the regions and social security contributions due to INPS. A negative value indicates that the total amount allocated during the month exceeded the taxes and contributions actually paid to the Treasury and vice

versa.

S916545M - Privatization receipts and other extraordinary revenue

The series includes receipts deriving from the privatization of public enterprises and some items of extraordinary revenue, such as extraordinary dividends paid by public enterprises (associated with the disposal of assets; so-called super dividends) and the proceeds of the sale of UMTS licences. It also includes proceeds from the reimbursement of the financial instruments issued by banks and subscribed by the Ministry of the Economy and Finance in the context of the measures to support the financial system (Laws 2/2009 and 135/2012).

S794710M - Central Government: financing of the gross borrowing requirement

Balance of the change in central government liabilities, excluding those that are assets of general government entities, and the change in Treasury's liquid balances. State transfers to other general government entities contribute to the formation of the central government borrowing requirement. The series includes liabilities connected with loans granted to countries belonging to the Economic and Monetary Union via the European Financial Stability Facility.

S070207M - Central Government: balance of treasury account (deficit: -)

The difference between the central government borrowing requirement (calculated on the financing side), with the sign reversed, and the state budget balance. The series consists primarily of two components: i) the balance of treasury's receipt not yet accounted for in the state budget and payments accounted for in the state budget but not yet disbursed (with the exception of borrowing transactions); 2) the balance of receipts and payments that pass through the treasury accounts carried out by government entities other than the state.

#### S428475M - State budget: tax revenue

Tax revenue refers to the amounts allocated each month to the relevant chapters of the state budget. It should be noted that as of 1998, with the introduction of the unified tax payment form and the single mandate procedure, the time taxes are paid to the Treasury is not the same as the time they are allocated; in some

cases amounts may be paid in one month and allocated in another. Tax revenue is not adjusted for tax refunds (included in the budget under payments) and includes VAT accruing to the European Union. The monthly figures are consistent with those published by the Ministry for the Economy and Finance in "Conto riassuntivo del Tesoro", except that they are net of accounting transactions with the following regions: Sicily, Sardinia, since 2009 Friuli-Venezia Giulia and since 2012 Trentino-Alto Adige and autonomous provinces of Trento and Bolzano.

S072090M - State budget: balance between revenue and expenditure (deficit: -)

Balance on a cash basis of state budget current and capital items (except for changes in Treasury's liquid balances); the state budget balance excludes borrowing transactions.

# TCCE0125 - Financing of the general government borrowing requirement: by instrument

S129640M - General Government: currency and deposits (liabilities) in domestic currency - changes

Changes in Post Office funds, coins in circulation and deposits held with the Treasury by entities outside general government. As of December 2003, following the exclusion of Cassa Depositi e Prestiti from general government, Post Office funds include only the part pertaining to Ministry for the Economy and Finance.

S492133M - General Government:investments of liquid assets - changes

The change in the amounts of operations on behalf of the Treasury (OPTES) involving the investment of Treasury funds with the banking system (Decree of the Ministry for the Economy and Finance 25391, 25 october 2011). These operations are carried out by way of auctions or bilateral negotiation.

S191484M - General Government: Change in Treasury's liquid balances

The change in the Treasury payments account (Law 483/1993 and Ministerial Decree of 19.09.2005), the sinking fund for the redemption of government securities (Law 432/1993 as amended by Decree Law 436/1994, reiterated several times and ratified by Law 110/1996), other deposits held with the Bank of Italy including time deposits, operations on behalf of the Treasury (OPTES) involving the investment of

Treasury funds with the banking system (Decree of the Ministry for the Economy and Finance 25391, 25 october 2011) and, until November 1994, the Treasury's current account with the Bank of Italy and of the provisional account (Law 483/1993).

S173286M - General Government:post office funds - changes

Change in Post Office funds. As of December 2003, following the exclusion of Cassa Depositi e Prestiti from general government, Post Office funds include only the part pertaining to Ministry for the Economy and Finance.

S151658M - General Government:short-term securities - net issues

Net issues of securities with an initial maturity equal to or less than one year made by general government and not subscribed by general government entities. Gross issues are valued net of issue discounts, except for BOTs, which are included at nominal value; redemptions are included at nominal value, except for commercial paper for which the net proceeds at issuanceare included. For securities denominated in foreign currencies, the conversion is made using the exchange rate obtaining on the issue/redemption date; account is also taken of possible operations of cross currency swaps.

S189357M - General Government:medium and long-term securities - net issues

Net issues of securities with an initial maturity of more than one year made by general government and not subscribed by general government entities. Gross issues are valued net of issue discounts; redemptions are included at nominal value, except for CTZs, for which the net proceeds at issuance are included. For securities denominated in foreign currencies, the conversion is made using the exchange rate obtaining on the issue/redemption date; account is also taken of possible operations of cross currency swaps. The series also includes securities issued for the settlement of past debts, those issued by former autonomous government agencies to be redeemed by the state, those issued in December 1993 to establish the Treasury payments account at the Bank of Italy pursuant to Law 483/1993 and those issued in November 1994 to consolidate the suspense account referred to in the Ministerial Decree of 15.11.1994

(76.206 trillion lire); the latter securities, initially held in the Bank of Italy's portfolio, were the subject of a bond conversion transaction in December 2002. Following the decisions of Eurostat announced on 23 May 2005, the series includes securities issued by Infrastrutture S.p.A. to finance the construction of high-speed railway infrastructure.

S767399M - General Government: other financing - changes

The change in liabilities other than currency and deposits, securities and IMF loans. This item mainly includes the change in liabilities associated with: securitization transactions (for the part considered to be loan according to European statistics rules); publicprivate partnership (PPP); loans granted to countries belonging to the Economic and Monetary Union via the European Financial Stability Facility; assignments without recourse to non-bank financial intermediaries (following Eurostat's decision of 31 July 2012). As of December 2003, following the exclusion of Cassa depositi e prestiti S.p.A. from general government, up to August 2006 (when the Cassa depositi e prestiti has been included in the IFM sector), the series includes the loans disbursed by Cassa depositi e prestiti S.p.A. to general government (the specific-purpose loans are included net of the part not yet disbursed by Cassa Depositi e Prestiti S.p.A. and reported in the deposits in the supervisory reports).

S848329M - General Government: net disbursements of loans by other monetary financial institutions

Net disbursements of loans to general government by monetary financial institutions, the European Investment Bank and, as of September 2006 (when Cassa Depositi e Prestiti has been included in the IFM sector), Cassa Depositi e Prestiti S.p.A. (the specificpurpose loans are included net of the part not yet disbursed by Cassa Depositi e Prestiti S.p.A. and reported in the deposits in the supervisory reports). Loans denominated in foreign currencies are converted using the exchange rate obtaining on the transaction settlement date; account is also taken of possible operations of cross currency swaps. Following the decisions of Eurostat announced on 23 May 2005, the series includes loans disbursed to Infrastrutture S.p.A. to finance the construction of high-speed railway infrastructure.

S029605M - General Government: financing of the gross borrowing requirement

Difference between the change in the general government financial liabilities (excluding those that are assets of general government entities) and the change in Treasury's liquid balances. The series includes liabilities connected with loans granted to countries belonging to the Economic and Monetary Union via the European Financial Stability Facility.

S969486M - General Government:transactions in debt instruments

The change in general government financial liabilities, excluding those that are assets of general government entities.

# TCCE0155 - Financing of the general government borrowing requirement: by subsector

S029605M - General Government: financing of the gross borrowing requirement

Difference between the change in the general government financial liabilities (excluding those that are assets of general government entities) and the change in Treasury's liquid balances. The series includes liabilities connected with loans granted to countries belonging to the Economic and Monetary Union via the European Financial Stability Facility.

S112869M - Central Government: securities - net issues

Net issues of securities made by central government and not subscribed by general government entities. Gross issues are valued net of issue, except for BOTs, which are included at nominal value; redemptions are included at nominal value, except for commercial paper and CTZs, for which the net proceeds at issuance are included. For securities denominated in foreign currencies, the conversion is made using the exchange rate obtaining on the issue/ redemption date; account is also taken of possible operations of cross currency swaps. The series also includes securities issued for the settlement of past debts, those issued by former autonomous government agencies to be redeemed by the state, those issued in December 1993 to establish the Treasury payments account at the Bank of Italy pursuant to Law 483/1993 and those issued in November 1994 to consolidate the suspense account referred to in the Ministerial Decree of 15.11.1994 (76.206 trillion lire); the latter securities.

initially held in the Bank of Italy's portfolio, were the subject of a bond conversion transaction in December 2002. Following the decisions of Eurostat announced on 23 May 2005, the series includes securities issued by Infrastrutture S.p.A. to finance the construction of high-speed railway infrastructure.

S008424M - Central Government: net disbursements of loans by other monetary financial institutions

Net disbursements of loans by monetary financial institutions, the European Investment Bank and, as of September 2006 (when the Cassa depositi e prestiti has been included in the IFM sector), Cassa Depositi e Prestiti S.p.A (the specific-purpose loans are included net of the part not yet disbursed by Cassa Depositi e Prestiti S.p.A. and reported in the deposits in the supervisory reports), to be redeemed by central government. Loans denominated in foreign currencies are converted using the exchange rate obtaining on the transaction settlement date; account is also taken of possible operations of cross currency swaps. Following the decisions of Eurostat announced on 23 May 2005, the series includes loans disbursed to Infrastrutture S.p.A. to finance the construction of high-speed railway infrastructure.

S794710M - Central Government: financing of the gross borrowing requirement

Balance of the change in central government liabilities, excluding those that are assets of general government entities, and the change in Treasury's liquid balances. State transfers to other general government entities contribute to the formation of the central government borrowing requirement. The series includes liabilities connected with loans granted to countries belonging to the Economic and Monetary Union via the European Financial Stability Facility.

S173815M - Local Government: securities - net issues

Net issues of securities made by local government and not subscribed by general government entities. Gross issues are valued net of issue discounts; redemptions are included at nominal value. For securities denominated in foreign currencies, the conversion is made using the exchange rate obtaining on the issue/redemption date; account is also taken of possible operations of cross currency swaps.

S047996M - Local Government: net disbursements of loans by other monetary financial institutions

Net disbursements of loans by monetary financial institutions, the European Investment Bank and, as of September 2006 (when the Cassa depositi e prestiti has been included in the IFM sector), Cassa Depositi e Prestiti S.p.A. (the specific-purpose loans are included net of the part not yet disbursed by Cassa Depositi e Prestiti S.p.A. and reported in the deposits in the supervisory reports) to be redeemed by local government. Loans denominated in foreign currencies are converted using the exchange rate obtaining on the transaction settlement date; account is also taken of possible operations of cross currency swaps.

S855825M - Local Government: financing of the additional gross borrowing requirements after consolidation

Change in local government liabilities, excluding those that are assets of general government entities. It reflects exclusively the need for additional financing with respect to that provided by state transfers.

S873945M - Social security institutions: financing of the additional gross borrowing requirement after consolidation

Change in social security institutions liabilities, excluding those that are assets of general government entities. It reflects exclusively the need for additional financing with respect to provided by state transfers.

# TCCE0175 - General government debt: by instrument

S944476M - General Government: currency and deposits (liabilities) in domestic currency

Post Office funds, coins in circulation and deposits held with the Treasury by entities outside general government. As of December 2003, following the exclusion of Cassa Depositi e Prestiti from general government, Post Office funds include only the part pertaining to Ministry for the Economy and Finance. This comprises ordinary and fixed-term post office savings certificates, and Post Office current accounts. Following the decisions of Eurostat announced on 23 May 2005, the series includes the prepayments of taxes by tax collection agencies (Decree Law 341/2003 ratified by Law 31/2004 and Decree Law 282/2004 ratified by Law 307/2004).

S592437M - General Government: post office funds As of December 2003, following the exclusion of

Cassa depositi e prestiti from general government, Post Office funds include only the part pertaining to Ministry for the Economy and Finance. This comprises ordinary and fixed-term post office savings certificates, and Post Office current accounts.

S571730M - General Government: short-term securities

Securities with an initial maturity equal to or less than one year issued by general government and not subscribed by general government entities. The securities are included at nominal value. For securities denominated in foreign currencies, the conversion is made using the end-of- period exchange rate. Account is also taken of swaps.

S605216M - General Government: medium and long-term securities

Securities with an initial maturity of more than one year issued by general government and not subscribed by general government entities. The securities are included at nominal value. For securities denominated in foreign currencies, the conversion is made using the end-of- period exchange rate. Account is also taken of swaps. The series also includes securities issued for the settlement of past debts, those issued by former autonomous government agencies to be redeemed by the state and those issued in December 1993 to establish the Treasury payments account at the Bank of Italy pursuant to Law 483/1993 and those issued in November 1994 to consolidate the suspense account referred to in the Ministerial Decree of 15.11.1994 (76.206 trillion lire); the latter securities, initially held in the Bank of Italy's portfolio, were the subject of a bond conversion transaction in December 2002. Following the decisions of Eurostat announced on 23 May 2005, the series includes securities issued by Infrastrutture S.p.A. to finance the construction of high-speed railway infrastructure.

#### S989347M - General Government: other liabilities

Liabilities to the Bank of Italy and the proceeds of securitizations for the part considered to be loans according to the criteria established by Eurostat. As of December 2003, following the exclusion of Cassa Depositi e Prestiti S.p.A. from general government, up to August 2006, the series includes the loans disbursed by Cassa Depositi e Prestiti S.p.A. to general government net of the part of the specific purpose loans not yet disbursed and included in the deposits in the

supervisory reports. The series also includes liabilities connected with loans granted to countries belonging to the Economic and Monetary Union via the European Financial Stability Facility and following Eurostat's decision of 31 July 2012, as of December 1997, the series includes assignments without recourse to non-bank financial intermediaries.

S352384M - General Government: loans from other monetary financial institutions

Loans disbursed to general government by resident monetary financial institutions, the European Investment Bank and, as of September 2006, Cassa Depositi e Prestiti S.p.A.. Loans denominated in foreign currencies are converted using the end-of-period exchange rate. Following the decisions of Eurostat announced on 23 May 2005, the series includes loans raised by Infrastrutture S.p.A. to finance the construction of high-speed railway infrastructure, net of the part of the specific-purpose loans not yet disbursed by Cassa Depositi e Prestiti S.p.A. and included in the deposits in the supervisory reports.

S319464M - General Government: gross debt

The sum of general government financial liabilities, excluding those that are assets of general government entities. The aggregate is calculated according to the methodological criteria established in European Council Regulation no. 479/2009.

S050580M - General Government: gross debt with initial maturity > 1 year

The sum of general government financial liabilities with initial maturity of more than one year, excluding those that are assets of general government entities. The aggregate is calculated according to the methodological criteria established in European Council Regulation no. 479/2009.

S432714M - General Government: other variable interest rate instruments with initial maturity over 1 year

The sum of general government variable rate financial liabilities with initial maturity of more than one year, excluding those that are assets of general government entities. The aggregate is calculated according to the methodological criteria established in European Council Regulation no. 479/2009.

S016663M - General Government: gross debt denominated in foreign currencies

The sum of general government financial liabilities denominated in foreign currency, excluding those that are assets of entities belonging to the same sector. The aggregate is calculated in accordance with the methods laid down in Council Regulation (EC) No. 479/2009.

S441461M - Central Government: liabilities connected with medium and long-term loans in domestic currency from European Financial Stability Facility (EFSF)

Liabilities connected with loans granted to countries belonging to the Economic and Monetary Union via the European Financial Stability Facility.

# TCCE0200 - General government debt: by holding sector

S188615M - General Government: securities held by Central bank

The share of securities issued by general government held by the Bank of Italy. The series includes the securities acquired by the Bank of Italy under the Securities market programme (SMP) and the Public sector purchase programme (PSPP).

S299179M - General Government: securities held by other monetary financial institutions

The share of securities issued by general government held by other monetary financial institutions.

S439258M - General Government: securities held by other financial institutions

The share of securities issued by general government held by other financial institutions.

S586188M - General Government: securities held by non-residents

The share of general government securities held by non- residents. The aggregate is partly estimated on the basis of information contained in the Balance of payment report. As of December 2008, the data are collected on a security-by-security basis, at nominal value and include securities subscribed by the Eurosystem, apart from those held by the Bank of Italy, under the Securities market programme (SMP) and the Public sector purchase programme (PSPP).

S533285M - General Government: securities held by other residents

The share of general government securities held by other residents not belonging to general government. The aggregate is calculated as a residual.

S177952M - General Government: gross debt held by Central bank

The share of general government financial liabilities held by the Bank of Italy. The aggregate is calculated according to the methodological criteria established in European Council Regulation no. 479/2009.

S240301M - General Government: gross debt held by other monetary financial institutions

The share of general government financial liabilities held by other monetary financial institutions. The aggregate is calculated according to the methodological criteria established in European Council Regulation no.479/2009.

S382950M - General Government: gross debt held by other financial institutions

The share of general government financial liabilities held by other financial institutions. The aggregate is calculated according to the methodological criteria established in European Council Regulation no. 479/2009.

S569014M - General Government: gross debt held by non-residents

The share of general government financial liabilities held by non-residents. The aggregate is partly estimated on the basis of information contained in reports for the calculation of the Balance of payment; it includes liabilities connected with loans granted to countries belonging to EMU via the European Financial Stability Facility. The aggregate is calculated according to the methodological criteria established in European Council Regulation no. 479/2009. As of December 2008, the data are collected on a security-by- security basis, at nominal value and include securities subscribed by the Eurosystem, apart from those held by the Bank of Italy, under the Securities market programme (SMP) and the Public sector purchase programme (PSPP).

S501942M - General Government: gross debt held by other residents

The share of general government financial liabilities held by other residents not belonging to general government. The aggregate is calculated as a residual according to the methodological criteria established in European Council Regulation no. 479/2009.

S319464M - General Government: gross debt

The sum of general government financial liabilities, excluding those that are assets of general government entities. The aggregate is calculated according to the methodological criteria established in European Council Regulation no. 479/2009.

# TCCE0225 - General government debt: by subsector

S319464M - General Government: gross debt

The sum of general government financial liabilities, excluding those that are assets of general government entities. The aggregate is calculated according to the methodological criteria established in European Council Regulation no. 479/2009.

S554881M - Central Government: securities

Securities issued by central government and not subscribed by general government entities. They are included at nominal value. For securities denominated in foreign currencies, the conversion is made using the end-of-period exchange rate. Account is also taken of swaps. The series also includes securities issued for the settlement of past debts, those issued by former autonomous government agencies to be redeemed by the state and those issued in December 1993 to establish the Treasury payments account at the Bank of Italy pursuant to Law 483/1993 and those issued in November 1994 to consolidate the suspense account referred to in the Ministerial Decree of 15.11.1994 (76.206 trillion lire); the latter securities, initially held in the Bank of Italy's portfolio, were the subject of a bond conversion transaction in December 2002. Following the decisions of Eurostat announced on 23 May 2005, the series includes securities issued by Infrastrutture S.p.A. to finance the construction of high-speed railway infrastructure.

S288236M - Central Government: loans from other monetary financial institutions

Loans disbursed by resident monetary financial institutions, the European Investment Bank and, as of September 2006, Cassa Depositi e Prestiti S.p.A. to be redeemed by the state. Loans denominated in foreign currencies are converted using the end-of-period exchange rate. Following the decisions of Eurostat announced on 23 May 2005, the series loans raised by Infrastrutture S.p.A. to finance the construction of high-speed railway infrastructure, net of the part of the specific-purpose loans not yet disbursed by Cassa Depositi e Prestiti S.p.A. and included in the deposits in the supervisory reports.

S102740M - Central Government: consolidating items

Central government financial liabilities that are assets of entities belonging to other subsectors of general government. The aggregate is calculated according to the methodological criteria established in European Council Regulation no. 479/2009.

S630911M - Central Government: gross debt

The sum of central government financial liabilities, excluding those that are assets of general government entities. The aggregate is calculated according to the methodological criteria established in European Council Regulation no. 479/2009.

S079329M - Central Government: unconsolidated gross debt

The sum of central government financial liabilities (excluding those held by that subsector), including those that are assets of entities belonging to the other subsectors of general government. The aggregate is calculated according to the methodological criteria established in European Council Regulation no. 479/2009.

S595969M - Local Government: securities

Securities issued by local government and not subscribed by general government entities. They are included at nominal value. For securities denominated in foreign currencies, the conversion is made using the end-of-period exchange rate. Account is also taken of swaps.

\$308890M - Local Government: loans from other monetary financial institutions

Loans disbursed by resident monetary financial institutions, the European Investment Bank and, as of September 2006, Cassa Depositi e Prestiti S.p.A. to be redeemed by local government. Loans denominated in foreign currencies are converted using the end-ofperiod exchange rate, net of the part of the specific-purpose loans not yet disbursed by Cassa Depositi e Prestiti S.p.A. and included in the deposits in the supervisory reports.

S148651M - Local Government: consolidating items

Local government financial liabilities that are assets of entities belonging to the other subsectors of general government. The aggregate is calculated according to the methodological criteria established in European Council Regulation no. 479/2009.

S653442M - Local Government: gross debt

The sum of local government financial liabilities, excluding those that are assets of general government entities. The aggregate is calculated according to the methodological criteria established in European Council Regulation no. 479/2009.

S139396M - Local Government: unconsolidated gross debt

The sum of local government financial liabilities (excluding those held by that subsector), including those that are assets of entities belonging to the other subsectors of general government. The aggregate is calculated according to the methodological criteria established in European Council Regulation no. 479/2009.

S167668M - Social security funds: consolidating items

Financial liabilities of social security institutions that are assets of entities belonging to the other subsectors of general government. The aggregate is calculated according to the methodological criteria established in European Council Regulation no. 479/2009.

S493639M - Social security institutions: gross debt

The sum of the financial liabilities of social security institutions, excluding those that are assets of general government entities. The aggregate is calculated according to the methodological criteria established in European Council Regulation no. 479/2009.

S159481M - Social security institutions: unconsolidated gross debt

The sum of the financial liabilities of social security institutions (excluding those held by that subsector), including those that are assets of entities belonging to the other subsectors of general government. The aggregate is calculated according to the methodological criteria established in European Council Regulation no. 479/2009.

# TCCE0250 - Local government debt: by subsector and instrument

S291319M - Municipalities: securities

Securities issued by municipalities and unions of municipalities and not subscribed by general government entities. For securities denominated in foreign currencies, the conversion is made using the end-of-period exchange rate. Account is also taken of swaps.

 $\ensuremath{\mathsf{S303852M}}$  - Municipalities: loans from other monetary financial institutions and CDP SpA

Loans disbursed by resident monetary financial institutions, Depositi e Prestiti S.p.A. and the European Investment Bank to be redeemed by municipalities and unions of municipalities. Loans denominated in foreign currencies are converted using the end-of-period exchange rate, net of the part of the specific-purpose loans not yet disbursed by Cassa Depositi e Prestiti S.p.A. and included in the deposits in the supervisory reports.

S274087M - Municipalities: gross debt

The sum of the financial liabilities of municipalities and unions of municipalities excluding those that are assets of general government entities. The aggregate is calculated according to the methodological criteria established in European Council Regulation no. 479/2009.

S653442M - Local Government: gross debt

The sum of local government financial liabilities, excluding those that are assets of general government entities. The aggregate is calculated according to the methodological criteria established in European Council Regulation no. 479/2009.

S612101M - Regions and autonomous Provinces: securities

Securities issued by regions and not subscribed by general government entities. They are included at nominal value. For securities denominated in foreign currencies, the conversion is made using the end-of-period exchange rate. Account is also taken of swaps.

S645440M - Regions and autonomous: loans from other monetary financial institutions and CDP SpA

Loans disbursed by resident monetary financial institutions, Cassa Depositi e Prestiti S.p.A. and the European Investment Bank to be redeemed by regions. Loans denominated in foreign currencies are converted using the end-of-period exchange rate, net of the part of the specific-purpose loans not yet disbursed by Cassa Depositi e Prestiti S.p.A. and included in the deposits in the supervisory reports.

S599075M - Regions and autonomous Provinces: gross debt

The sum of the financial liabilities of regions, excluding those that are assets of general government entities. The aggregate is calculated according to the methodological criteria established in European Council Regulation no.479/2009. The series also includes the liabilities in connection with securitizations of receivables from health-sector bodies.

S222859M - Provinces: securities

Securities issued by provinces and metropolitan areas and not subscribed by general government entities. For securities denominated in foreign currencies, the conversion is made using the end-of-period exchange rate. Account is also taken of swaps.

 $\ensuremath{\mathsf{S254411M}}$  - Provinces: loans from other monetary financial institutions and CDP SpA

Loans disbursed by resident monetary financial institutions, Depositi e Prestiti S.p.A. and the European Investment Bank to be redeemed by provinces and metropolitan areas. Loans denominated in foreign currencies are converted using the end-of-period exchange rate, net of the part of the specific-purpose loans not yet disbursed by Cassa Depositi e Prestiti S.p.A. and included in the deposits in the supervisory reports.

S893669M - Provinces: gross debt

The sum of the financial liabilities of provinces and metropolitan areas excluding those that are assets of general government entities. The aggregate is calculated according to the methodological criteria established in European Council Regulation no. 479/2009.

S737731M - Other Local Government: gross debt

The sum of the financial liabilities of other local government entities, excluding those that are assets of general government entities. The aggregate is calculated according to the methodological criteria established in European Council Regulation no. 479/2009.

# TCCE0275 - Local government debt: by geographical area

S653442M - Local Government: gross debt

The sum of local government financial liabilities, excluding those that are assets of general government entities. The aggregate is calculated according to the methodological criteria established in European Council Regulation no. 479/2009.

S775460M - North-West: gross debt

The sum of the financial liabilities of local government entities located in the North-West, excluding those that are assets of general government entities. The aggregate is calculated according to the methodological criteria established in European Council Regulation no. 479/2009.

S800808M - South: gross debt

The sum of the financial liabilities of local government entities located in the South, excluding those that are assets of general government entities. The aggregate is calculated according to the methodological criteria established in European Council Regulation no. 479/2009.

S837146M - Islands: gross debt

The sum of the financial liabilities of local government entities located in the Islands, excluding those that are assets of general government entities. The aggregate is calculated according to the methodological criteria established in European Council Regulation no. 479/2009.

S785031M - North-East: gross debt

The sum of the financial liabilities of local government entities located in the North-East, excluding those that are assets of general government entities. The aggregate is calculated according to the methodological criteria established in European Council Regulation no. 479/2009.

S791946M - Centre: gross debt

The sum of the financial liabilities of local government entities located in the Centre, excluding those that are assets of general government entities. The aggregate is calculated according to the methodological criteria established in European Council Regulation no. 479/2009.

# TCCE0300 - General government debt, deposits and other assets

S371683M - Treasury payments account

The Treasury payments account (Law 483/1993).

S399281M - Sinking fund for the redemption of Government securities

The sinking fund for the redemption of government securities (Law 432/1993 as amended by Decree Law 436/1994, reiterated several times and ratified by Law 110/1996). In January 2015 the fund account and the available balance were transferred from Banca d'Italia to Cassa Depositi e Prestiti Spa (Law 190/2014).

S418613M - General Government: investments of liquid assets

The amounts generated by OPTES operations involving Treasury liquidity investments with the banking system under the new system for managing the Treasury's liquidity on deposit with the Bank of Italy. These operations are carried out by way of auctions or bilateral negotiation. (Ministry Decree 25391 of 25 October 2011).

S411680M - General Government: other deposits held with Bank of Italy

Other time deposits. Consists mainly of the Treasury's current account, instituted under the convention between the Bank of Italy and the counterparties admitted to the operations on behalf of the Treasury (OPTES) (Decree of the Ministry for the Economy and Finance 25391, 25 October 2011).

S202988M - General Government: deposits held with Central bank

Consists mainly of the Treasury payments account (Law 483/1993 and Ministerial Decree of 19.09.2005), the sinking fund for the redemption of government securities (Law 432/ 1993 as amended by Decree Law 436/1994, reiterated several times and ratified by Law 110/1996) and other time deposits.

S752783M - General Government: deposits held with other resident monetary financial institutions net of investments of liquid assets

The sum of general government deposits held with resident monetary financial institutions. Does not include OPTES operations involving Treasury liquidity investments with resident institutions, part of the specific-purpose loans not yet disbursed by Cassa Depositi e Prestiti S.p.A. and sinking fund for the redemption of government securities.

S329544M - General Government: Treasury's liquid balances

Consists of the Treasury payments account (Law 483/1993 and Ministerial Decree of 19.09.2005), the sinking fund for the redemptionof government securities (Law 432/1993 as amended by Decree Law 436/1994, reiterated several times and ratified by Law 110/1996), other time deposits, operations on behalf of the Treasury (OPTES) involving the investment of Treasury funds with the banking system (Decree of the Ministry for the Economy and Finance 25391, 25 october 2011) and, until November 1994, the Treasury's current account with the Bank of Italy and a suspense account (Law 483/1993).

 - General Government: deposits held with Central bank (excluding sinking Fund)

Consists mainly of the Treasury payments account (Law 483/1993 and Ministerial Decree of 19.09.2005) and other time deposits.

S319464M - General Government: gross debt

The sum of general government financial liabilities, excluding those that are assets of general government entities. The aggregate is calculated according to the methodological criteria established in European Council Regulation no. 479/2009.

S687961M - General government: debt net of Treasury's liquid balances

The sum of the financial liabilities of general government, excluding those that are assets of general government entities, net of deposits held with the Bank of Italy and OPTES operations involving the Treasury liquidity investments with the banking system. The aggregate is calculated according to the methodological criteria established in European Council Regulation no. 479/2009.

S452657M - Central Government: liabilities connected with loans to EMU member states (bilateral or through the European Financial Stability Facility - EFSF)

Liabilities connected with loans granted to countries belonging to the Economic and Monetary Union both bilaterally and via the European Financial Stability Facility.

S271668M - Central Government: partecipation in the capital by European Stability Mechanism (ESM)

Participation in the capital of the European Stability Mechanism (ESM). The ESM's capital amounts to "700 billion, of which "80 billion to be paid up by the participating Member States not later than the end of the first half of 2014; the remaining part consists of callable capital.

# TCCE0325 - General government debt: by residual maturity

S319464M - General Government: gross debt

The sum of general government financial liabilities, excluding those that are assets of general government entities. The aggregate is calculated according to the methodological criteria established in European Council Regulation no. 479/2009.

S897714M - General Government: gross debt with residual maturity up to 1 year

The sum of local government financial liabilities, excluding those that are assets of general government entities. The aggregate is calculated according to the methodological criteria established in European Council Regulation no. 479/2009.

S381602M - General Government: gross debt with residual maturity over 1 and up to 5 years

The sum of general government financial liabilities with residual maturity of between 1 and 5 years,

excluding those that are assets of general government entities. Until November 2008 the residual maturity of the loans is estimated on the basis of that of the securities; until August 2010 the residual maturity of the loans disbursed by Cassa Depositi e Prestiti is estimated on the basis of that of the loans of MFIs. The aggregate is calculated according to the methodological criteria established in European Council Regulation no. 479/2009.

S401566M - General Government: gross debt with residual maturity over 5 years

The sum of general government financial liabilities with residual maturity of more than 5 years, excluding those that are assets of general government entities. Until November 2008 the residual maturity of the loans is estimated on the basis of that of the securities; until August 2010 the residual maturity of the loans disbursed by Cassa Depositi e Prestiti is estimated on the basis of that of the loans of MFIs. The aggregate is calculated according to the methodological criteria established in European Council Regulation no. 479/2009.

S388595M - General Government: variable interest rate instruments with residual maturity over 1 and up to 5 years

The sum of general government variable rate financial liabilities with residual maturity of between 1 and 5 years, excluding those that are assets of general government entities. Until November 2008 the residual maturity of the loans is estimated on the basis of that of the securities; until August 2010 the residual maturity of the loans disbursed by Cassa Depositi e Prestiti is estimated on the basis of that of the loans of MFIs. The aggregate is calculated according to the methodological criteria established in European Council Regulation no. 479/2009.

S416526M - General Government: variable interest rate instruments with residual maturity over 5 years

The sum of general government variable rate financial liabilities with residual maturity of more than 5 years, excluding those that are assets of general government entities. Until November 2008 the residual maturity of the loans is estimated on the basis of that of the securities; until August 2010 the residual maturity of the loans disbursed by Cassa Depositi e Prestiti is estimated on the basis of that of the loans of MFIs. The aggregate is calculated according to the

methodological criteria established in European Council Regulation no. 479/2009.

S426962M - General Government: average residual maturity of gross debt

The average residual maturity in years of general government financial liabilities, excluding those that are assets of general government entities. Until November 2008 the residual maturity of the loans is estimated on the basis of that of the securities; until August 2010 the residual maturity of the loans disbursed by Cassa Depositi e Prestiti is estimated on the basis of that of the loans of MFIs. The aggregate is calculated according to the methodological criteria established in European Council Regulation no. 479/2009.

# TCCE0350 - Gross general government debt: by original maturity, instrument, currency of denomination and residence of the creditors

S944476M - General Government: currency and deposits (liabilities) in domestic currency

Post Office funds, coins in circulation and deposits held with the Treasury by entities outside general government. As of December 2003, following the exclusion of Cassa Depositi e Prestiti from general government, Post Office funds include only the part pertaining to Ministry for the Economy and Finance. This comprises ordinary and fixed-term post office savings certificates, and Post Office current accounts. Following the decisions of Eurostat announced on 23 May 2005, the series includes the prepayments of taxes by tax collection agencies (Decree Law 341/2003 ratified by Law 31/2004 and Decree Law 282/2004 ratified by Law 307/2004).

S255130M - General Government: short-term currency and deposits

Coins in circulation, deposits with the Treasury of non-general-government bodies and post office funds except for fixed-term post office savings certificates and post office savings-book time deposits. As of December 2003, following the exit of Cassa Depositi e Prestiti from the general government sector, post office funds include only the portion pertaining to the Ministry for the Economy and Finance. It includes ordinary post office savings certificates and post office current accounts. Following Eurostat's decision of 23 May 2005, the series includes the deposits made in advance

by tax collection agents (Decree Law 341/2003, converted into Law 31/2004 and Decree Law 282/2004, converted into Law 307/2004).

S271256M - General Government: medium and long-term currency and deposits with payment due in less than one year

The portion pertaining to the Ministry for the Economy and Finance of post office savings-book time deposits and fixed-term post office savings certificates with a residual maturity of one year or less.

S285897M - General Government: medium and long-term currency and deposits with payment due in more than one year

The portion pertaining to the Ministry for the Economy and Finance of post office savings-book time deposits and fixed-term post office savings certificates with a residual maturity of more than one year.

#### S299588M - General Government: debt securities

Debt securities issued by general government and not taken up by entities belonging to the same sector. The securities are valued at par. For securities denominated in currencies other than the euro, the translation is made using the end-of-period exchange rate. Swaps are taken into consideration. The series includes securities issued in repayment of past debts, those issued by the former autonomous agencies, which are repaid from the budget, those issued in 1993 to set up the Treasury's current account with the central bank in accordance with Law 483/1993, and those issued in November 1994 in connection with the conversion of the temporary Treasury account pursuant to Ministerial Decree of 15/11/1994 (76,206 billion lire). The latter, which were initially held in the Bank of Italy's portfolio, were the subject of a bond conversion transaction in December 2002. Following Eurostat's decision of 23 May 2005, the series includes the securities issued by Infrastrutture S.p.A. to finance high-speed railway investments.

#### S571730M - General Government: short-term securities

Securities with an initial maturity equal to or less than one year issued by general government and not subscribed by general government entities. The securities are included at nominal value. For securities denominated in foreign currencies, the conversion is made using the end-of- period exchange rate. Account is also taken of swaps.

S275638M - General Government: medium and long-term debt securities with payment due in less than one year

Securities with an original maturity of more than one year and a residual maturity of one year or less issued by general government, excluding those taken up by entities belonging to the same sector. The securities are valued at par. For securities denominated in currencies other than the euro, the translation is made using the end-of-period exchange rate. Swaps are taken into consideration.

S288235M - General Government: medium and longterm debt securities with payment due in more than one year

Securities with a residual maturity of more than one year issued by general government, excluding those taken up by entities belonging to the same sector. The securities are valued at par. For securities denominated in currencies other than the euro, the translation is made using the end-of-period exchange rate.

#### S303223M - General Government: loans

Loans granted to general government, excluding those that are assets of entities belonging to the same sector. For the components, see Table TCCE0175.

#### S260419M - General Government: short-term loans

Loans granted to general government with an original maturity of one year or less, excluding those that are assets of entities belonging to the same sector.

 $\ensuremath{\mathsf{S278851M}}$  - General Government: medium and long-term loans with payment due in less than a year

Loans granted to general government with an original maturity of more than one year and a residual maturity of one year or less, excluding those that are assets of entities belonging to the same sector.

S294377M - General Government: medium and long-term loans with payment due in more than one year

Loans granted to general government with a residual maturity of more than one year, excluding those that are assets of entities belonging to the same sector.

S569014M - General Government: gross debt held by non-residents

The share of general government financial liabilities held by non-residents. The aggregate is partly estimated on the basis of information contained in reports for the calculation of the Balance of payment; it includes liabilities connected with loans granted to countries belonging to EMU via the European Financial Stability Facility. The aggregate is calculated according to the methodological criteria established in European Council Regulation no. 479/2009. As of December 2008, the data are collected on a security-by- security basis, at nominal value and include securities subscribed by the Eurosystem, apart from those held by the Bank of Italy, under the Securities market programme (SMP) and the Public sector purchase programme (PSPP).

S315045M - General Government: gross debt held by residents

The portion of general government financial liabilities held by residents. For the components, see Table TCCE0200.

S319464M - General Government: gross debt

The sum of general government financial liabilities, excluding those that are assets of general government entities. The aggregate is calculated according to the methodological criteria established in European Council Regulation no. 479/2009.

S050580M - General Government: gross debt with initial maturity > 1 year

The sum of general government financial liabilities with initial maturity of more than one year, excluding those that are assets of general government entities. The aggregate is calculated according to the methodological criteria established in European Council Regulation no. 479/2009.

S016663M - General Government: gross debt denominated in foreign currencies

The sum of general government financial liabilities denominated in foreign currency, excluding those that are assets of entities belonging to the same sector. The aggregate is calculated in accordance with the methods laid down in Council Regulation (EC) No. 479/2009.

S307307M - General Government: gross debt denominated in Euros

The sum of general government financial liabilities denominated in euros, excluding those that are assets of entities belonging to the same sector. The aggregate is calculated in accordance with the methods laid down in Council Regulation (EC) No. 479/2009.

S267138M - General Government: medium and long-term gross debt with payment due in less than one year

The sum of general government financial liabilities with an original maturity of more than one year and a residual maturity of one year or less, excluding those that are assets of entities belonging to the same sector. The aggregate is calculated in accordance with the methods laid down in Council Regulation (EC) No. 479/2009.

S281247M - General Government: medium and longterm gross debt with payment due in more than one year

The sum of general government financial liabilities with a residual maturity of more than one year, excluding those that are assets of entities belonging to the same sector. The aggregate is calculated in accordance with the methods laid down in Council Regulation (EC) No. 479/2009.

S250685M - General Government: short-term gross debt

The sum of general government financial liabilities with an original maturity of one year or less, excluding those that are assets of entities belonging to the same sector. The aggregate is calculated in accordance with the methods laid down in Council Regulation (EC) No. 479/2009.

# TCCE0375 - Gross central government debt: by original maturity, instrument, currency of denomination and residence of the creditors

S608441M - Central Government: currency and deposits (consolidated within Central Government)

The aggregate coincides with that specified for general government (see Table TCCE0175).

S342477M - Central Government: short-term currency and deposits

The aggregate coincides with that specified for general government (see Table TCCE0350).

S586452M - Central Government: medium and long-term currency and deposits with payment due in less than one year

The aggregate coincides with that specified for general government (see Table TCCE0350).

S598731M - Central Government: medium and long-term currency and deposits with payment due in more than one year

The portion pertaining to the Ministry for the Economy and Finance of post office savings-book time deposits and fixed-term post office savings certificates with a residual maturity of more than one year.

S611835M - Central Government: debt securities (consolidated within Central Government)

Debt securities issued by central government and not taken up by entities belonging to the same sector. The securities are valued at par. For securities denominated in currencies other than the euro, the translation is made using the end-of-period exchange rate. Swaps are taken into consideration. The series includes securities issued in repayment of past debts, those issued by the former autonomous agencies, which are repaid from the budget, those issued in 1993 to set up the Treasury's current account with the central bank in accordance with Law 483/1993, and those issued in November 1994 in connection with the conversion of the temporary Treasury account pursuant to Ministerial Decree of 15/11/1994 (76,206 billion lire). The latter, which were initially held in the Bank of Italy's portfolio, were the subject of a bond conversion transaction in December 2002. Following Eurostat's decision of 23 May 2005, the series includes the securities issued by Infrastrutture S.p.A. to finance high-speed railway investments.

S347911M - Central Government: short-term debt securities (consolidated within Central Government)

Securities with an original maturity of one year or less, issued by central government, excluding those taken up by entities belonging to the same sector. The securities are valued at par. For securities denominated in currencies other than the euro, the translation is made using the end-of-period exchange rate. Swaps are taken into consideration.

S590925M - Central Government: medium and long-term debt securities with payment due in less than one year

The sum of central government financial liabilities

with an original maturity of more than one year and a residual maturity of one year or less, excluding those taken up by entities belonging to the same sector but including those that are assets of entities belonging to other sectors of general government. The aggregate is calculated in accordance with the methods laid down in Council Regulation (EC) No. 479/2009.

S602742M - Central Government: medium and long-term debt securities with payment due in more than one year

Securities with a residual maturity of more than one year issued by central government, excluding those taken up by entities belonging to the same sector. The securities are valued at par. For securities denominated in currencies other than the euro, the translation is made using the end-of-period exchange rate. Swaps are taken into consideration.

S626630M - Central Government: loans (consolidated within Central Government)

Loans granted to central government, excluding those that are assets of entities belonging to the same sector. For loans denominated in currencies other than the euro, the translation is made using the end-ofperiod exchange rate. The series includes loans granted by banks and monetary funds (see Table TCCE0225) and other residents, liabilities to the Bank of Italy, the proceeds of securitization transactions for the part considered as loans according to the Eurostat criteria, the liabilities in connection with loans to EMU countries via the European Financial Stability Facility and, from 1997 onwards, assignments without recourse to non-bank financial intermediaries in accordance with the Eurostat decision of 31 July 2012. As of December 2003, following the exit of Cassa Depositi e Prestiti from the general government sector, the series included, until August 2006, the loans granted by Cassa Depositi e Prestiti S.p.A. to central government net of the part of the specific-purpose loans not yet disbursed and included in the deposits in the supervisory reports. Following Eurostat's decision of 23 May 2005, the series includes the securities issued by Infrastrutture S.p.A. to finance high-speed railway investments.

S353217M - Central Government: short-term loans (consolidated within Central Government)

Loans granted to central government with an original maturity of one year or less. The series includes

liabilities to the Bank of Italy and, from 1997 onwards, assignments without recourse to non-bank financial intermediaries in accordance with the Eurostat decision of 31 July 2012.

S594041M - Central Government: medium and long-term loans with payment due in less than a year

Loans granted to central government with an original maturity of more than one year and a residual maturity of one year or less.

S605777M - Central Government: medium and long-term loans with payment due in more than one year

Loans granted to central government with a residual maturity of more than one year. For loans denominated in currencies other than the euro, the translation is made using the end-of-period exchange rate.

S677552M - Central Government: gross debt held by non-residents

The portion of central government financial liabilities held by non-residents.

S670895M - Central Government: gross debt held by residents

The portion of central government financial liabilities held by residents.

S079329M - Central Government: unconsolidated gross debt

The sum of central government financial liabilities (excluding those held by that subsector), including those that are assets of entities belonging to the other subsectors of general government. The aggregate is calculated according to the methodological criteria established in European Council Regulation no. 479/2009.

S360152M - Central Government: medium and long-term gross debt

The sum of central government financial liabilities with an original maturity of more than one year, excluding those that are assets of entities belonging to the same sector but including those that are assets of entities belonging to other sectors of general government. The aggregate is calculated in accordance with the methods laid down in Council Regulation (EC) No. 479/2009.

S664038M - Central Government: total unconsolidated debt in foreign currencies

The sum of central government financial liabilities denominated in foreign currency, excluding those that are assets of entities belonging to the same sector but including those that are assets of entities belonging to other sectors of general government. The aggregate is calculated in accordance with the methods laid down in Council Regulation (EC) No. 479/2009.

S654026M - Central Government: gross debt denominated in Euros

The sum of central government financial liabilities denominated in euros, excluding those that are assets of entities belonging to the same sector but including those that are assets of entities belonging to other sectors of general government. The aggregate is calculated in accordance with the methods laid down in Council Regulation (EC) No. 479/2009.

S369718M - Central Government: long-term gross debt with payment due in less than one year

The sum of central government financial liabilities with an original maturity of more than one year and a residual maturity of one year or less, excluding those that are assets of entities belonging to the same sector but including those that are assets of entities belonging to other sectors of general government. The aggregate is calculated in accordance with the methods laid down in Council Regulation (EC) No. 479/2009.

S596223M - Central Government: medium and long-term gross debt with payment due in more than one year

The sum of central government financial liabilities with a residual maturity of more than one year, excluding those that are assets of entities belonging to the same sector but including those that are assets of entities belonging to other sectors of general government. The aggregate is calculated in accordance with the methods laid down in Council Regulation (EC) No. 479/2009.

S335556M - Central Government: short-term gross debt

The sum of general government financial liabilities with an original maturity of one year or less, excluding those that are assets of entities belonging to the same sector but including those that are assets of entities belonging to other sectors of central government. The aggregate is calculated in accordance with the methods laid down in Council Regulation (EC) No. 479/2009.

'Statistics' series publications are available on the Bank of Italy's site: http://www.bancaditalia.it/statistiche/ Requests for clarifications concerning data contained in this publication can be sent by e-mail to statistiche@bancaditalia.it Publication not subject to registration pursuant to Article 3 bis of Law 103/2012