

Supplements to the Statistical Bulletin

Monetary and Financial Indicators

The Public Finances, borrowing requirement and debt

New series

Volume XXV - 14 October 2015

53 Number

Notice to readers

This Supplement to the Statistical Bulletin includes data on the general government borrowing requirement and debt revised for the Eurostat notification of 30 September 2015 as part of the Excessive Deficit Procedure. The changes take into account both the ordinary updates of sources and the inclusion, from 2013, of a number of state-owned enterprises in the perimeter of general government, as agreed with Eurostat in February 2015.

With reference to the breakdown of debt by subsector, please note that a debt security with a nominal value of $\in 1.4$ billion, previously included among local government liabilities, has been reclassified as part of central government debt. This reclassification has not affected the overall general government debt.

The table below shows the impact of the revisions made to public debt compared to the data published in the Supplement to the Statistical Bulletin, No. 48 of 14 September 2015.

| Genera (millions of eu | al gornment d eros; end of pe | | | |
|--|----------------------------------|-----------|-----------|-----------|
| | 2011 | 2012 | 2013 | 2014 |
| Data published on 14 September (a) | 1,907,479 | 1,988,901 | 2,068,722 | 2,134,906 |
| Revisions (b) | 0 | 520 | 970 | 996 |
| Revised data $(c=a+b)$ | 1,907,479 | 1,989,421 | 2,069,692 | 2,135,902 |
| Debt/GDP ratio | 116.4% | 123.2% | 128.8% | 132.3% |
| Source: for GDP, Istat (press release of 23 Sept | ·····k ··· 2015) | | | |

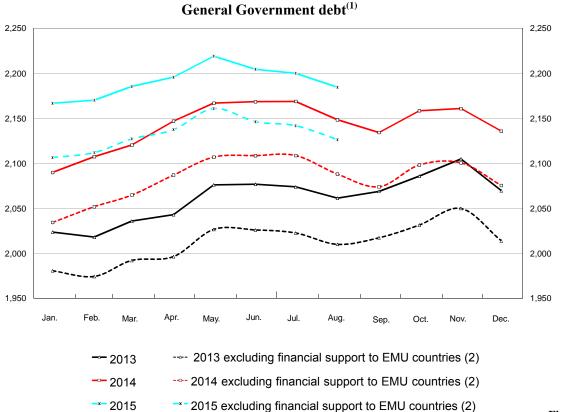
The series published in this Supplement can also be found in the online Statistical Database (BDS) in the Statistics section of the Bank of Italy's website: http://www.bancaditalia.it/statistiche.

Contents

| Figure 1 | | | General government debt |
|-----------|------|-------------|---|
| Figure 2 | | | Financial support to EMU countries |
| Figure 3 | | | General government borrowing requirement net of privatization receipts |
| Figure 4 | | | General government and central government borrowing requirement net of privatization receipts |
| Table 1 | - | (TCCE0100) | - Formation of the central government borrowing requirement |
| Table 2 | - | (TCCE0125) | - Financing of the general government borrowing requirement: by instrument |
| Table 3 | - | (TCCE0155) | - Financing of the general government borrowing requirement: by subsector |
| Table 4 | - | (TCCE0175) | - General government debt: by instrument |
| Table 5 | - | (TCCE0200) | - General government debt: by holding sector |
| Table 6 | - | (TCCE0225) | - General government debt: by subsector |
| Table 7 | - | (TCCE0325) | - General government debt: by residual maturity |
| Table 8 | - | (TCCE0350) | - Gross General Government Debt Position: by original maturity, instrument, currency of denomination and residence of the creditors |
| Table 9 | - | (TCCE0375) | - Gross Central Government Debt Position: by original maturity, instrument, currency of denomination and residence of the creditors |
| Table 10 | - | (TCCE0250) | - Local government debt: by subsector and instrument |
| Table 11 | - | (TCCE0275) | - Local government debt: by geographical area |
| Table 12 | - | (TCCE0300) | - General government debt, deposits and other assets |
| Methodolo | ogic | al appendix | |

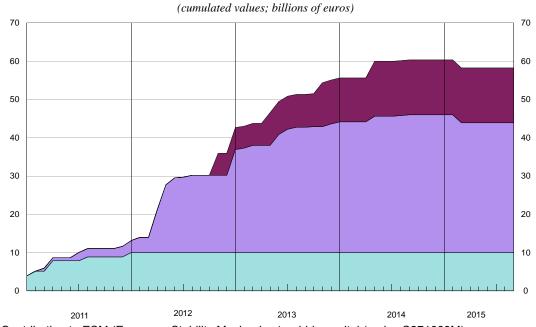
General information

Figure 1



Financial support to EMU Countries(1)

Figure 2



- Contribution to ESM (European Stability Mechanism) paid-in capital (series S271668M)
- ■Loans granted to EMU countries via EFSF (European Financial Stability Facility; series S441461M)
- □ Loans granted to EMU countries bilaterally (series S452657M series S441461M)
- (1) See methodological appendix.
- (2) The series excludes liabilities connected with loans granted to countries belonging to the EMU member States, both bilaterally and via the European Financial Stability Facility (EFSF; series S452657M), and with the contribution to European Stability Mechanism (ESM) paid-in capital (series S271668M).

General Government borrowing requirement net of privatization receipts⁽¹⁾ (2)

(cumulated values as of January; billions of euros)

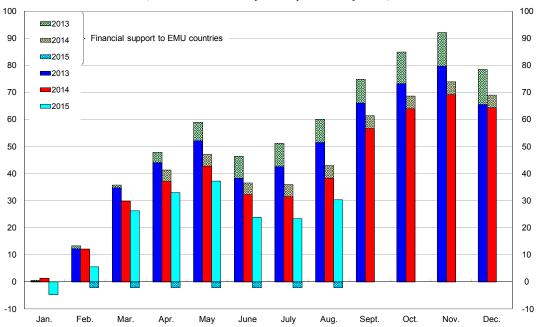
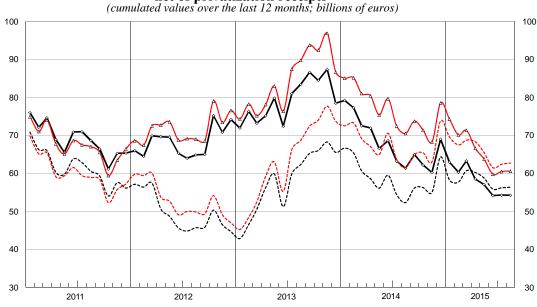


Figure 4

General Government and Central Government borrowing requirement net of privatization receipts. (1)



- ----General government excluding financial support to EMU countries (3)
- --General government
- ----Unconsolidated central government excluding financial support to EMU countries (3)
- --- Central government unconsolidated
- (1) See methodological appendix.
- (2) The hatched area in the histograms refers to the portion of the borrowing requirement determined by the financial support to EMU countries. The latter includes loans granted to countries belonging to the EMU member States both bilaterally and via the EFSF (series S452657M) and the contribution to ESM paid-in capital (series S271668M).
- (3) The series excludes the portion of the borrowing requirement determined by the financial support to EMU countries. The latter includes loans granted to countries belonging to the EMU member States, both bilaterally and via the EFSF (series S452657M), and the contribution to ESM paidin capital (series S271668M).

The Public Finances, borrowing requirement and debt

Table 1 *TCCE0100*

Formation of the central government borrowing requirement

(millions of euros)

| | В | udget receip | its | Ви | ıdget payme | nts | | Change in t of Treasur | | Central | | Central government borrowing |
|--------------|-----------------------|---------------|----------|---------------------|------------------------|----------|--------------------------------|---------------------------|---|--|----------|--|
| | Tax revenue (1) | Other revenue | Total | Current expenditure | Capital expenditure | Total | State budget balance (a) | (b) | of which: Tax collection accounts (2) | government borrowing requirement -(a+b) | receipts | requirement net of privatization receipts -(a+b)+c |
| | S428475M | S511031M | S435198M | S476612M | S517254M | S381188M | S072090M | S070207M | S857863M | S794710M | S916545M | S999968M |
| 2013 | 410,694 | 54,052 | 464,746 | 495,562 | 53,080 | 548,642 | -83,897 | 891 | -650 | 83,006 | 1,877 | 84,883 |
| 2014 | 407,579 | 56,673 | 464,252 | 483,877 | 56,339 | 540,217 | -75,965 | 909 | 1,003 | 75,056 | 3,328 | 78,384 |
| 2013 - Sept. | 21,455 | 2,047 | 23,503 | 12,415 | 1,401 | 13,816 | 9,687 | -24,822 | 449 | 15,135 | | 15,135 |
| Oct. | 29,266 | 2,919 | 32,186 | 59,115 | 5,381 | 64,496 | -32,310 | 20,833 | -290 | 11,478 | | 11,478 |
| Nov. | 31,211 | 2,352 | 33,563 | 63,533 | 7,531 | 71,064 | -37,501 | 29,928 | 564 | 7,573 | | 7,573 |
| Dec. | 71,623 | 23,305 | 94,929 | 67,836 | 7,763 | 75,599 | 19,329 | -5,823 | 687 | -13,506 | | -13,506 |
| 2014 - Jan. | 30,964 | 2,387 | 33,350 | 19,592 | 170 | 19,762 | 13,589 | -13,420 | -948 | -168 | •• | -168 |
| Feb. | 27,252 | 1,333 | 28,586 | 41,671 | 6,208 | 47,880 | -19,294 | 7,006 | -420 | 12,289 | •• | 12,289 |
| Mar. | 27,556 | 4,511 | 32,067 | 40,809 | 1,920 | 42,728 | -10,661 | -7,605 | 222 | 18,266 | 31 | 18,296 |
| Apr. | 28,649 | 1,800 | 30,448 | 48,524 | 2,014 | 50,538 | -20,090 | 8,762 | 794 | 11,328 | | 11,328 |
| May | 31,007 | 2,396 | 33,403 | 42,095 | 3,713 | 45,809 | -12,406 | 6,038 | -730 | 6,368 | 239 | 6,607 |
| June | 42,706 | 5,464 | 48,170 | 26,426 | 7,483 | 33,909 | 14,261 | -7,253 | -109 | -7,008 | 29 | -6,979 |
| July | 35,858 | 5,769 | 41,627 | 52,728 | 4,680 | 57,409 | -15,782 | 18,641 | 193 | -2,860 | 3,030 | 170 |
| Aug. | 32,561 | 1,650 | 34,210 | 22,979 | 4,490 | 27,470 | 6,741 | -14,409 | -371 | 7,669 | | 7,669 |
| Sept. | 22,686 | 4,801 | 27,487 | 30,478 | 2,339 | 32,817 | -5,330 | -13,475 | 433 | 18,806 | | 18,805 |
| Oct. | 28,483 | 2,415 | 30,897 | 31,271 | 1,853 | 33,124 | -2,226 | -6,577 | -223 | 8,803 | | 8,803 |
| Nov. | 31,335 | 3,023 | 34,359 | 42,985 | 3,988 | 46,973 | -12,614 | 7,884 | 1,303 | 4,730 | | 4,730 |
| Dec. | 68,525 | 21,123 | 89,648 | 84,319 | 17,481 | 101,800 | -12,152 | 15,317 | 859 | -3,166 | | -3,166 |
| 2015 - Jan. | (31,311) | (2,713) | (34,024) | (14,490) | (4,996) | (19,487) | (14,537) | (-10,184) | -1,358 | (-4,353) | () | (-4,353) |
| Feb. | (26,648) | (1,364) | (28,012) | (54,349) | (658) | (55,006) | (-26,994) | (18,553) | -229 | (8,441) | () | (8,441) |
| Mar. | (27,731) | (4,838) | (32,569) | (51,764) | (3,626) | (55,390) | (-22,821) | (5,345) | 135 | (17,476) | (2,162) | (19,639) |
| Apr. | (29,470) | (3,305) | (32,775) | (45,868) | (1,523) | (47,390) | (-14,616) | (8,009) | -186 | (6,607) | () | (6,607) |
| May | (31,021) | (2,271) | (33,292) | (36,549) | (3,472) | (40,020) | (-6,729) | (3,005) | 260 | (3,724) | () | (3,724) |
| June | (40,951) | (6,337) | (47,288) | (36,282) | (4,998) | (41,280) | (6,008) | (6,075) | 355 | (-12,082) | (1,106) | (-10,977) |
| July | (37,793) | (3,406) | (41,199) | (37,393) | (4,728) | (42,122) | (-923) | (425) | -325 | (498) | (20) | (518) |
| Aug. | (33,728) | (2,101) | (35,829) | (54,012) | (1,347) | (55,359) | (-19,530) | (11,780) | 3,889 | (7,750) | () | (7,750) |

(1) The revenues shown in this table do not correspond to the taxes actually paid. The monthly flows are observed with reference to the time receipts are entered in the state budget, which, since May 1998, has not been the same as the time they are paid. In fact, as of May 1998, the main central government taxes are paid to the Treasury (and entered in the so-called "Tax collection accounts") and allocated to the various items of the state budget only some time afterwards. — (2) The flows shown under this heading refer to the changes in the balance of the "Tax collection accounts". A positive flow indicates an increase in the balance (the taxes received exceeded those allocated to the state budget) and vice versa.

Financing of the general government borrowing requirement: by instrument

| | Currency a | nd deposits | Short-term | Medium and | MFI loans | Other | Transactions in debt | | easury's liquid ssitive value: -) | General government |
|-------------|------------|-----------------------------------|------------|-------------------------|----------------------|-------------|------------------------|-----------|---|--------------------------|
| | | of which: Post Office funds | securities | long-term securities | | liabilities | in debt instruments | | of which: change in investments of liquidity (positive value: -) | borrowing requirement |
| | S129640M | S173286M | S151658M | S189357M | | | S969486M | S191484M | S492133M | S029605M |
| 2013 | -1,808 | -2,183 | -10,972 | 91,341 | | | 79,839 | -3,247 | -10,000 | 76,593 |
| 2014 | 14,698 | -1,053 | -16,041 | 81,937 | 81,937 -4,975 -1,180 | | 74,438 | -8,750 | -28,000 | 65,688 |
| 2013 - Sept | -735 | -616 | 1,591 | 7,864 | 7,864 682 -297 | | 9,105 | 5,650 | 304 | 14,754 |
| Oct | -1,956 | -324 | -514 | | | -366 | 16,781 | -6,722 | 6,590 | 10,059 |
| Nov | -206 | -107 | -2,473 | 21,006 | · | | 18,710 | -11,518 | -10,558 | 7,193 |
| Dec | 4,977 | 174 | -20,111 | -21,898 | 693 | 1,293 | -35,046 | 21,379 | 6,050 | -13,667 |
| 2014 - Jan | 4,232 | -628 | 6,716 | 10,196 | 796 | -349 | 21,590 | -20,236 | -4,372 | 1,354 |
| Feb | -1,325 | -93 | -2,781 | 23,387 | -1,177 | -488 | 17,615 | -6,836 | 587 | 10,779 |
| Mar | 3,330 | 265 | -435 | 12,596 | -120 | -417 | 14,955 | 2,773 | -2,733 | 17,728 |
| Apr | -1,838 | -88 | -1,524 | 28,715 | 28 | 1,598 | 26,978 | -15,481 | 2,548 | 11,497 |
| May | 1,097 | -223 | 313 | 19,269 | -73 | -263 | 20,342 | -14,875 | -2,801 | 5,467 |
| June | 3,117 | 30 | -416 | 2,538 | -3,299 | 504 | 2,444 | -12,977 | -26,729 | -10,533 |
| July | -2,739 | 269 | -1,615 | 7,363 | 247 | -2,422 | 833 | -4,457 | -3,300 | -3,624 |
| Aug | -874 | 508 | -2,121 | -16,725 | -411 | -157 | -20,288 | 27,292 | -1,550 | 7,003 |
| Sept | -128 | -450 | -1,208 | -11,438 | 108 | 168 | -12,499 | 30,883 | 3,250 | 18,384 |
| Oct | -1,458 | -814 | -3,036 | 30,794 | -869 | -326 | 25,105 | -17,798 | -1,100 | 7,307 |
| Nov | 3,140 | -578 | -1,735 | 191 | 245 | 230 | 2,070 | 3,161 | -9,700 | 5,231 |
| Dec | 8,144 | 749 | -8,199 | -24,949 | -448 | 245 230 | | 19,802 | 17,900 | -4,906 |
| 2015 - Jan | (1,262) | (-354) | (7,342) | (24,732) | (-1,123) | (-543) | (31,670) | (-36,379) | -18,130 | (-4,709) |
| Feb | (-3,255) | (-791) | (-139) | (5,924) | (-1,123) (-543) | | (4,497) | (3,645) | -10,900 | (8,142) |
| Mar | (384) | (284) | (-1,695) | (18,503) | 3) (905) (277) | | (18,374) | (205) | 3,200 | (18,579) |
| Apr | (-909) | (-107) | (-1,034) | (12,084) | | | (10,894) | (-4,174) | 6,200 | (6,721) |
| May | (1,659) | (-351) | (-70) | (20,076) | (577) | (-154) | (22,089) | (-17,839) | 1,200 | (4,249) |
| June | (4,318) | (79) | (-947) | (-16,318) | (-2,234) | (665) | (-14,515) | (-4) | -600 | (-14,519) |
| July | (-3,116) | (-247) | (17) | (334) | (-1,939) | (-509) | (-5,213) | (4,731) | -170 | (-482) |
| Aug | (928) | (489) | (-2,271) | (-13,376) | (-587) | (-213) | (-15,519) | (22,488) | -1,500 | (6,969) |

Financing of the general government borrowing requirement: by subsector

| | Central govern | nment borrowing | requirements | | al borrowing required in local governme | | Additional borrowing | General | General government borrowing |
|-------------|----------------|-----------------|--------------|----------|---|-----------|--------------------------|----------------------|---------------------------------------|
| | | of wl | hich: | | of w | hich: | requirement of social | government borrowing | requirement net of debt |
| | | Securities | MFI loans | | Securities | MFI loans | security institutions | requirement | settlement and privatization receipts |
| | S794710M | S112869M | S008424M | S855825M | S173815M | S047996M | S873945M | S029605M | S999967M |
| 2013 | 83,006 | 81,710 | -1,069 | -6,422 | -1,341 | -2,513 | 9 | 76,593 | 78,234 |
| 2014 | 75,056 | 67,248 | 901 | -9,423 | -1,353 | -5,925 | 55 | 65,688 | 68,980 |
| 2013 - Sept | 15,135 | 9,508 | 297 | -409 | -53 | 376 | 27 | 14,754 | 14,592 |
| Oct | 11,478 | 20,748 | -437 | -1,390 | -60 | -1,133 | -29 | 10,059 | 10,058 |
| Nov | 7,573 | 18,649 | 60 | -375 | -116 | -233 | -5 | 7,193 | 7,191 |
| Dec | -13,506 | -41,699 | 752 | -161 | -310 | -59 | | -13,667 | -13,674 |
| 2014 - Jan | -168 | 16,972 | -1,125 | 1,521 | -60 | 1,917 | 2 | 1,354 | 1,351 |
| Feb | 12,289 | 20,651 | -44 | -1,488 | -45 | -1,116 | -22 | 10,779 | 10,777 |
| Mar | 18,266 | 12,193 | 82 | -592 | -32 | -258 | 54 | 17,728 | 17,754 |
| Apr | 11,328 | 27,253 | -242 | 234 | -62 | 332 | -66 | 11,497 | 11,495 |
| May | 6,368 | 19,720 | 642 | -938 | -139 | -752 | 37 | 5,467 | 5,703 |
| June | -7,008 | 2,486 | 118 | -3,545 | -364 | -3,420 | 20 | -10,533 | -10,506 |
| July | -2,860 | 5,805 | -129 | -755 | -57 | 352 | -10 | -3,624 | -601 |
| Aug | 7,669 | -18,792 | -60 | -658 | -54 | -345 | -8 | 7,003 | 7,001 |
| Sept | 18,806 | -12,613 | 582 | -426 | -33 | -478 | 4 | 18,384 | 18,381 |
| Oct | 8,803 | 27,824 | 253 | -1,486 | -65 | -1,114 | -10 | 7,307 | 7,307 |
| Nov | 4,730 | -1,429 | -392 | 475 | -116 | 616 | 27 | 5,231 | 5,227 |
| Dec | -3,166 | -32,821 | 1,217 | -1,765 | -327 | -1,659 | 26 | -4,906 | -4,909 |
| 2015 - Jan | (-4,353) | (32,125) | (-1,036) | (-315) | (-51) | (-64) | (-42) | (-4,709) | (-4,712) |
| Feb | (8,441) | (5,835) | (4,580) | (-290) | (-49) | (-185) | (-9) | (8,142) | (8,136) |
| Mar | (17,476) | (16,841) | (-177) | (1,076) | (-33) | (1,064) | (27) | (18,579) | (20,740) |
| Apr | (6,607) | (11,113) | (737) | (126) | (-63) | (356) | (-12) | (6,721) | (6,719) |
| May | (3,724) | (20,140) | (-99) | (489) | (-134) | (639) | (37) | (4,249) | (4,248) |
| June | (-12,082) | (-16,901) | (-31) | (-2,390) | (-364) | (-2,150) | (-47) | (-14,519) | (-13,415) |
| July | (498) | (404) | (-1,146) | (-1,167) | (-52) | (-982) | (187) | (-482) | (-465) |
| Aug | (7,750) | (-15,603) | (118) | (-786) | (-44) | (-703) | (5) | (6,969) | (6,968) |

The Public Finances, borrowing requirement and debt

Table 4 *TCCE0175*

General government debt: by instrument

| | Currency a | nd deposits | | | | Oth liabili | | | General Gov | vernment debt | |
|-------------|------------|--------------------------|------------|----------------------|-------------|----------------|------------------------------------|-------------|------------------------|---------------|-------------------------------|
| Periodo | | of which: Post Office | Short-term | Medium and long-term | MFI loans | | of which: | | In forciar | of which: | long torms |
| | | funds | securities | securities | Wii Tiodilo | | connected with EFSF loans | | In foreign currency | At medium and | of which: variable rate |
| | S944476M | S592437M | S571730M | S605216M | S352384M | S989347M | S441461M | S319464M | S016663M | S050580M | S432714M |
| 2013 | 158,400 | 18,582 | 140,581 | 1,593,721 | 131,041 | 45,949 | 34,148 | 2,069,692 | 1,888 | 1,755,693 | 370,095 |
| 2014 | 173,098 | 17,530 | 124,540 | 1,667,429 | 126,066 | 44,769 | 35,990 | 2,135,902 | 3,220 | 1,825,275 | 388,173 |
| 2013 - Sept | 155,585 | 18,839 | 163,679 | 1,573,084 | 132,107 | 44,465 | 32,905 | 2,068,920 | 1,958 | 1,736,882 | 348,045 |
| Oct | 153,629 | 18,515 | 163,165 | 1,594,510 | 130,522 | 44,099 | 32,905 | 2,085,925 | 1,942 | 1,757,584 | 350,472 |
| Nov | 153,423 | 18,408 | 160,692 | 1,615,852 | 130,348 | 44,656 | 33,617 | 2,104,971 | 1,950 | 1,779,775 | 373,327 |
| Dec | 158,400 | 18,582 | 140,581 | 1,593,721 | 131,041 | 45,949 | 34,148 | 2,069,692 | 1,888 | 1,755,693 | 370,095 |
| 2014 - Jan | 162,632 | 17,954 | 147,297 | 1,602,641 | 131,836 | 45,601 | 34,148 | 2,090,007 | 1,925 | 1,765,578 | 371,389 |
| Feb | 161,307 | 17,862 | 144,516 | 1,625,952 | 130,659 | 45,112 | 34,148 | 2,107,547 | 1,886 | 1,787,986 | 373,422 |
| Mar | 164,637 | 18,126 | 144,081 | 1,636,496 | 130,539 | 44,696 | 34,154 | 2,120,449 | 1,900 | 1,797,901 | 365,836 |
| Apr | 162,799 | 18,038 | 142,558 | 1,664,800 | 130,567 | 46,293 | 35,606 | 2,147,017 | 1,894 | 1,827,631 | 391,506 |
| May | 163,896 | 17,815 | 142,870 | 1,683,696 | 130,494 | 46,030 | 35,606 | 2,166,986 | 1,930 | 1,846,003 | 395,567 |
| June | 167,013 | 17,845 | 142,455 | 1,685,471 | 127,194 | 46,534 | 35,606 | 2,168,667 | 2,617 | 1,844,570 | 397,449 |
| July | 164,274 | 18,114 | 140,839 | 1,692,242 | 127,441 | 44,111 | 35,798 | 2,168,907 | 2,669 | 1,852,738 | 400,341 |
| Aug | 163,400 | 18,622 | 138,718 | 1,675,413 | 127,030 | 43,954 | 35,990 | 2,148,515 | 2,708 | 1,836,431 | 402,049 |
| Sept | 163,272 | 18,173 | 137,511 | 1,662,366 | 127,137 | 44,122 | 35,990 | 2,134,408 | 2,834 | 1,822,253 | 385,682 |
| Oct | 161,814 | 17,359 | 134,475 | 1,692,251 | 126,268 | 43,796 | 35,990 | 2,158,604 | 2,847 | 1,852,230 | 398,754 |
| Nov | 164,954 | 16,781 | 132,739 | 1,692,786 | 126,513 | 44,026 | 35,990 | 2,161,018 | 2,860 | 1,853,121 | 401,542 |
| Dec | 173,098 | 17,530 | 124,540 | 1,667,429 | 126,066 | 44,769 | 35,990 | 2,135,902 | 3,220 | 1,825,275 | 388,173 |
| 2015 - Jan | (174,360) | (17,176) | (131,881) | (1,691,448) | (124,943) | (44,226) | 35,990 | (2,166,858) | (3,455) | (1,849,365) | (390,524) |
| Feb | (171,104) | (16,385) | (131,743) | (1,696,209) | (129,330) | (41,806) | 33,893 | (2,170,192) | (3,482) | (1,856,503) | (394,618) |
| Mar | (171,488) | (16,669) | (130,048) | (1,711,630) | (130,235) | (42,082) | 33,893 | (2,185,484) | (3,631) | (1,872,493) | (396,162) |
| Apr | (170,579) | (16,562) | (129,013) | (1,723,142) | (131,324) | (41,747) | 33,893 | (2,195,805) | (3,545) | (1,884,688) | (410,236) |
| May | (172,239) | (16,211) | (128,943) | (1,744,555) | (131,901) | (41,593) | 33,893 | (2,219,231) | (3,611) | (1,906,238) | (415,144) |
| June | (176,557) | (16,290) | (127,997) | (1,728,156) | (129,667) | (42,259) | 33,893 | (2,204,635) | (3,464) | (1,886,717) | (416,354) |
| July | (173,440) | (16,043) | (128,014) | (1,729,228) | (127,728) | (41,749) | 33,893 | (2,200,159) | (3,527) | (1,887,327) | (419,461) |
| Aug | (174,368) | (16,532) | (125,742) | (1,715,883) | (127,142) | (41,536) | 33,893 | (2,184,671) | (3,448) | (1,873,758) | (421,404) |

The Public Finances, borrowing requirement and debt

Table 5 *TCCE0200*

General government debt: by holding sector

| | | Bank | of Italy | Other resi | dent MFIs | | resident nstitutions | Other re | esidents | Non re | sidents | General |
|--------|------|-----------|-------------------------|------------|-------------------------|-----------|-------------------------|-----------|-------------------------|-----------|-------------------------|--------------------|
| | | | of which: Securities | | of which: Securities | | of which: Securities | | of which: Securities | | of which: Securities | government debt |
| | | S177952M | S188615M | S240301M | S299179M | S382950M | S439258M | S501942M | S533285M | S569014M | S586188M | S319464M |
| 2013 . | | 103,770 | 99,423 | 660,415 | 402,147 | 405,018 | 394,256 | 241,806 | 219,634 | 658,683 | 618,842 | 2,069,692 |
| 2014 . | | 106,370 | 101,988 | 667,274 | 401,818 | 442,726 | 434,943 | 203,205 | 180,305 | 716,328 | 672,916 | 2,135,902 |
| 2013 - | Sept | 103,523 | 99,211 | 671,063 | 416,931 | 386,431 | 375,871 | 249,575 | 224,942 | 658,328 | 619,808 | 2,068,920 |
| | Oct | 103,642 | 99,311 | 668,053 | 415,942 | 391,898 | 381,716 | 241,215 | 218,189 | 681,116 | 642,517 | 2,085,925 |
| | Nov | 103,715 | 99,381 | 670,650 | 418,279 | 400,308 | 390,287 | 244,443 | 222,052 | 685,856 | 646,546 | 2,104,971 |
| | Dec | 103,770 | 99,423 | 660,415 | 402,147 | 405,018 | 394,256 | 241,806 | 219,634 | 658,683 | 618,842 | 2,069,692 |
| 2014 - | Jan | 103,945 | 99,598 | 657,309 | 397,316 | 397,117 | 386,706 | 243,585 | 218,108 | 688,050 | 648,210 | 2,090,007 |
| | Feb | 104,514 | 100,158 | 663,269 | 403,179 | 373,851 | 363,940 | 273,969 | 251,084 | 691,946 | 652,108 | 2,107,547 |
| | Mar | 105,211 | 100,851 | 669,502 | 406,078 | 409,458 | 399,976 | 240,557 | 217,773 | 695,722 | 655,900 | 2,120,449 |
| | Apr | 104,361 | 100,001 | 673,678 | 411,952 | 401,412 | 391,788 | 254,434 | 231,758 | 713,132 | 671,858 | 2,147,017 |
| | May | 105,046 | 100,680 | 673,241 | 410,424 | 403,897 | 394,537 | 251,085 | 228,519 | 733,717 | 692,406 | 2,166,986 |
| | June | 105,542 | 101,166 | 665,741 | 403,214 | 423,926 | 414,065 | 244,333 | 221,551 | 729,125 | 687,929 | 2,168,667 |
| | July | 105,068 | 100,687 | 660,865 | 400,596 | 430,212 | 422,967 | 232,146 | 209,592 | 740,616 | 699,239 | 2,168,907 |
| | Aug | 104,378 | 100,014 | (661,933) | (403,541) | (430,422) | (423,510) | (223,390) | (200,241) | 728,392 | 686,825 | 2,148,515 |
| | Sept | 105,138 | 100,771 | 657,698 | 399,237 | 433,719 | 426,640 | 213,608 | 190,529 | 724,245 | 682,699 | 2,134,408 |
| | Oct | 105,847 | 101,466 | 674,110 | 418,898 | 439,998 | 433,254 | 212,722 | 189,464 | 725,927 | 683,644 | 2,158,604 |
| | Nov | 105,985 | 101,596 | 675,174 | 414,730 | 448,267 | 441,298 | 201,304 | 179,895 | 730,289 | 688,006 | 2,161,018 |
| | Dec | 106,370 | 101,988 | 667,274 | 401,818 | 442,726 | 434,943 | 203,205 | 180,305 | 716,328 | 672,916 | 2,135,902 |
| 2015 - | Jan | (106,373) | (101,988) | (676,462) | (412,733) | (433,094) | (425,855) | (212,548) | (187,784) | (738,381) | (694,970) | (2,166,858) |
| | Feb | (105,812) | (101,416) | (677,396) | (413,601) | (440,753) | (433,846) | (192,197) | (170,570) | (754,034) | (708,518) | (2,170,192) |
| | Mar | (112,173) | (107,735) | (673,691) | (408,005) | (457,695) | (450,554) | (170,122) | (149,076) | (771,802) | (726,308) | (2,185,484) |
| | Apr | (118,512) | (114,069) | (674,946) | (408,964) | (445,254) | (438,449) | (175,118) | (154,401) | (781,976) | (736,272) | (2,195,805) |
| | May | (125,078) | (120,634) | (681,170) | (412,921) | (446,655) | (440,003) | (177,475) | (156,798) | (788,854) | (743,144) | (2,219,231) |
| | June | (131,352) | (126,903) | (676,153) | (405,082) | (434,383) | (427,065) | (189,978) | (169,813) | (772,769) | (727,290) | (2,204,635) |
| | July | (138,386) | (133,986) | (669,618) | (403,225) | (445,423) | (438,560) | (173,547) | (153,761) | (773,187) | (727,711) | (2,200,159) |
| | Aug | (142,834) | (138,428) | | | | | | | | | (2,184,671) |

General government debt: by subsector

| | | C | Central government | | | Lo | cal |
|-------------|---------------------|---------------------|--------------------|-------------------|-----------|---------------------|---------------------|
| | Unconsolidated debt | Consolidating items | | Consolidated debt | nich: | Unconsolidated debt | Consolidating items |
| | | | | Securities | MFI loans | | |
| | S079329M | S102740M | S630911M | S554881M | S288236M | S139396M | S148651M |
| 2013 | 1,972,762 | 11,381 | 1,961,381 | 1,712,398 | 53,562 | 137,330 | 29,177 |
| 2014 | 2,048,547 | 11,564 | 2,036,983 | 1,771,443 | 54,464 | 139,134 | 40,429 |
| 2013 - Sept | 1,969,218 | 10,574 | 1,958,644 | 1,714,368 | 53,188 | 133,391 | 23,308 |
| Oct | 1,987,616 | 10,546 | 1,977,069 | 1,735,343 | 52,751 | 137,993 | 29,302 |
| Nov | 2,007,324 | 10,829 | 1,996,495 | 1,754,327 | 52,811 | 138,013 | 29,695 |
| Dec | 1,972,762 | 11,381 | 1,961,381 | 1,712,398 | 53,562 | 137,330 | 29,177 |
| 2014 - Jan | 1,991,403 | 11,234 | 1,980,169 | 1,728,091 | 52,437 | 138,868 | 29,190 |
| Feb | 2,010,506 | 11,282 | 1,999,224 | 1,748,671 | 52,393 | 137,584 | 29,398 |
| Mar | 2,023,964 | 11,301 | 2,012,663 | 1,758,811 | 52,475 | 137,245 | 29,650 |
| Apr | 2,050,431 | 11,369 | 2,039,062 | 1,785,653 | 52,233 | 137,475 | 29,647 |
| May | 2,071,334 | 11,405 | 2,059,929 | 1,804,997 | 52,875 | 138,173 | 31,279 |
| June | 2,076,487 | 11,303 | 2,065,184 | 1,806,769 | 52,992 | 136,977 | 33,678 |
| July | 2,077,377 | 11,192 | 2,066,185 | 1,811,977 | 52,863 | 139,319 | 36,770 |
| Aug | 2,057,548 | 11,092 | 2,046,456 | 1,793,079 | 52,803 | 139,324 | 37,431 |
| Sept | 2,043,568 | 10,807 | 2,032,761 | 1,778,848 | 53,385 | 139,146 | 37,670 |
| Oct | 2,069,524 | 11,071 | 2,058,453 | 1,805,762 | 53,638 | 138,728 | 38,738 |
| Nov | 2,071,446 | 11,082 | 2,060,364 | 1,804,676 | 53,246 | 140,354 | 39,888 |
| Dec | 2,048,547 | 11,564 | 2,036,983 | 1,771,443 | 54,464 | 139,134 | 40,429 |
| 015 - Jan | (2,079,632) | (11,348) | (2,068,284) | (1,802,844) | (53,428) | (138,834) | (40,431) |
| Feb | (2,082,993) | (11,077) | (2,071,915) | (1,807,514) | (58,008) | (138,399) | (40,286) |
| Mar | (2,097,077) | (10,980) | (2,086,097) | (1,821,266) | (57,831) | (139,479) | (40,283) |
| Apr | (2,107,345) | (11,032) | (2,096,313) | (1,831,814) | (58,567) | (139,525) | (40,211) |
| May | (2,130,362) | (11,153) | (2,119,209) | (1,853,287) | (58,468) | (139,764) | (39,957) |
| June | (2,118,148) | (11,045) | (2,107,103) | (1,836,358) | (58,437) | (138,007) | (40,644) |
| July | (2,114,869) | (11,264) | (2,103,605) | (1,837,497) | (57,292) | (138,604) | (42,405) |
| Aug | (2,100,117) | (11,217) | (2,088,900) | (1,821,927) | (57,410) | (137,814) | (42,404) |

Table 6 *TCCE0225*

| | government | | | Social security institutions | | |
|----------|-------------------|-----------|---------------------|------------------------------|-------------------|-------------------------|
| | Consolidated debt | | | | | 0 |
| | of wh | nich: | Unconsolidated debt | Consolidating items | Consolidated debt | General government debt |
| | Securities | MFI loans | | | | |
| S653442M | S595969M | S308890M | S159481M | S167668M | S493639M | S319464M |
| 108,153 | 21,904 | 77,382 | 158 | | 158 | 2,069,692 |
| 98,705 | 20,526 | 71,457 | 213 | | 213 | 2,135,902 |
| 110,083 | 22,395 | 78,808 | 193 | | 193 | 2,068,920 |
| 108,692 | 22,332 | 77,675 | 164 | | 164 | 2,085,925 |
| 108,317 | 22,217 | 77,441 | 159 | | 159 | 2,104,97 |
| 108,153 | 21,904 | 77,382 | 158 | | 158 | 2,069,692 |
| 109,678 | 21,848 | 79,299 | 160 | | 160 | 2,090,007 |
| 108,185 | 21,798 | 78,183 | 138 | | 138 | 2,107,54 |
| 107,594 | 21,767 | 77,925 | 192 | | 192 | 2,120,449 |
| 107,828 | 21,704 | 78,257 | 126 | | 126 | 2,147,017 |
| 106,893 | 21,569 | 77,505 | 164 | | 164 | 2,166,986 |
| 103,300 | 21,157 | 74,085 | 184 | | 184 | 2,168,66 |
| 102,549 | 21,104 | 74,437 | 174 | | 174 | 2,168,90 |
| 101,893 | 21,053 | 74,092 | 166 | | 166 | 2,148,51 |
| 101,476 | 21,029 | 73,614 | 170 | | 170 | 2,134,40 |
| 99,991 | 20,964 | 72,500 | 160 | | 160 | 2,158,60 |
| 100,466 | 20,849 | 73,116 | 188 | | 188 | 2,161,01 |
| 98,705 | 20,526 | 71,457 | 213 | | 213 | 2,135,90 |
| (98,402) | (20,486) | (71,393) | (172) | () | (172) | (2,166,858 |
| (98,113) | (20,437) | (71,208) | (163) | () | (163) | (2,170,192 |
| (99,197) | (20,412) | (72,271) | (190) | () | (190) | (2,185,484 |
| (99,314) | (20,341) | (72,627) | (179) | () | (179) | (2,195,805 |
| (99,807) | (20,211) | (73,266) | (215) | () | (215) | (2,219,231 |
| (97,364) | (19,794) | (71,117) | (168) | () | (168) | (2,204,635 |
| (96,199) | (19,744) | (70,135) | (355) | () | (355) | (2,200,159 |
| (95,410) | (19,698) | (69,432) | (361) | () | (361) | (2,184,671 |

The Public Finances, borrowing requirement and debt

Table 7 *TCCE0325*

General government debt: by residual maturity

(millions of euros, years)

| | Debt with residual | Debt with resi | | Debt with residue over 5 | | | General |
|-------------|------------------------|----------------|---------------|--------------------------|---------------|---------------------------|--------------------|
| | maturity up to 1 year | OVCI I dila d | of which: | | of which: | Average residual maturity | government debt |
| | ı you. | | variable rate | | variable rate | | |
| | S897714M | S381602M | S388595M | S401566M | S416526M | S426962M | S319464M |
| 2013 | 517,251 | 679,627 | 204,079 | 872,814 | 127,944 | 6.9 | 2,069,692 |
| 2014 | 524,795 | 697,227 | 217,997 | 913,879 | 150,064 | 6.8 | 2,135,902 |
| 2013 - Sept | 530,484 | 667,225 | 185,411 | 871,211 | 135,884 | 6.9 | 2,068,920 |
| Oct | 526,773 | 673,981 | 185,618 | 885,171 | 137,977 | 6.9 | 2,085,925 |
| Nov | 520,282 | 696,527 | 217,847 | 888,162 | 128,666 | 6.8 | 2,104,971 |
| Dec | 517,251 | 679,627 | 204,079 | 872,814 | 127,944 | 6.9 | 2,069,692 |
| 2014 - Jan | 518,154 | 691,096 | 205,514 | 880,757 | 127,768 | 6.9 | 2,090,007 |
| Feb | 534,150 | 704,297 | 207,407 | 869,100 | 127,922 | 6.8 | 2,107,547 |
| Mar | 539,030 | 721,329 | 209,080 | 860,091 | 130,961 | 6.8 | 2,120,449 |
| Apr | 539,029 | 710,781 | 208,989 | 897,206 | 156,539 | 6.8 | 2,147,017 |
| May | 527,368 | 737,616 | 210,561 | 902,002 | 158,876 | 6.8 | 2,166,986 |
| June | 543,879 | 710,620 | 210,113 | 914,168 | 161,676 | 6.8 | 2,168,667 |
| July | 537,217 | 701,843 | 210,970 | 929,848 | 163,697 | 6.8 | 2,168,907 |
| Aug | 530,628 | 690,181 | 212,936 | 927,707 | 163,434 | 6.8 | 2,148,515 |
| Sept | 508,797 | 731,471 | 221,247 | 894,140 | 146,689 | 6.8 | 2,134,408 |
| Oct | 502,315 | 740,728 | 220,822 | 915,561 | 160,237 | 6.8 | 2,158,604 |
| Nov | 506,556 | 742,137 | 233,862 | 912,325 | 149,972 | 6.8 | 2,161,018 |
| Dec | 524,795 | 697,227 | 217,997 | 913,879 | 150,064 | 6.8 | 2,135,902 |
| 2015 - Jan | (528,582) | (708,309) | (218,606) | (929,968) | (151,768) | (6.8) | (2,166,858) |
| Feb | (504,090) | (741,272) | (218,617) | (924,830) | (155,470) | (6.8) | (2,170,192) |
| Mar | (497,271) | (765,901) | (210,543) | (922,312) | (157,531) | (6.9) | (2,185,484) |
| Apr | (506,415) | (764,322) | (230,978) | (925,068) | (151,565) | (6.9) | (2,195,805) |
| May | (521,968) | (760,535) | (231,535) | (936,729) | (156,066) | (6.8) | (2,219,231) |
| June | (491,453) | (764,427) | (231,866) | (948,755) | (154,807) | (7.1) | (2,204,635) |
| July | (487,160) | (750,430) | (217,320) | (962,570) | (158,570) | (7.1) | (2,200,159) |
| Aug | (500,896) | (717,144) | (217,307) | (966,631) | (160,525) | (7.1) | (2,184,671) |

Table 8

The Public Finances, borrowing requirement and debt

Gross general government debt position: by original maturity, instrument, currency of denomination and residence of the creditors

| By maturing S255056M 2,13,5902 1,13,5002 < | | | 2013 | 2014 | 2014 Sept. | 2014 Oct. | 2014 Nov. | 2014 Dec. | 2015 Jan. | 2015 Feb. | 2015 Mar. | 2015 Apr. | 2015 May | 2015 June | 2015 July | 2015 Aug. |
|--|---|----------|-----------|-----------|------------|-----------|-----------|-------------|--------------|---------------|-------------|-------------|-------------|-------------|--------------|-------------|
| urity \$256085M 313,999 310,627 312,155 306,374 307,896 urity \$255530M 156,731 172,071 161,951 160,595 163,812 urity \$255530M 140,581 124,540 137,511 134,475 132,739 urity \$256738M 1,755,693 1,825,275 1,822,263 1,84,475 11,345 year or less \$266738M 1,1416 11,466 114,475 14,856,941 198,660 sthan one year \$2272638 191,718 202,627 185,070 184,363 187,055 lities \$228897M 1,455,442 1,611,106 1,625,611 1,656,288 1,654,462 \$288897M 1,552,442 1,611,06 1,477,296 1,507,89 1,505,39 lities \$2288235M 1,402,003 1,44,802 1,477,296 1,507,89 1,505,39 sc289588M 1,734,302 1,73,998 1,799,877 1,47,672 147,672 n \$2307323M 1,78,808 1,799,877< | Total gross general government debt | S319464M | 2,069,692 | 2,135,902 | 2,134,408 | 2,158,604 | 2,161,018 | 2,135,902 (| 2,166,858) (| (2,170,192) | (2,185,484) | (2,195,805) | (2,219,231) | | (2,200,159) | (2,184,671) |
| Itiles S265630M 156,731 172,071 161,951 16395 163,812 17130M 140,581 172,071 161,951 173,475 132,739 111,345 173,540 1756,693 1,825,233 1,825,233 1,825,233 1,825,233 1,835,121 134,475 132,739 1,825,726 1,833,121 134,475 135,693 1,825,235 1,825,233 1,825,234 1,835,312 1,835,325,323 1,335,325,323 1,335,325,323 1,335,325,323 1,335,325,323 1,335,325,325 1,335,325,323 1,335,325,323 1,335,325,323 1,335,325,323 1,335,325,323 1,335,325,323 1,335,325,323 1,335,325,323 1,335,325,325,325 1,335,325 1,335,325,325 1,335,325 1,335,325 1,335,325 1,335,325 1,335,325 1,335,325 1,335,325 1,33 | By maturity Short-term by original maturity | S250685M | 313.999 | 340.627 | 312,155 | 306.374 | 307.896 | 310.627 | (317 493) | (313,688) | (312,990) | (311, 118) | (312,993) | (317.917) | (312,832) | (310.912) |
| Itilies S2604730M 140,581 124,540 137,511 134,475 132,739 urity S260419M 1,6887 14,017 12,693 11,345 113,445 11,345 year or less S260419M 1,755,693 1,825,275 1,822,253 1,852,230 1,835,121 year or less S26738M 1,718 202,627 1,826,275 1,852,230 1,833,121 spear or less S275638M 191,718 202,627 185,070 184,363 187,055 ethan one year S288238M 191,718 202,627 185,070 184,362 1,654,462 S288238M 1,402,003 1,464,802 1,477,296 1,507,889 1,505,730 lities S294377M 158,400 173,988 145,352 147,090 147,672 147,672 n S296588M 1,734,302 1,791,989 1,799,877 1,826,757 2,156,757 2,156,757 2,156,757 2,156,757 2,156,757 2,156,757 2,156,757 2,156,759 2,140,0729 | Currency and deposits | S255130M | 156,731 | 172,071 | 161,951 | 160,595 | 163,812 | 172,071 | (173,392) | (170,162) | (170,565) | (169,670) | (171,343) | (175,673) | (172,570) | (173,509) |
| urity S260419M 16,887 14,017 12,893 11,305 11,345 year or less S260580M 1,755,693 1,825,275 1,822,253 1,832,121 1,985,021 year or less S267138M 203,252 214,168 196,642 195,941 198,660 year or less S267138M 203,252 214,168 196,642 195,941 198,560 strain one year S2778651M 11,415 11,466 11,477 11,491 11,522 sthan one year S287247M 1,550 952 1,225,611 1,656,288 1,654,462 S288235M 1,402,003 1,464,802 1,477,296 1,507,889 1,505,730 lities S294377M 148,888 145,352 147,090 147,269 147,672 n S294377M 1,58,400 173,098 1,799,877 1,826,726 1,825,525 lities S303323M 1,734,302 1,791,969 1,799,877 1,410,163 1,410,163 1,430,729 S315045M < | Debt securities | S571730M | 140,581 | 124,540 | 137,511 | 134,475 | 132,739 | 124,540 | (131,881) | (131,743) | (130,048) | (129,013) | (128,943) | (127,997) | (128,014) | (125,742) |
| vyear or less S250580M 1,755,693 1,825,275 1,822,253 1,822,253 1,853,121 1,853,121 vyear or less S277256M 119 75 96 88 18,660 S277256M 119,718 202,627 185,070 184,363 187,065 e than one year S277857M 11,415 11,466 11,477 11,491 11,522 e than one year S287847M 1,552,442 1,611,106 1,625,611 1,656,288 1,654,462 S288235M 1,402,003 1,464,802 1,477,296 1,507,889 1,507,889 1,507,889 1,773,996 1,777,296 1,507,889 1,773,998 1,799,877 1,826,726 1,47,657 Itilies S299588M 1,784,302 1,791,969 1,799,877 1,70,664 170,539 Itilies S307307M 2,067,804 2,132,682 2,131,574 2,156,757 2,158,158 S315045M 1,411,009 1,419,574 1,410,163 1,432,677 1,430,729 S569014M 658,683 | MFI loans and other liabilities | S260419M | 16,687 | 14,017 | 12,693 | 11,305 | 11,345 | 14,017 | (12,220) | (11,784) | (12,378) | (12,434) | (12,707) | (14,248) | (12,249) | (11,661) |
| year or less S267138M 203,252 214,168 196,642 196,941 198,660 S2725638M 191,718 202,627 185,070 184,363 187,055 lities S275638M 191,718 202,627 185,070 184,363 187,055 e than one year S278857M 1,514,16 1,625,611 1,624,462 1,614,10 s than one year S287887M 1,522,442 1,611,10 1,625,611 1,656,288 1,654,462 S288235M 1,402,003 1,464,802 1,477,296 1,507,889 1,505,730 lities S294476M 158,400 173,098 163,272 161,814 164,954 S299588M 1,734,302 1,791,969 1,799,877 1,825,525 147,69 147,69 Ilites S303223M 1,76,99 1,799,877 1,25,757 2,158,158 Ilites S307307M 2,067,804 2,132,682 2,131,574 2,155,757 2,168,158 S569074M 1,411,009 1,419,574 1,410,163 1, | Long-term by original maturity | S050580M | 1,755,693 | 1,825,275 | 1,822,253 | 1,852,230 | 1,853,121 | | | | | | (1,906,238) | (1,886,717) | (1,887,327) | (1,873,758) |
| S277256M | With payment due in one year or less | S267138M | 203,252 | 214,168 | 196,642 | 195,941 | 198,660 | 214,168 | (211,088) | (190,401) | (184,281) | (195,297) | (208,975) | (173,536) | (174,327) | (189,984) |
| Ities S275638M 191,718 202,627 185,070 184,363 187,055 lities S278851M 11,415 11,466 11,477 11,491 11,522 ethan one year S281247M 1,552,442 1,611,106 1,625,611 1,656,288 1,654,462 1,286,288 1,554,462 1,286,288 1,654,462 1,286,288 1,402,003 1,464,802 1,477,296 1,507,899 1,505,730 11,68 | Currency and deposits | S271256M | 119 | 75 | 96 | 88 | 83 | 75 | (71) | (69) | (69) | (67) | (99) | (48) | (47) | (47) |
| ethan one year S278857M 11,415 11,466 11,477 11,491 11,522 e than one year S287247M 1,552,442 1,611,106 1,625,611 1,656,288 1,654,462 S288235M 1,402,003 1,464,802 1,477,296 1,507,889 1,505,730 lities S294377M 148,888 145,352 147,090 147,269 1,705,730 lities S294476M 158,400 173,098 163,272 161,814 164,954 S299588M 1,734,302 1,791,969 1,799,877 1,826,726 1,825,525 Ilities S303223M 176,990 170,835 171,259 170,064 170,539 n S307307M 2,067,804 2,132,682 2,131,574 2,155,757 2,158,158 S016663M 1,411,009 1,419,574 1,410,163 1,432,677 1,430,729 S569014M 658,683 716,328 722,927 725,927 730,289 | Debt securities | S275638M | 191,718 | 202,627 | 185,070 | 184,363 | 187,055 | 202,627 | (199,542) | (178,681) | (172,359) | (183,325) | (196,993) | (164,961) | (165,778) | (181,446) |
| e than one year S281247M 1,552,442 1,611,106 1,626,611 1,666,288 1,654,462 S285897M 1,550 952 1,225 1,131 1,059 S288235M 1,402,003 1,464,802 1,477,296 1,507,889 1,505,730 lities S294377M 148,888 145,352 147,090 147,269 147,672 S299588M 1,734,302 1,791,969 1,799,877 1,826,726 1,825,525 Ities S303223M 176,990 170,835 171,259 170,064 170,539 n S307307M 2,067,804 2,132,682 2,131,574 2,155,757 2,158,158 S016663M 1,411,009 1,419,574 1,410,163 1,432,677 1,430,729 S569014M 658,683 716,328 712,245 725,927 730,289 | MFI loans and other liabilities | S278851M | 11,415 | 11,466 | 11,477 | 11,491 | 11,522 | 11,466 | (11,476) | (11,651) | (11,853) | (11,905) | (11,916) | (8,527) | (8,502) | (8,491) |
| 1,550 952 1,225 1,131 1,059 1,402,003 1,464,802 1,477,296 1,507,889 1,505,730 1,464,802 1,477,296 1,507,889 1,505,730 1,284,700 1,734,302 1,791,969 1,799,877 1,826,726 1,825,525 1,791,969 1,799,877 1,826,726 1,825,525 1,791,969 1,799,877 1,826,726 1,825,525 1,791,835 1,71,259 1,70,644 1,70,539 1,70,644 1,70,539 1,411,009 1,419,574 1,410,163 1,432,677 1,430,729 1,410,163 1,410,163 1,410,163 1,410,163 1,410,163 1,410,163 1,410,163 1,410,163 1,410,189 1,410,189 1,410,189 1,410,163 1,410,163 1,432,677 1,430,729 1,410,183 1,432,677 1,430,729 1,410,163 1,410,163 1,410,163 1,410,163 1,410,189 1,410,1 | With payment due in more than one year | | 1,552,442 | 1,611,106 | 1,625,611 | 1,656,288 | 1,654,462 | 1,611,106 | | | | | (1,697,263) | (1,713,182) | (1,713,000) | (1,683,775) |
| 1,402,003 | Currency and deposits | S285897M | 1,550 | 952 | 1,225 | 1,131 | 1,059 | 952 | (968) | (873) | (855) | (842) | (828) | (836) | (824) | (813) |
| Ities S294377M 148,888 145,352 147,090 147,269 147,672 | Debt securities | S288235M | 1,402,003 | 1,464,802 | 1,477,296 | 1,507,889 | 1,505,730 | 1,464,802 | 1,491,906) | (1,517,528) | (1,539,271) | (1,539,817) | (1,547,562) | (1,563,195) | (1,563,450) | (1,534,436) |
| S94476M 158,400 173,098 163,272 161,814 164,954 S299588M 1,734,302 1,791,969 1,799,877 1,826,726 1,825,525 Iiiies S303223M 176,990 170,835 171,259 170,064 170,539 n S307307M 2,067,804 2,132,682 2,131,574 2,155,757 2,158,158 S016663M 1,888 3,220 2,834 2,847 2,860 S315045M 1,411,009 1,419,574 1,410,163 1,432,677 1,430,729 S569014M 658,683 716,328 724,245 725,927 730,289 | MFI loans and other liabilities | S294377M | 148,888 | 145,352 | 147,090 | 147,269 | 147,672 | 145,352 | (145,474) | (147,701) | (148,086) | (148,732) | (148,872) | (149,151) | (148,726) | (148,526) |
| S944476M 158,400 173,098 163,272 161,814 164,954 S299588M 1,734,302 1,791,969 1,799,877 1,826,726 1,825,525 Ities S303223M 176,990 170,835 171,259 170,064 170,539 n S307307M 2,067,804 2,132,682 2,131,574 2,155,757 2,158,158 S016663M 1,411,009 1,419,574 1,410,163 1,432,677 1,430,729 S569014M 658,683 716,328 722,245 725,927 730,289 | By instrument | | | | | | | | | | | | | | | |
| S299588M 1,734,302 1,791,969 1,799,877 1,826,726 1,825,525 ilties S303223M 176,990 170,835 171,259 170,064 170,539 nn S307307M 2,067,804 2,132,682 2,131,574 2,155,757 2,158,158 S016663M 1,818 3,220 2,834 2,847 2,860 S569014M 658,683 716,328 724,245 725,927 730,289 | Currency and deposits | S944476M | 158,400 | 173,098 | 163,272 | 161,814 | 164,954 | 173,098 | (174,360) | (171,104) | (171,488) | (170,579) | (172,239) | (176,557) | (173,440) | (174,368) |
| n S303223M 176,990 170,835 171,259 170,064 170,539 n S307307M 2,067,804 2,132,682 2,131,574 2,155,757 2,158,158 S016663M 1,888 3,220 2,834 2,847 2,860 S315045M 1,411,009 1,419,574 1,410,163 1,432,677 1,430,729 S569014M 658,683 716,328 724,245 725,927 730,289 | Debt securities | S299588M | 1,734,302 | 1,791,969 | 1,799,877 | 1,826,726 | 1,825,525 | | | (1,827,952) | (1,841,678) | | | (1,856,152) | (1,857,242) | (1,841,625) |
| n S307307M 2.067,804 2,132,682 2,131,574 2,155,757 2,158,158 S016663M 1,888 3,220 2,834 2,847 2,860 S315045M 1,411,009 1,419,574 1,410,163 1,432,677 1,430,729 S569014M 658,683 716,328 724,245 725,927 730,289 | MFI loans and other liabilities | S303223M | 176,990 | 170,835 | 171,259 | 170,064 | 170,539 | 170,835 | (169,169) | (171,136) | (172,317) | (173,071) | (173,494) | (171,926) | (169,478) | (168,678) |
| S307307M 2,067,804 2,132,682 2,131,574 2,155,757 2,158,158 S016663M 1,888 3,220 2,834 2,847 2,860 S315045M 1,411,009 1,419,574 1,410,163 1,432,677 1,430,729 S569014M 658,683 716,328 724,245 725,927 730,289 | By currency of denomination | | | | | | | | | | | | | | | |
| S016663M 1,888 3,220 2,847 2,847 2,860 3,220 (3,455) (3,482) (3,631) (3,545) (3,545) (3,631) (3,545) (3,641) (3,464) (3,464) \$315045M 1,411,009 1,419,574 1,410,163 1,419,574 1,430,729 1,419,574 <t< th=""><th>Domestic currency</th><th>S307307M</th><th>2,067,804</th><th>2,132,682</th><th>2,131,574</th><th>2,155,757</th><th>2,158,158</th><th>2,132,682</th><th>2,163,403)</th><th>(2, 166, 709)</th><th>(2,181,852)</th><th>(2,192,260)</th><th>(2,215,621)</th><th>(2,201,171)</th><th>(2, 196,633)</th><th>(2,181,223)</th></t<> | Domestic currency | S307307M | 2,067,804 | 2,132,682 | 2,131,574 | 2,155,757 | 2,158,158 | 2,132,682 | 2,163,403) | (2, 166, 709) | (2,181,852) | (2,192,260) | (2,215,621) | (2,201,171) | (2, 196,633) | (2,181,223) |
| S315045M 1,411,009 1,419,574 1,410,163 1,432,677 1,430,729 1,419,574 (1,428,477) (1,416,157) (1,413,682) (1,413,830) (1,430,378) (1,431,866) (1,831,86 | Foreign currency | S016663M | 1,888 | 3,220 | 2,834 | 2,847 | 2,860 | 3,220 | (3,455) | (3,482) | (3,631) | (3,545) | (3,611) | (3,464) | (3,527) | (3,448) |
| S315045M 1,411,009 1,419,574 1,410,163 1,432,677 1,430,729 1,419,574 (1,428,477) (1,416,157) (1,416,157) (1,413,682) (1,413,882) (1,433,885) (1,431,866) (1,431,866) (1,431,866) (1,431,866) (1,431,976) (1,431,976) (1,431,976) (1,431,976) (1,431,976) (1,431,976) (1,431,976) (1,431,976) (1,431,976) (1,431,976) | By residence of the creditor | | | | | | | | | | | | | | | |
| \$569014M 658,683 716,328 724,245 725,927 730,289 716,328 (738,381) (754,034) (771,802) (781,976) (788,854) (772,769) | Domestic creditors | S315045M | 1,411,009 | 1,419,574 | 1,410,163 | 1,432,677 | 1,430,729 | 1,419,574 | 1,428,477) | (1,416,157) | (1,413,682) | (1,413,830) | (1,430,378) | (1,431,866) | (1,426,973) | 1 |
| | Foreign creditors | S569014M | 658,683 | 716,328 | 724,245 | 725,927 | 730,289 | 716,328 | (738,381) | (754,034) | (771,802) | (781,976) | (788,854) | (772,769) | (773,187) | : |

Table 9

The Public Finances, borrowing requirement and debt

Gross central government debt position: by original maturity, instrument, currency of denomination and residence of the creditors

| | | 2013 | 2014 | 2014 Sept. | 2014 Oct. | 2014 Nov. | 2014 Dec. | 2015 Jan. | 2015 Feb. | 2015 Mar. | 2015 Apr. | 2015 May | 2015 June | 2015 July | 2015 Aug. |
|--|----------|-----------|-----------|------------|-----------|-----------|-------------|-----------------------------------|---|-------------------------------------|-------------------------|-------------|---|-------------|-------------|
| Total gross central government debt | S079329M | 1,972,762 | 2,048,547 | 2,043,568 | 2,069,524 | 2,071,446 | 2,048,547 (| 2,048,547 (2,079,632) (2,082,993) | (2,082,993) | (2,097,077) (2,107,345) (2,130,362) | (2,107,345) | | (2,118,148) | (2,114,869) | (2,100,117) |
| By maturity | | | | | | | | | | | | | | | |
| Short-term by original maturity | S335556M | 303,624 | 303,556 | 304,249 | 299,716 | 300,962 | 303,556 | (310,876) | (307,114) | (305,766) | (303,972) | (305,313) | (310,447) | (305,863) | (304,397) |
| Currency and deposits | S342477M | 156,731 | 172,071 | 161,951 | 160,595 | 163,812 | 172,071 | (173,392) | (170,162) | (170,565) | (169,670) | (171,343) | (175,673) | (172,570) | (173,509) |
| Debt securities | S347911M | 141,082 | 125,480 | 137,990 | 134,970 | 133,219 | 125,480 | (132,822) | (132,367) | (130,670) | (129,614) | (129,501) | (128,552) | (128,569) | (126,280) |
| MFI loans and other liabilities | S353217M | 5,811 | 6,005 | 4,308 | 4,151 | 3,931 | 6,005 | (4,661) | (4,585) | (4,531) | (4,689) | (4,469) | (6,222) | (4,725) | (4,608) |
| Long-term by original maturity | S360152M | 1,669,138 | 1,744,991 | 1,739,319 | 1,769,808 | 1,770,484 | 1,744,991 | (1,768,756) | (1,775,879) | (1,791,312) | (1,803,372) | (1,825,049) | (1,807,701) | (1,809,006) | (1,795,720) |
| With payment due in one year or less | S369718M | 196,547 | 207,819 | 190,223 | 189,596 | 192,288 | 207,819 | (204,742) | (184,184) | (177,997) | (188,951) | (202,585) | (168,878) | (169,714) | (185,298) |
| Currency and deposits | S586452M | 119 | 75 | 96 | 88 | 83 | 75 | (71) | (69) | (69) | (67) | (99) | (48) | (47) | (47) |
| Debt securities | S590925M | 190,392 | 201,424 | 183,879 | 183,231 | 185,923 | 201,424 | (198,353) | (177,629) | (171,347) | (182,271) | (195,907) | (164,073) | (164,912) | (180,493) |
| MFI loans and other liabilities | S594041M | 6,037 | 6,320 | 6,249 | 6,277 | 6,283 | 6,320 | (6,319) | (6,486) | (6,582) | (6,613) | (6,612) | (4,757) | (4,756) | (4,759) |
| With payment due in more than one year | S596223M | 1,472,591 | 1,537,172 | 1,549,096 | 1,580,212 | 1,578,196 | 1,537,172 | (1,564,013) | (1,591,694) | (1,613,315) | (1,614,421) (1,622,464) | (1,622,464) | (1,638,823) | (1,639,292) | (1,610,422) |
| Currency and deposits | S598731M | 1,550 | 952 | 1,225 | 1,131 | 1,059 | 952 | (968) | (873) | (822) | (842) | (828) | (836) | (824) | (813) |
| Debt securities | S602742M | 1,392,306 | 1,456,103 | 1,467,787 | 1,498,633 | 1,496,616 | 1,456,103 | (1,483,016) | (1,508,595) | (1,530,229) (1,530,962) (1,539,032) | (1,530,962) | (1,539,032) | (1,554,779) | (1,555,281) | (1,526,372) |
| MFI loans and other liabilities | S605777M | 78,735 | 80,117 | 80,085 | 80,449 | 80,521 | 80,117 | (80,101) | (82,226) | (82,230) | (82,618) | (82,603) | (83,209) | (83,187) | (83,238) |
| By instrument | | | | | | | | | | | | | | | |
| Currency and deposits | S608441M | 158,400 | 173,098 | 163,272 | 161,814 | 164,954 | 173,098 | (174,360) | (171,104) | (171,488) | (170,579) | (172,239) | (176,557) | (173,440) | (174,368) |
| Debt securities | S611835M | 1,723,780 | 1,783,007 | 1,789,655 | 1,816,833 | 1,815,758 | 1,783,007 | (1,814,191) | (1,818,591) | (1,832,246) | (1,842,846) | (1,864,440) | (1,847,403) | (1,848,761) | (1,833,144) |
| MFI loans and other liabilities | S626630M | 90,582 | 92,442 | 90,641 | 90,877 | 90,734 | 92,442 | (91,081) | (93,297) | (93,343) | (93,919) | (93,683) | (94,188) | (92,667) | (92,605) |
| By currency of denomination | | | | | | | | | | | | | | | |
| Domestic currency | S654026M | 1,971,131 | 2,045,550 | 2,040,986 | 2,066,929 | 2,068,843 | 2,045,550 | 2,076,425) | 2,045,550 (2,076,425) (2,079,758) (2,093,713) (2,104,103) (2,127,052) (2,114,892) | (2,093,713) | (2,104,103) | (2,127,052) | (2,114,892) | (2,111,551) | (2,096,876) |
| Foreign currency | S664038M | 1,631 | 2,997 | 2,583 | 2,595 | 2,603 | 2,997 | (3,207) | (3,234) | (3,364) | (3,242) | (3,310) | (3,256) | (3,318) | (3,241) |
| By residence of the creditor | | | | | | | | | | | | | | | |
| Domestic creditors | S670895M | 1,326,539 | 1,346,166 | 1,333,130 | 1,357,369 | 1,354,869 | 1,346,166 | 1,355,176) | (1,342,857) | (1,338,809) | (1,338,866) | (1,354,947) | 1,346,166 (1,355,176) (1,342,857) (1,338,809) (1,338,866) (1,354,947) (1,358,424) (1,354,699) | (1,354,699) | : |
| Foreign creditors | S677552M | 646,223 | 702,381 | 710,438 | 712,155 | 716,577 | 702,381 | (724,456) | (740,136) | (758,268) | (768,479) | (775,415) | (759,724) | (760,170) | |
| | | | | | | | | | | | | | | | |

Local government debt: by subsector and instrument

| | | Regions an | d autonomou | s provinces | | Provinces | | | Municipalities | | | |
|--------|--------|------------|-------------|-----------------------------|----------|------------|-----------------------------|----------|----------------|-----------------------------|----------|--------------------|
| | | | of which: | | | of which: | | | of which: | | Other | Local |
| | | | Securities | MFI and CDP spa loans | | Securities | MFI and CDP spa loans | | Securities | MFI and CDP spa loans | entities | government debt |
| | | S599075M | S612101M | S645440M | S893669M | S222859M | S254411M | S274087M | S291319M | S303852M | S737731M | S653442M |
| 2013 . | | 37,737 | 11,556 | 22,208 | 8,442 | 2,965 | 5,395 | 46,152 | 7,335 | 37,476 | 15,822 | 108,153 |
| 2014 . | | 34,467 | 10,807 | 19,824 | 8,042 | 2,786 | 5,195 | 43,941 | 6,894 | 35,981 | 12,255 | 98,705 |
| 2013 - | - Sept | 38,365 | 11,845 | 22,475 | 8,567 | 3,023 | 5,480 | 47,113 | 7,474 | 38,481 | 16,038 | 110,083 |
| | Oct | 37,422 | 11,798 | 21,598 | 8,583 | 3,021 | 5,497 | 46,894 | 7,461 | 38,315 | 15,793 | 108,692 |
| | Nov | 37,618 | 11,708 | 21,905 | 8,587 | 3,010 | 5,510 | 47,058 | 7,446 | 38,482 | 15,054 | 108,317 |
| | Dec | 37,737 | 11,556 | 22,208 | 8,442 | 2,965 | 5,395 | 46,152 | 7,335 | 37,476 | 15,822 | 108,153 |
| 2014 - | - Jan | 38,912 | 11,547 | 23,475 | 8,416 | 2,949 | 5,393 | 45,941 | 7,306 | 37,427 | 16,410 | 109,678 |
| | Feb | 38,320 | 11,504 | 22,934 | 8,415 | 2,948 | 5,395 | 46,036 | 7,299 | 37,625 | 15,415 | 108,185 |
| | Mar | 38,354 | 11,501 | 22,934 | 8,419 | 2,943 | 5,401 | 46,064 | 7,277 | 37,666 | 14,757 | 107,594 |
| | Apr | 38,337 | 11,454 | 23,080 | 8,428 | 2,945 | 5,410 | 46,487 | 7,259 | 38,199 | 14,576 | 107,828 |
| | May | 36,780 | 11,354 | 21,658 | 8,400 | 2,926 | 5,404 | 46,914 | 7,243 | 38,659 | 14,799 | 106,893 |
| | June | 34,539 | 11,129 | 19,472 | 8,269 | 2,872 | 5,330 | 45,511 | 7,111 | 37,088 | 14,981 | 103,300 |
| | July | 34,503 | 11,121 | 19,725 | 8,149 | 2,855 | 5,246 | 44,871 | 7,084 | 36,849 | 15,026 | 102,549 |
| | Aug | 34,131 | 11,077 | 19,398 | 8,157 | 2,855 | 5,255 | 45,120 | 7,077 | 37,168 | 14,486 | 101,893 |
| | Sept | 34,352 | 11,081 | 19,436 | 8,175 | 2,850 | 5,270 | 45,016 | 7,053 | 36,937 | 13,933 | 101,476 |
| | Oct | 34,199 | 11,035 | 19,547 | 8,166 | 2,848 | 5,267 | 44,879 | 7,037 | 36,963 | 12,747 | 99,991 |
| | Nov | 34,769 | 10,948 | 20,188 | 8,174 | 2,834 | 5,287 | 45,075 | 7,023 | 37,192 | 12,448 | 100,466 |
| | Dec | 34,467 | 10,807 | 19,824 | 8,042 | 2,786 | 5,195 | 43,941 | 6,894 | 35,981 | 12,255 | 98,705 |
| 2015 - | - Jan | (33,925) | (10,806) | (19,531) | (7,963) | (2,774) | (5,135) | (43,780) | (6,869) | (35,970) | (12,734) | (98,402) |
| | Feb | (33,773) | (10,769) | (19,378) | (7,961) | (2,769) | (5,140) | (44,286) | (6,890) | (36,515) | (12,094) | (98,113) |
| | Mar | (34,268) | (10,772) | (19,723) | (7,950) | (2,764) | (5,135) | (44,893) | (6,866) | (37,044) | (12,086) | (99,197) |
| | Apr | (34,113) | (10,716) | (19,790) | (7,942) | (2,762) | (5,129) | (45,123) | (6,854) | (37,375) | (12,137) | (99,314) |
| | May | (34,386) | (10,614) | (20,135) | (7,933) | (2,751) | (5,134) | (45,233) | (6,838) | (37,532) | (12,255) | (99,807) |
| | June | (33,901) | (10,373) | (19,783) | (7,887) | (2,709) | (5,132) | (43,472) | (6,703) | (35,779) | (12,103) | (97,364) |
| | July | (33,367) | (10,364) | (19,427) | (7,871) | (2,697) | (5,122) | (43,258) | (6,675) | (35,696) | (11,704) | (96,199) |
| | Aug | (33,256) | (10,325) | (19,358) | (7,866) | (2,696) | (5,120) | (43,522) | (6,667) | (36,008) | (10,765) | (95,410) |

The Public Finances, borrowing requirement and debt

Table 11 *TCCE0275*

Local government debt: by geographical area

| | North-West | North-East | Centre | South | Islands | Local government debt |
|-------------|------------|------------|----------|----------|----------|--------------------------|
| | S775460M | S785031M | S791946M | S800808M | S837146M | S653442M |
| 2013 | 31,086 | 15,513 | 27,542 | 23,667 | 10,346 | 108,153 |
| 2014 | 28,300 | 13,680 | 24,966 | 21,877 | 9,883 | 98,705 |
| 2013 - Sept | 31,549 | 15,890 | 28,318 | 23,735 | 10,591 | 110,083 |
| Oct | 31,416 | 15,740 | 27,394 | 23,629 | 10,513 | 108,692 |
| Nov | 30,953 | 15,636 | 27,340 | 24,015 | 10,373 | 108,317 |
| Dec | 31,086 | 15,513 | 27,542 | 23,667 | 10,346 | 108,153 |
| 2014 - Jan | 30,977 | 15,372 | 28,794 | 23,717 | 10,818 | 109,678 |
| Feb | 31,011 | 15,345 | 28,445 | 23,005 | 10,379 | 108,185 |
| Mar | 30,549 | 15,367 | 28,449 | 22,982 | 10,247 | 107,594 |
| Apr | 30,709 | 15,444 | 28,562 | 22,876 | 10,237 | 107,828 |
| May | 30,633 | 15,385 | 27,394 | 23,064 | 10,418 | 106,893 |
| June | 29,640 | 14,821 | 26,243 | 22,567 | 10,028 | 103,300 |
| July | 29,459 | 14,794 | 25,883 | 22,430 | 9,983 | 102,549 |
| Aug | 29,144 | 14,388 | 25,678 | 22,435 | 10,248 | 101,893 |
| Sept | 28,997 | 14,498 | 25,725 | 22,412 | 9,844 | 101,476 |
| Oct | 28,889 | 14,215 | 25,226 | 22,227 | 9,433 | 99,991 |
| Nov | 28,893 | 13,946 | 25,799 | 22,219 | 9,610 | 100,466 |
| Dec | 28,300 | 13,680 | 24,966 | 21,877 | 9,883 | 98,705 |
| 2015 - Jan | (28,461) | (13,593) | (24,592) | (21,536) | (10,220) | (98,402) |
| Feb | (28,360) | (13,462) | (24,764) | (21,551) | (9,976) | (98,113) |
| Mar | (28,574) | (13,606) | (25,306) | (21,663) | (10,047) | (99,197) |
| Apr | (28,640) | (13,584) | (25,396) | (21,759) | (9,935) | (99,314) |
| May | (28,785) | (13,528) | (25,530) | (21,810) | (10,155) | (99,807) |
| June | (27,999) | (13,018) | (25,086) | (21,368) | (9,894) | (97,364) |
| July | (27,592) | (12,952) | (24,681) | (21,445) | (9,530) | (96,199) |
| Aug | (27,351) | (12,881) | (24,772) | (21,362) | (9,045) | (95,410) |

The Public Finances, borrowing requirement and debt

General government debt, deposits and other assets

| | | General | | Treasury's liquid balances of which: Deposits held with the Bank of Italy Sinking | | | | | General government | Deposits held with resident | Loans to EMU member | Contribution |
|--------|-------|--------------------|-----------|--|----------------------------------|----------------|-----------------------|----------------|----------------------------------|-----------------------------|---------------------|----------------------------|
| | | government debt | | (exc | eluding Sinking fund) of which: | | for the redemption of | Investments of | debt net of Treasury's liquid | MFIs net of liquidity | States I | to ESM paid- in capital |
| | | | | | Treasury payments account | Other deposits | government | liquidity | balances | transactions | EFSF) | |
| | | S319464M | S329544M | | S371683M | S411680M | S399281M | S418613M | S687961M | S752783M | S452657M | S271668M |
| 2013 | | 2,069,692 | 37,640 | 27,620 | 7,973 | 19,647 | 20 | 10,000 | 2,032,052 | 24,682 | 44,156 | 11,465 |
| 2014 | | 2,135,902 | 46,390 | 8,389 | 7,741 | 649 | 1 | 38,000 | 2,089,512 | 25,691 | 45,998 | 14,331 |
| 2013 - | Sept. | 2,068,920 | 40,779 | 23,920 | 811 | 23,110 | 4,777 | 12,082 | 2,028,140 | 26,270 | 42,913 | 8,599 |
| | Oct. | 2,085,925 | 47,501 | 36,389 | 803 | 35,586 | 5,620 | 5,492 | 2,038,423 | 26,437 | 42,913 | 11,465 |
| | Nov. | 2,104,971 | 59,019 | 42,949 | 804 | 42,145 | 20 | 16,050 | 2,045,952 | 26,107 | 43,624 | 11,465 |
| | Dec. | 2,069,692 | 37,640 | 27,620 | 7,973 | 19,647 | 20 | 10,000 | 2,032,052 | 24,682 | 44,156 | 11,465 |
| 2014 - | Jan. | 2,090,007 | 57,877 | 43,476 | 817 | 42,660 | 28 | 14,372 | 2,032,131 | 23,688 | 44,156 | 11,465 |
| | Feb. | 2,107,547 | 64,713 | 50,900 | 812 | 50,088 | 28 | 13,785 | 2,042,834 | 22,757 | 44,156 | 11,465 |
| | Mar. | 2,120,449 | 61,940 | 45,394 | 824 | 44,570 | 28 | 16,518 | 2,058,509 | 25,084 | 44,162 | 11,465 |
| | Apr. | 2,147,017 | 77,421 | 63,423 | 807 | 62,616 | 28 | 13,970 | 2,069,596 | 26,766 | 45,613 | 14,331 |
| | May | 2,166,986 | 92,296 | 75,497 | 843 | 74,654 | 28 | 16,771 | 2,074,691 | 24,938 | 45,613 | 14,331 |
| | June | 2,168,667 | 105,273 | 61,745 | 44,190 | 17,555 | 28 | 43,500 | 2,063,394 | 25,763 | 45,613 | 14,331 |
| | July | 2,168,907 | 109,730 | 62,929 | 62,322 | 607 | 1 | 46,800 | 2,059,177 | 26,226 | 45,806 | 14,331 |
| | Aug. | 2,148,515 | 82,438 | 34,087 | 33,449 | 638 | 1 | 48,350 | 2,066,077 | 24,391 | 45,998 | 14,331 |
| | Sept. | 2,134,408 | 51,556 | 6,455 | 5,703 | 751 | 1 | 45,100 | 2,082,852 | 24,889 | 45,998 | 14,331 |
| | Oct. | 2,158,604 | 69,354 | 23,153 | 22,540 | 613 | 1 | 46,200 | 2,089,250 | 24,109 | 45,998 | 14,331 |
| | Nov. | 2,161,018 | 66,193 | 10,292 | 9,636 | 656 | 1 | 55,900 | 2,094,825 | 23,157 | 45,998 | 14,331 |
| | Dec. | 2,135,902 | 46,390 | 8,389 | 7,741 | 649 | 1 | 38,000 | 2,089,512 | 25,691 | 45,998 | 14,331 |
| 2015 - | Jan. | (2,166,858) | (82,769) | (26,634) | 26,023 | (611) | 5 | 56,130 | (2,084,089) | (21,016) | (45,998) | (14,331) |
| | Feb. | (2,170,192) | (79,124) | (12,089) | 11,462 | (627) | 5 | 67,030 | (2,091,068) | (20,231) | (43,901) | (14,331) |
| | Mar. | (2,185,484) | (78,919) | (15,084) | 14,473 | (611) | 5 | 63,830 | (2,106,565) | (23,246) | (43,901) | (14,331) |
| | Apr. | (2,195,805) | (83,093) | (25,457) | 24,933 | (524) | 5 | 57,630 | (2,112,713) | (23,642) | (43,901) | (14,331) |
| | May | (2,219,231) | (100,932) | (41,944) | 41,357 | (586) | 2,558 | 56,430 | (2,118,300) | (25,198) | (43,901) | (14,331) |
| | June | (2,204,635) | (100,936) | (41,348) | 40,815 | (532) | 2,558 | 57,030 | (2,103,699) | (25,496) | (43,901) | (14,331) |
| | July | (2,200,159) | (96,205) | (36,446) | 36,036 | (411) | 2,558 | 57,200 | (2,103,955) | (26,617) | (43,901) | (14,331) |
| | Aug. | (2,184,671) | (73,717) | (12,459) | 12,048 | (411) | 2,558 | 58,700 | (2,110,954) | (27,006) | (43,901) | (14,331) |

METHODOLOGICAL APPENDIX

GENERAL INDICATIONS

This publication contains figures on the borrowing requirement and debt of general government and its subsectors (central government, local government and social security institutions).

The borrowing requirement does not coincide with the change in the debt mainly owing to the different ways in which Treasury's liquid balances (general government deposits held with the Bank of Italy and Treasury's investments of liquidity) are treated; in fact the borrowing requirement is obtained as the change in the debt net of Treasury's liquid balances. The borrowing requirement and the debt also differ as a consequence of the different accounting standards applied in calculating the two aggregates. In particular: a) in the borrowing requirement issues of securities apart from BOTs are valued net of issue discounts, whereas they are included in the debt at nominal value; and b) in the borrowing requirement liabilities denominated in foreign currencies are converted using the exchange rate obtaining at the transaction settlement date, whereas in the debt they are converted using the end-of-period exchange rate. The formation of the central government borrowing requirement includes transactions with other general government entities; consequently, the borrowing requirements of local government and the social security institutions corresponds exclusively to their additional financing needs with respect to those met by state transfers.

General government debt consists of all the sector's financial liabilities valued at their face value. It is consolidated between and within the subsectors. In other words it excludes liabilities that are assets, consisting of the same instruments, of entities belonging to general government, in line with the definition adopted for the European Economic and Monetary Union's excessive deficit procedure. The aggregate is calculated according to the methodological criteria established in European Council Regulation no. 479/2009 by summing the following categories of financial liabilities: currency and deposits; non-equity securities and loans. Loans from monetary financial institutions are allocated to the general government subsector the final borrower belongs to, i.e. that of the entity required to repay the loan and not that of the entity to which it is disbursed.

Table TCCE0100 provides information about the formation of the central government borrowing requirement, starting from the state budget balance calculated as the balance on a cash basis of current and capital items (except for changes in Treasury's liquid balances); borrowing transactions are thus excluded. The change in treasury accounts balance is calculated as difference between the central government borrowing requirement (calculated on the financing side), with the sign reversed, and the state budget balance. As a memorandum item the table shows the extraordinary revenues arising primarily in connection with privatizations.

Table TCCE0125 shows a breakdown of the general government borrowing requirement by instrument.

Table TCCE0155 shows the breakdown of the general government borrowing requirement by subsector.

Table TCCE0175 shows the breakdown of general government debt by instrument along the same lines as for the borrowing requirement. Securities are divided by maturity, with an indication of the variable rate component. The share of foreign currency debt is also shown.

Table TCCE0200 shows the distribution of general government debt among the following holding sectors: Bank of Italy, other resident monetary financial institutions, resident financial institutions, other residents and non-residents.

Table TCCE0225 shows the distribution of general government debt among the different subsectors. Both the unconsolidated and the consolidated debt of each sector are reported.

Tables TCCE0250 and TCCE0275 cover local government debt. They analyze the debt by subsector (regions and autonomous provinces, provinces, municipalities and other entities) and instrument and by geographical area (north-west, northeast, centre, south and islands).

Table TCCE0300 shows general government debt together with Treasury's liquid balances (deposits held with the Bank of Italy and Treasury liquidity investments), general government deposits held with resident monetary financial institutions (net of Treasury liquidity investments), loans granted to countries belonging to the Economic and Monetary Union (both bilaterally and via the European Financial Stability Facility) and the Italian contribution to the capital of the European Stability Mechanim. The table also shows the debt net of Treasury's liquid balances.

Table TCCE0325 shows the breakdown of general government debt by residual maturity, with an indication of the variable rate component; the average residual maturity of the debt is also shown (in years).

Tables TCCE0350 and TCCE0375 show, for general government and central government respectively, the breakdown of debt by original maturity, instrument, currency and holders' residence.

In addition to this supplement, the historical series are also available in the electronic Statistical Database (BDS) in the Statistics section of the Bank of Italy's website (infostat.bancaditalia.it/inquiry).

NOTES TO THE TABLES

The order of the tables in the following notes is based on their code numbers. The notes to each table are set out below, together with references to the "Notes to the classification variables" section where appropriate.

TCCE0100 - Formation of the central government borrowing requirement

S857863M - Tax collection accounts

The amounts shown under this heading are the changes in the balance of taxes paid to the Treasury using the single mandate procedure and waiting to be allocated, with reference to central government taxes, Irap due to the regions and social security contributions due to INPS. A negative

value indicates that the total amount allocated during the month exceeded the taxes and contributions actually paid to the Treasury and vice versa.

S916545M - Privatization receipts and other extraordinary revenue

The series includes receipts deriving from the privatization of public enterprises and some items of extraordinary revenue, such as extraordinary dividends paid

by public enterprises (associated with the disposal of assets; so-called super dividends) and the proceeds of the sale of UMTS licences. It also includes proceeds from the reimbursement of the financial instruments issued by banks and subscribed by the Ministry of the Economy and Finance in the context of the measures to support the financial system (Laws 2/2009 and 135/2012).

S794710M - Central Government: financing of the gross borrowing requirement

Balance of the change in central government liabilities, excluding those that are assets of general government entities, and the change in Treasury's liquid balances. State transfers to other general government entities contribute to the formation of the central government borrowing requirement. The series includes liabilities connected with loans granted to countries belonging to the Economic and Monetary Union via the European Financial Stability Facility.

S070207M - Central Government: balance of treasury account (deficit: -)

The difference between the central government borrowing requirement (calculated on the financing side), with the sign reversed, and the state budget balance. The series consists primarily of two components: i) the balance of treasury's receipt not yet accounted for in the state budget and payments accounted for in the state budget but not yet disbursed (with the exception of borrowing transactions); 2) the balance of receipts and payments that pass through the treasury accounts carried out by government entities other than the state.

S428475M - State budget: tax revenue

Tax revenue refers to the amounts allocated each month to the relevant chapters of the state budget. It should be noted that as of 1998, with the introduction of the unified tax payment form and the single mandate procedure, the time taxes are paid to the Treasury is not the same as the time they are allocated; in some cases amounts may be paid in one month and allocated in another. Tax revenue is not adjusted for tax refunds (included in the budget under payments) and includes VAT accruing to the European Union. The monthly figures are consistent with those published by the Ministry for the Economy and Finance in "Conto riassuntivo del Tesoro", except that they are net of accounting transactions with the following regions: Sicily, Sardinia, since 2009 Friuli-Venezia Giulia and since 2012 Trentino-Alto Adige and autonomous provinces of Trento and Bolzano.

S072090M - State budget: balance between revenue and expenditure (deficit: -)

Balance on a cash basis of state budget current and capital items (except for changes in Treasury's liquid balances); the state budget balance excludes borrowing transactions.

TCCE0125 - Financing of the general government borrowing requirement: by instrument

S129640M - Central Government: currency and deposits (liabilities) in domestic currency - changes

Changes in Post Office funds, coins in circulation and deposits held with the Treasury by entities outside general government. As of December 2003, following the exclusion of Cassa Depositi e Prestiti from general government, Post Office funds include only the part pertaining to Ministry for the Economy and Finance.

S191484M - General Government: Change in Treasury's liquid balances

The change in the Treasury payments account (Law 483/1993 and Ministerial Decree of 19.09.2005), the sinking fund for the redemption of government securities (Law 432/1993 as amended by Decree Law 436/1994, reiterated several times and ratified by Law 110/1996), other time deposits held with the Bank of Italy, operations on behalf of the Treasury (OPTES) involving the investment of Treasury funds with the banking system (Decree of the Ministry for the Economy and Finance 25391, 25 october 2011) and, until November 1994, the Treasury's current account with the Bank of Italy and a suspense account (Law 483/1993).

S173286M - General Government:post office funds - changes

Change in Post Office funds. As of December 2003, following the exclusion of Cassa Depositi e Prestiti from general government, Post Office funds include only the part pertaining to Ministry for the Economy and Finance.

S151658M - General Government:short-term securities - net issues

Net issues of securities with an initial maturity equal to or less than one year made by general government and not subscribed by general government entities. Gross issues are valued net of issue discounts, except for BOTs, which are included at nominal value; redemptions are included at nominal value, except for commercial paper for which the net proceeds at issuanceare included. For securities denominated in foreign currencies, the conversion is made

using the exchange rate obtaining on the issue/redemption date; account is also taken of possible operations of cross currency swaps.

S189357M - General Government:medium and long-term securities - net issues

Net issues of securities with an initial maturity of more than one year made by general government and not subscribed by general government entities. Gross issues are valued net of issue discounts; redemptions are included at nominal value, except for CTZs, for which the net proceeds at issuance are included. For securities denominated in foreign currencies, the conversion is made using the exchange rate obtaining on the issue/redemption date; account is also taken of possible operations of cross currency swaps. The series also includes securities issued for the settlement of past debts, those issued by former autonomous government agencies to be redeemed by the state, those issued in December 1993 to establish the Treasury payments account at the Bank of Italy pursuant to Law 483/1993 and those issued in November 1994 to consolidate the suspense account referred to in the Ministerial Decree of 15.11.1994 (76.206 trillion lire); the latter securities, initially held in the Bank of Italy's portfolio, were the subject of a bond conversion transaction in December 2002. Following the decisions of Eurostat announced on 23 May 2005, the series includes securities issued by Infrastrutture S.p.A. to finance the construction of high-speed railway infrastructure.

S767399M - General Government: other financing - changes

The change in liabilities other than currency and deposits, securities and IMF loans. This item mainly includes the change in liabilities associated with: securitization transactions (for the part considered to be loan according to European statistics rules); public-private partnership (PPP); loans granted to countries belonging to the Economic and Monetary Union via the European Financial Stability Facility; assignments without recourse to non-bank financial intermediaries (following Eurostat's decision of 31 July 2012). As of December 2003, following the exclusion of Cassa depositi e prestiti S.p.A. from general government, up to August 2006 (when the Cassa depositi e prestiti has been included in the IFM sector), the series includes the loans disbursed by Cassa depositi e prestiti S.p.A. to general government (the specific-purpose loans are included net of the part not yet disbursed by Cassa Depositi e Prestiti S.p.A. and reported in the deposits in the supervisory reports).

S848329M - General Government: net disbursements of loans by other monetary financial institutions

Net disbursements of loans to general government by monetary financial institutions, the European Investment Bank and, as of September 2006 (when Cassa Depositi e Prestiti has been included in the IFM sector), Cassa Depositi e Prestiti S.p.A. (the specific-purpose loans are included net of the part not yet disbursed by Cassa Depositi e Prestiti S.p.A. and reported in the deposits in the supervisory reports). Loans denominated in foreign currencies are converted using the exchange rate obtaining on the transaction settlement date; account is also taken of possible operations of cross currency swaps. Following the decisions of Eurostat announced on 23 May 2005, the series includes loans disbursed to Infrastrutture S.p.A. to finance the construction of high-speed railway infrastructure.

S029605M - General Government: financing of the gross borrowing requirement

Difference between the change in the general government financial liabilities (excluding those that are assets of general government entities) and the change in Treasury's liquid balances. The series includes liabilities connected with loans granted to countries belonging to the Economic and Monetary Union via the European Financial Stability Facility.

S969486M - General Government:transactions in debt instruments

The change in general government financial liabilities, excluding those that are assets of general government entities.

TCCE0155 - Financing of the general government borrowing requirement: by subsector

S029605M - General Government: financing of the gross borrowing requirement

Difference between the change in the general government financial liabilities (excluding those that are assets of general government entities) and the change in Treasury's liquid balances. The series includes liabilities connected with loans granted to countries belonging to the Economic and Monetary Union via the European Financial Stability Facility.

S112869M - Central Government: securities - net issues

Net issues of securities made by central government and not subscribed by general government entities. Gross issues are valued net of issue, except for BOTs, which are included at nominal value; redemptions are included at nominal value, except for commercial paper and CTZs, for which the net proceeds at issuance are included. For securities denominated in foreign currencies, the conversion is made using the exchange rate obtaining on the issue/redemption date; account is also taken of possible operations of cross currency swaps. The series also includes securities issued for the settlement of past debts, those issued by former autonomous government agencies to be redeemed by the state, those issued in December 1993 to establish the Treasury payments account at the Bank of Italy pursuant to Law 483/1993 and those issued in November 1994 to consolidate the suspense account referred to in the Ministerial Decree of 15.11.1994 (76.206 trillion lire); the latter securities, initially held in the Bank of Italy's portfolio, were the subject of a bond conversion transaction in December 2002. Following the decisions of Eurostat announced on 23 May 2005, the series includes securities issued by Infrastrutture S.p.A. to finance the construction of high-speed railway infrastructure.

S008424M - Central Government: net disbursements of loans by other monetary financial institutions

Net disbursements of loans by monetary financial institutions, the European Investment Bank and, as of September 2006 (when the Cassa depositi e prestiti has been included in the IFM sector), Cassa Depositi e Prestiti S.p.A (the specific-purpose loans are included net of the part not yet disbursed by Cassa Depositi e Prestiti S.p.A. and reported in the deposits in the supervisory reports), to be redeemed by central government. Loans denominated in foreign currencies are converted using the exchange rate obtaining on the transaction settlement date; account is also taken of possible operations of cross currency swaps. Following the decisions of Eurostat announced on 23 May 2005, the series includes loans disbursed to Infrastrutture S.p.A. to finance the construction of high-speed railway infrastructure.

S794710M - Central Government: financing of the gross borrowing requirement

Balance of the change in central government liabilities, excluding those that are assets of general government entities, and the change in Treasury's liquid balances. State transfers to other general government entities contribute to the formation of the central government borrowing requirement. The series includes liabilities connected with loans granted to countries belonging to the Economic and Monetary Union via the European Financial Stability Facility.

S173815M - Local Government: securities - net issues

Net issues of securities made by local government and not subscribed by general government entities. Gross issues are valued net of issue discounts; redemptions are included at nominal value. For securities denominated in foreign currencies, the conversion is made using the exchange rate obtaining on the issue/redemption date; account is also taken of possible operations of cross currency swaps.

S047996M - Local Government: net disbursements of loans by other monetary financial institutions

Net disbursements of loans by monetary financial institutions, the European Investment Bank and, as

of September 2006 (when the Cassa depositi e prestiti has been included in the IFM sector), Cassa Depositi e Prestiti S.p.A. (the specific-purpose loans are included net of the part not yet disbursed by Cassa Depositi e Prestiti S.p.A. and reported in the deposits in the supervisory reports) to be redeemed by local government. Loans denominated in foreign currencies are converted using the exchange rate obtaining on the transaction settlement date; account is also taken of possible operations of cross currency swaps.

S855825M - Local Government: financing of the additional gross borrowing requirements after consolidation

Change in local government liabilities, excluding those that are assets of general government entities. It reflects exclusively the need for additional financing with respect to that provided by state transfers.

S873945M - Social security institutions: financing of the additional gross borrowing requirement after consolidation

Change in social security institutions liabilities, excluding those that are assets of general government entities. It reflects exclusively the need for additional financing with respect to provided by state transfers.

TCCE0175 - General government debt: by instrument

S944476M - General Government: currency and deposits (liabilities) in domestic currency

Post Office funds, coins in circulation and deposits held with the Treasury by entities outside general government. As of December 2003, following the exclusion of Cassa Depositi e Prestiti from general government, Post Office funds include only the part pertaining to Ministry for the Economy and Finance. This comprises ordinary and fixed-term post office savings certificates, and Post Office current accounts. Following the decisions of Eurostat announced on

23 May 2005, the series includes the prepayments of taxes by tax collection agencies (Decree Law 341/2003 ratified by Law 31/2004 and Decree Law 282/2004 ratified by Law 307/2004).

S592437M - General Government: post office funds

As of December 2003, following the exclusion of Cassa depositi e prestiti from general government, Post Office funds include only the part pertaining to Ministry for the Economy and Finance. This comprises ordinary and fixed-term post office savings certificates, and Post Office current accounts.

S571730M - General Government: short-term securities

Securities with an initial maturity equal to or less than one year issued by general government and not subscribed by general government entities. The securities are included at nominal value. For securities denominated in foreign currencies, the conversion is made using the end-of-period exchange rate. Account is also taken of swaps.

S605216M - General Government: medium and long-term securities

Securities with an initial maturity of more than one year issued by general government and not subscribed by general government entities. The securities are included at nominal value. For securities denominated in foreign currencies, the conversion is made using the end-of- period exchange rate. Account is also taken of swaps. The series also includes securities issued for the settlement of past debts, those issued by former autonomous government agencies to be redeemed by the state and those issued in December 1993 to establish the Treasury payments account at the Bank of Italy pursuant to Law 483/1993 and those issued in November 1994 to consolidate the suspense account referred to in the Ministerial Decree of 15.11.1994 (76.206 trillion lire); the latter securities, initially held in the Bank of Italy's portfolio, were the subject of a bond conversion transaction in December 2002. Following the decisions of Eurostat announced on 23 May 2005, the series includes securities issued by Infrastrutture S.p.A. to finance the construction of high-speed railway infrastructure.

S989347M - General Government: other liabilities

Liabilities to the Bank of Italy and the proceeds of securitizations for the part considered to be loans according to the criteria established by Eurostat. As of December 2003, following the exclusion of Cassa Depositi e Prestiti S.p.A.

from general government, up to August 2006, the series includes the loans disbursed by Cassa Depositi e Prestiti S.p.A. to general government net of the part of the specific purpose loans not yet disbursed and included in the deposits in the supervisory reports. The series also includes liabilities connected with loans granted to countries belonging to the Economic and Monetary Union via the European Financial Stability Facility and following Eurostat's decision of 31 July 2012, as of December 1997, the series includes assignments without recourse to non-bank financial intermediaries.

S352384M - General Government: loans from other monetary financial institutions

Loans disbursed to general government by resident monetary financial institutions, the European Investment Bank and, as of September 2006, Cassa Depositi e Prestiti S.p.A.. Loans denominated in foreign currencies are converted using the end-of-period exchange rate. Following the decisions of Eurostat announced on 23 May 2005, the series includes loans raised by Infrastrutture S.p.A. to finance the construction of high-speed railway infrastructure, net of the part of the specific-purpose loans not yet disbursed by Cassa Depositi e Prestiti S.p.A. and included in the deposits in the supervisory reports.

S319464M - General Government: gross debt

The sum of general government financial liabilities, excluding those that are assets of general government entities. The aggregate is calculated according to the methodological criteria established in European Council Regulation no. 479/2009.

S050580M - General Government: gross debt with initial maturity $\geq 1\ \text{year}$

The sum of general government financial liabilities with initial maturity of more than one year, excluding those that are assets of general government entities. The aggregate is calculated according to the methodological criteria established in European Council Regulation no. 479/2009.

S432714M - General Government: other variable interest rate instruments with initial maturity over 1 year

The sum of general government variable rate financial liabilities with initial maturity of more than one year, excluding those that are assets of general government entities. The aggregate is calculated according to the methodological criteria established in European Council Regulation no. 479/2009.

S016663M - General Government: gross debt denominated in foreign currencies

The sum of general government financial liabilities denominated in foreign currency, excluding those that are assets of entities belonging to the same sector. The aggregate is calculated in accordance with the methods laid down in Council Regulation (EC) No. 479/2009.

S441461M - Central Government: liabilities connected with medium and long-term loans in domestic currency from European Financial Stability Facility (EFSF)

Liabilities connected with loans granted to countries belonging to the Economic and Monetary Union via the European Financial Stability Facility.

TCCE0200 - General government debt: by holding sector

S188615M - General Government: securities held by Central bank

The share of securities issued by general government held by the Bank of Italy. The series includes the securities acquired by the Bank of Italy under the Securities market programme (SMP) and the Public sector purchase programme (PSPP).

S299179M - General Government: securities held by other monetary financial institutions

The share of securities issued by general government held by other monetary financial institutions.

S439258M - General Government: securities held by other financial institutions

The share of securities issued by general government held by other financial institutions.

S586188M - General Government: securities held by non-residents

The share of general government securities held by non-residents. The aggregate is partly estimated on the basis of information contained in the Balance of payment report. As of December 2008, the data are collected on a share-by-share basis, at nominal value and include shares subscribed by the Eurosystem, apart from those held by the Bank of Italy, under the Securities market programme (SMP) and the Public sector purchase programme (PSPP).

S533285M - General Government: securities held by other residents

The share of general government securities held by other

residents not belonging to general government. The aggregate is calculated as a residual.

S177952M - General Government: gross debt held by Central bank

The share of general government financial liabilities held by the Bank of Italy. The aggregate is calculated according to the methodological criteria established in European Council Regulation no. 479/2009.

S240301M - General Government: gross debt held by other monetary financial institutions

The share of general government financial liabilities held by other monetary financial institutions. The aggregate is calculated according to the methodological criteria established in European Council Regulation no.479/2009.

S382950M - General Government: gross debt held by other financial institutions

The share of general government financial liabilities held by other financial institutions. The aggregate is calculated according to the methodological criteria established in European Council Regulation no. 479/2009.

S569014M - General Government: gross debt held by non-residents

The share of general government financial liabilities held by non-residents. The aggregate is partly estimated on the basis of information contained in reports for the calculation of the Balance of payment; it includes liabilities connected with loans granted to countries belonging to EMU via the European Financial Stability Facility. The aggregate is calculated according to the methodological criteria established in European Council Regulation no. 479/2009. As of December 2008, the data are collected on a share-by-share basis, at nominal value and include shares subscribed by the Eurosystem, apart from those held by the Bank of Italy, under the Securities market programme (SMP) and the Public pector purchase programme (PSPP).

S501942M - General Government: gross debt held by other residents

The share of general government financial liabilities held by other residents not belonging to general government. The aggregate is calculated as a residual according to the methodological criteria established in European Council Regulation no. 479/2009.

S319464M - General Government: gross debt

The sum of general government financial liabilities, excluding those that are assets of general government entities. The aggregate is calculated according to the methodological criteria established in European Council Regulation no. 479/2009.

TCCE0225 - General government debt: by subsector

S319464M - General Government: gross debt

The sum of general government financial liabilities, excluding those that are assets of general government entities. The aggregate is calculated according to the methodological criteria established in European Council Regulation no. 479/2009.

S554881M - Central Government: securities

Securities issued by central government and not subscribed by general government entities. They are included at nominal value. For securities denominated in foreign currencies, the conversion is made using the end-ofperiod exchange rate. Account is also taken of swaps. The series also includes securities issued for the settlement of past debts, those issued by former autonomous government agencies to be redeemed by the state and those issued in December 1993 to establish the Treasury payments account at the Bank of Italy pursuant to Law 483/1993 and those issued in November 1994 to consolidate the suspense account referred to in the Ministerial Decree of 15.11.1994 (76.206 trillion lire): the latter securities, initially held in the Bank of Italy's portfolio, were the subject of a bond conversion transaction in December 2002. Following the decisions of Eurostat announced on 23 May 2005, the series includes securities issued by Infrastrutture S.p.A. to finance the construction of high-speed railway infrastructure.

S288236M - Central Government: loans from other monetary financial institutions

Loans disbursed by resident monetary financial institutions, the European Investment Bank and, as of September 2006, Cassa Depositi e Prestiti S.p.A. to be redeemed by the state. Loans denominated in foreign currencies are converted using the end-of-period exchange rate. Following the decisions of Eurostat announced on 23 May 2005, the series loans raised by Infrastrutture S.p.A. to finance the construction of high-speed railway infrastructure, net of the part of the specific-purpose loans not yet disbursed by Cassa Depositi e Prestiti S.p.A. and included in the deposits in the supervisory reports.

S102740M - Central Government: consolidating items

Central government financial liabilities that are assets of entities belonging to other subsectors of general government. The aggregate is calculated according to the methodological criteria established in European Council Regulation no. 479/2009.

S630911M - Central Government: gross debt

The sum of central government financial liabilities, excluding those that are assets of general government entities. The aggregate is calculated according to the methodological criteria established in European Council Regulation no. 479/2009.

S079329M - Central Government: unconsolidated gross debt

The sum of central government financial liabilities (excluding those held by that subsector), including those that are assets of entities belonging to the other subsectors of general government. The aggregate is calculated according to the methodological criteria established in European Council Regulation no. 479/2009.

S595969M - Local Government: securities

Securities issued by local government and not subscribed by general government entities. They are included at nominal value. For securities denominated in foreign currencies, the conversion is made using the end-of-period exchange rate. Account is also taken of swaps.

S308890M - Local Government: loans from other monetary financial institutions

Loans disbursed by resident monetary financial institutions, the European Investment Bank and, as of September 2006, Cassa Depositi e Prestiti S.p.A. to be redeemed by local government. Loans denominated in foreign currencies are converted using the end-of-period exchange rate, net of the part of the specific-purpose loans not yet disbursed by Cassa Depositi e Prestiti S.p.A. and included in the deposits in the supervisory reports.

S148651M - Local Government: consolidating items

Local government financial liabilities that are assets of entities belonging to the other subsectors of general government. The aggregate is calculated according to the methodological criteria established in European Council Regulation no. 479/2009.

S653442M - Local Government: gross debt

The sum of local government financial liabilities,

excluding those that are assets of general government entities. The aggregate is calculated according to the methodological criteria established in European Council Regulation no. 479/2009.

S139396M - Local Government: unconsolidated gross debt

The sum of local government financial liabilities (excluding those held by that subsector), including those that are assets of entities belonging to the other subsectors of general government. The aggregate is calculated according to the methodological criteria established in European Council Regulation no. 479/2009.

S167668M - Social security funds: consolidating items

Financial liabilities of social security institutions that are assets of entities belonging to the other subsectors of general government. The aggregate is calculated according to the methodological criteria established in European Council Regulation no. 479/2009.

S493639M - Social security institutions: gross debt

The sum of the financial liabilities of social security institutions, excluding those that are assets of general government entities. The aggregate is calculated according to the methodological criteria established in European Council Regulation no. 479/2009.

 $S159481M\hbox{ - Social security institutions: unconsolidated gross} \\$ debt

The sum of the financial liabilities of social security institutions (excluding those held by that subsector), including those that are assets of entities belonging to the other subsectors of general government. The aggregate is calculated according to the methodological criteria established in European Council Regulation no. 479/2009.

TCCE0250 - Local government debt: by subsector and instrument

S291319M - Municipalities: securities

Securities issued by municipalities and unions of municipalities and not subscribed by general government entities. For securities denominated in foreign currencies, the conversion is made using the end-of-period exchange rate. Account is also taken of swaps.

S303852M - Municipalities: loans from other monetary financial institutions and CDP \mbox{SpA}

Loans disbursed by resident monetary financial

institutions, Depositi e Prestiti S.p.A. and the European Investment Bank to be redeemed by municipalities and unions of municipalities. Loans denominated in foreign currencies are converted using the end-of-period exchange rate, net of the part of the specific-purpose loans not yet disbursed by Cassa Depositi e Prestiti S.p.A. and included in the deposits in the supervisory reports.

S274087M - Municipalities: gross debt

The sum of the financial liabilities of municipalities and unions of municipalities excluding those that are assets of general government entities. The aggregate is calculated according to the methodological criteria established in European Council Regulation no. 479/2009.

S653442M - Local Government: gross debt

The sum of local government financial liabilities, excluding those that are assets of general government entities. The aggregate is calculated according to the methodological criteria established in European Council Regulation no. 479/2009.

S612101M - Regions and autonomous Provinces: securities

Securities issued by regions and not subscribed by general government entities. They are included at nominal value. For securities denominated in foreign currencies, the conversion is made using the end-of-period exchange rate. Account is also taken of swaps.

S645440M - Regions and autonomous: loans from other monetary financial institutions and CDP SpA

Loans disbursed by resident monetary financial institutions, Cassa Depositi e Prestiti S.p.A. and the European Investment Bank to be redeemed by regions. Loans denominated in foreign currencies are converted using the end-of-period exchange rate, net of the part of the specific-purpose loans not yet disbursed by Cassa Depositi e Prestiti S.p.A. and included in the deposits in the supervisory reports.

S599075M - Regions and autonomous Provinces: gross debt

The sum of the financial liabilities of regions, excluding those that are assets of general government entities. The aggregate is calculated according to the methodological criteria established in European Council Regulation no.479/2009. The series also includes the liabilities in connection with securitizations of receivables from health-sector bodies.

S222859M - Provinces: securities

Securities issued by provinces and metropolitan areas and not subscribed by general government entities. For securities denominated in foreign currencies, the conversion is made using the end-of-period exchange rate. Account is also taken of swaps.

S254411M - Provinces: loans from other monetary financial institutions and CDP $\ensuremath{\mathsf{SpA}}$

Loans disbursed by resident monetary financial institutions, Depositi e Prestiti S.p.A. and the European Investment Bank to be redeemed by provinces and metropolitan areas. Loans denominated in foreign currencies are converted using the end-of-period exchange rate, net of the part of the specific-purpose loans not yet disbursed by Cassa Depositi e Prestiti S.p.A. and included in the deposits in the supervisory reports.

S893669M - Provinces: gross debt

The sum of the financial liabilities of provinces and metropolitan areas excluding those that are assets of general government entities. The aggregate is calculated according to the methodological criteria established in European Council Regulation no. 479/2009.

S737731M - Other Local Government: gross debt

The sum of the financial liabilities of other local government entities, excluding those that are assets of general government entities. The aggregate is calculated according to the methodological criteria established in European Council Regulation no. 479/2009.

TCCE0275 - Local government debt: by geographical area

S653442M - Local Government: gross debt

The sum of local government financial liabilities, excluding those that are assets of general government entities. The aggregate is calculated according to the methodological criteria established in European Council Regulation no. 479/2009.

S775460M - North-West: gross debt

The sum of the financial liabilities of local government entities located in the North-West, excluding those that are assets of general government entities. The aggregate is calculated according to the methodological criteria established in European Council Regulation no. 479/2009.

S800808M - South: gross debt

The sum of the financial liabilities of local government entities located in the South, excluding those that are assets of general government entities. The aggregate is calculated according to the methodological criteria established in European Council Regulation no. 479/2009.

S837146M - Islands: gross debt

The sum of the financial liabilities of local government entities located in the Islands, excluding those that are assets of general government entities. The aggregate is calculated according to the methodological criteria established in European Council Regulation no. 479/2009.

S785031M - North-East: gross debt

The sum of the financial liabilities of local government entities located in the North-East, excluding those that are assets of general government entities. The aggregate is calculated according to the methodological criteria established in European Council Regulation no. 479/2009.

S791946M - Centre: gross debt

The sum of the financial liabilities of local government entities located in the Centre, excluding those that are assets of general government entities. The aggregate is calculated according to the methodological criteria established in European Council Regulation no. 479/2009.

TCCE0300 - General government debt, deposits and other assets

S371683M - Treasury payments account

The Treasury payments account (Law 483/1993).

S399281M - Sinking fund for the redemption of Government securities

The sinking fund for the redemption of government securities (Law 432/1993 as amended by Decree Law 436/1994, reiterated several times and ratified by Law 110/1996). In January 2015 the fund account and the available balance were transferred from Banca d'Italia to Cassa Depositi e Prestiti Spa (Law 190/2014).

S418613M - General Government: investments of liquid assets

The amounts generated by OPTES operations involving Treasury liquidity investments with the banking system under the new system for managing the Treasury's liquidity on deposit with the Bank of Italy. These operations are carried out by way of auctions or bilateral negotiation.

(Ministry Decree 25391 of 25 October 2011).

S411680M - General Government: other deposits held with Bank of Italy

Other time deposits. Consists mainly of the Treasury's current account, instituted under the convention between the Bank of Italy andthe counterparties admitted to the operations on behalf of the Treasury (OPTES) (Decree of the Ministry for the Economy and Finance 25391, 25 October 2011).

S202988M - General Government: deposits held with Central bank $\,$

Consists mainly of the Treasury payments account (Law 483/1993 and Ministerial Decree of 19.09.2005), the sinking fund for the redemption of government securities (Law 432/1993 as amended by Decree Law 436/1994, reiterated several times and ratified by Law 110/1996) and other time deposits.

S752783M - General Government: deposits held with other resident monetary financial institutions net of investments of liquid assets

The sum of general government deposits held with resident monetary financial institutions. Does not include OPTES operations involving Treasury liquidity investments with resident institutions, part of the specific-purpose loans not yet disbursed by Cassa Depositi e Prestiti S.p.A. and sinking fund for the redemption of government securities.

S329544M - General Government: Treasury's liquid balances

Consists of the Treasury payments account (Law 483/1993 and Ministerial Decree of 19.09.2005), the sinking fund for the redemption of government securities (Law 432/1993 as amended by Decree Law 436/1994, reiterated several times and ratified by Law 110/1996), other time deposits, operations on behalf of the Treasury (OPTES) involving the investment of Treasury funds with the banking system (Decree of the Ministry for the Economy and Finance 25391, 25 october 2011) and, until November 1994, the Treasury's current account with the Bank of Italy and a suspense account (Law 483/1993).

 - General Government: deposits held with Central Bank (excluding sinking fund)

Consists mainly of the Treasury payments account (Law 483/1993 and Ministerial Decree of 19.09.2005) and other time deposits.

S319464M - General Government: gross debt

The sum of general government financial liabilities, excluding those that are assets of general government entities. The aggregate is calculated according to the methodological criteria established in European Council Regulation no. 479/2009.

S687961M - General government: debt net of Treasury's liquid balances

The sum of the financial liabilities of general government, excluding those that are assets of general government entities, net of deposits held with the Bank of Italy and OPTES operations involving the Treasury liquidity investments with the banking system. The aggregate is calculated according to the methodological criteria established in European Council Regulation no. 479/2009.

S452657M - Central Government: liabilities connected with loans to EMU member states (bilateral or through the European Financial Stability Facility - EFSF)

Liabilities connected with loans granted to countries belonging to the Economic and Monetary Union both bilaterally and via the European Financial Stability Facility.

S271668M - Central Government: partecipation in the capital by European Stability Mechanism (ESM)

Participation in the capital of the European Stability Mechanism (ESM). The ESM's capital amounts to 700 billion of euros, of which 80 billion of euros to be paid up by the participating Member States not later than the end of the first half of 2014; the remaining part consists of callable capital.

TCCE0325 - General government debt: by residual maturity

S319464M - General Government: gross debt

The sum of general government financial liabilities, excluding those that are assets of general government entities. The aggregate is calculated according to the methodological criteria established in European Council Regulation no. 479/2009.

S897714M - General Government: gross debt with residual maturity up to 1 year

The sum of local government financial liabilities, excluding those that are assets of general government entities. The aggregate is calculated according to the methodological criteria established in European Council Regulation no. 479/2009.

S381602M - General Government: gross debt with residual maturity over 1 and up to 5 years

The sum of general government financial liabilities with residual maturity of between 1 and 5 years, excluding those that are assets of general government entities. Until November 2008 the residual maturity of the loans is estimated on the basis of that of the securities; until August 2010 the residual maturity of the loans disbursed by Cassa Depositi e Prestiti is estimated on the basis of that of the loans of MFIs. The aggregate is calculated according to the methodological criteria established in European Council Regulation no. 479/2009.

S401566M - General Government: gross debt with residual maturity over 5 years

The sum of general government financial liabilities with residual maturity of more than 5 years, excluding those that are assets of general government entities. Until November 2008 the residual maturity of the loans is estimated on the basis of that of the securities; until August 2010 the residual maturity of the loans disbursed by Cassa Depositi e Prestiti is estimated on the basis of that of the loans of MFIs. The aggregate is calculated according to the methodological criteria established in European Council Regulation no. 479/2009.

S388595M - General Government: variable interest rate instruments with residual maturity over 1 and up to 5 years

The sum of general government variable rate financial liabilities with residual maturity of between 1 and 5 years, excluding those that are assets of general government entities. Until November 2008 the residual maturity of the loans is estimated on the basis of that of the securities; until August 2010 the residual maturity of the loans disbursed by Cassa Depositi e Prestiti is estimated on the basis of that of the loans of MFIs. The aggregate is calculated according to the methodological criteria established in European Council Regulation no. 479/2009.

S416526M - General Government: variable interest rate instruments with residual maturity over 5 years

The sum of general government variable rate financial liabilities with residual maturity of more than 5 years, excluding those that are assets of general government entities. Until November 2008 the residual maturity of the loans is estimated on the basis of that of the securities; until August 2010 the residual maturity of the loans disbursed by Cassa Depositi e Prestiti is estimated on the basis of that of the loans of MFIs. The aggregate is calculated according to

the methodological criteria established in European Council Regulation no. 479/2009.

S426962M - General Government: average residual maturity of gross debt

The average residual maturity in years of general government financial liabilities, excluding those that are assets of general government entities. Until November 2008 the residual maturity of the loans is estimated on the basis of that of the securities; until August 2010 the residual maturity of the loans disbursed by Cassa Depositi e Prestiti is estimated on the basis of that of the loans of MFIs. The aggregate is calculated according to the methodological criteria established in European Council Regulation no. 479/2009.

TCCE0350 - Gross general government debt position: by original maturity, instrument, currency of denomination and residence of the creditors

S944476M - General Government: currency and deposits (liabilities) in domestic currency

Post Office funds, coins in circulation and deposits held with the Treasury by entities outside general government. As of December 2003, following the exclusion of Cassa Depositi e Prestiti from general government, Post Office funds include only the part pertaining to Ministry for the Economy and Finance. This comprises ordinary and fixed-term post office savings certificates, and Post Office current accounts. Following the decisions of Eurostat announced on 23 May 2005, the series includes the prepayments of taxes by tax collection agencies (Decree Law 341/2003 ratified by Law 31/2004 and Decree Law 282/2004 ratified by Law 307/2004).

S255130M - General Government: short-term currency and deposits

Coins in circulation, deposits with the Treasury of nongeneral-government bodies and post office funds except for fixed-term post office savings certificates and post office savings-book time deposits. As of December 2003, following the exit of Cassa Depositi e Prestiti from the general government sector, post office funds include only the portion pertaining to the Ministry for the Economy and Finance. It includes ordinary post office savings certificates and post office current accounts. Following Eurostat's decision of 23 May 2005, the series includes the deposits made in advance by tax collection agents (Decree Law 341/2003, converted into Law 31/2004 and Decree Law 282/2004, converted into Law 307/2004).

S271256M - General Government: medium and long-term currency and deposits with payment due in less than one year

The portion pertaining to the Ministry for the Economy and Finance of post office savings-book time deposits and fixed-term post office savings certificates with a residual maturity of one year or less.

S285897M - General Government: medium and long-term currency and deposits with payment due in more than one year

The portion pertaining to the Ministry for the Economy and Finance of post office savings-book time deposits and fixed-term post office savings certificates with a residual maturity of more than one year.

S299588M - General Government: debt securities

Debt securities issued by general government and not taken up by entities belonging to the same sector. The securities are valued at par. For securities denominated in currencies other than the euro, the translation is made using the end-of-period exchange rate. Swaps are taken into consideration. The series includes securities issued in repayment of past debts, those issued by the former autonomous agencies, which are repaid from the budget, those issued in 1993 to set up the Treasury's current account with the central bank in accordance with Law 483/1993, and those issued in November 1994 in connection with the conversion of the temporary Treasury account pursuant to Ministerial Decree of 15/11/1994 (76,206 billion lire). The latter, which were initially held in the Bank of Italy's portfolio, were the subject of a bond conversion transaction in December 2002. Following Eurostat's decision of 23 May 2005, the series includes the securities issued by Infrastrutture S.p.A. to finance high-speed railway investments.

S571730M - General Government: short-term securities

Securities with an initial maturity equal to or less than one year issued by general government and not subscribed by general government entities. The securities are included at nominal value. For securities denominated in foreign currencies, the conversion is made using the end-of-period exchange rate. Account is also taken of swaps.

S275638M - General Government: medium and long-term debt securities with payment due in less than one year

Securities with an original maturity of more than one

year and a residual maturity of one year or less issued by general government, excluding those taken up by entities belonging to the same sector. The securities are valued at par. For securities denominated in currencies other than the euro, the translation is made using the end-of-period exchange rate. Swaps are taken into consideration.

S288235M - General Government: medium and long-term debt securities with payment due in more than one year $\,$

Securities with a residual maturity of more than one year issued by general government, excluding those taken up by entities belonging to the same sector. The securities are valued at par. For securities denominated in currencies other than the euro, the translation is made using the end-of-period exchange rate.

S303223M - General Government: loans

Loans granted to general government, excluding those that are assets of entities belonging to the same sector. For the components, see Table TCCE0175.

S260419M - General Government: short-term loans

Loans granted to general government with an original maturity of one year or less, excluding those that are assets of entities belonging to the same sector.

S278851M - General Government: medium and long-term loans with payment due in less than a year $\,$

Loans granted to general government with an original maturity of more than one year and a residual maturity of one year or less, excluding those that are assets of entities belonging to the same sector.

S294377M - General Government: medium and long-term loans with payment due in more than one year

Loans granted to general government with a residual maturity of more than one year, excluding those that are assets of entities belonging to the same sector.

S569014M - General Government: gross debt held by non-residents

The share of general government financial liabilities held by non-residents. The aggregate is partly estimated on the basis of

information contained in reports for the calculation of the Balance of payment; it includes liabilities connected with loans granted to countries belonging to EMU via the European Financial Stability Facility. The aggregate is calculated according to the methodological criteria established in European Council Regulation no. 479/2009. As of December 2008, the data are collected on a share-by- share basis, at nominal value and include shares subscribed by the Eurosystem, apart from those held by the Bank of Italy, under the Securities market programme (SMP) and the Public sector purchase programme (PSPP).

S315045M - General Government: gross debt held by residents

The portion of general government financial liabilities held by residents. For the components, see Table TCCE0200.

S319464M - General Government: gross debt

The sum of general government financial liabilities, excluding those that are assets of general government entities. The aggregate is calculated according to the methodological criteria established in European Council Regulation no. 479/2009.

S050580M - General Government: gross debt with initial maturity > 1 year

The sum of general government financial liabilities with initial maturity of more than one year, excluding those that are assets of general government entities. The aggregate is calculated according to the methodological criteria established in European Council Regulation no. 479/2009.

S016663M - General Government: gross debt denominated in foreign currencies

The sum of general government financial liabilities denominated in foreign currency, excluding those that are assets of entities belonging to the same sector. The aggregate is calculated in accordance with the methods laid down in Council Regulation (EC) No. 479/2009.

 ${
m S307307M}$ - General Government: gross debt denominated in Euros

The sum of general government financial liabilities denominated in euros, excluding those that are assets of entities belonging to the same sector. The aggregate is calculated in accordance with the methods laid down in Council Regulation (EC) No. 479/2009.

S267138M - General Government: medium and long-term gross debt with payment due in less than one year

The sum of general government financial liabilities with an original maturity of more than one year and a residual maturity of one year or less, excluding those that are assets of entities belonging to the same sector. The aggregate is calculated in accordance with the methods laid down in Council Regulation (EC) No. 479/2009.

S281247M - General Government: medium and long-term gross debt with payment due in more than one year

The sum of general government financial liabilities with a residual maturity of more than one year, excluding those that are assets of entities belonging to the same sector. The aggregate is calculated in accordance with the methods laid down in Council Regulation (EC) No. 479/2009.

S250685M - General Government: short-term gross debt

The sum of general government financial liabilities with an original maturity of one year or less, excluding those that are assets of entities belonging to the same sector. The aggregate is calculated in accordance with the methods laid down in Council Regulation (EC) No. 479/2009.

TCCE0375 - Gross central government debt position: by original maturity, instrument, currency of denomination and residence of the creditors

S608441M - Central Government: currency and deposits (consolidated within Central Government)

The aggregate coincides with that specified for general government (see Table TCCE0175).

S342477M - Central Government: short-term currency and deposits

The aggregate coincides with that specified for general government (see Table TCCE0350).

S586452M - Central Government: medium and long-term currency and deposits with payment due in less than one year

The aggregate coincides with that specified for general government (see Table TCCE0350).

S598731M - Central Government: medium and long-term currency and deposits with payment due in more than one year

The portion pertaining to the Ministry for the Economy and Finance of post office savings-book time deposits and fixed-term post office savings certificates with a residual maturity of more than one year.

S611835M - Central Government: debt securities (consolidated within Central Government)

Debt securities issued by central government and not taken up by entities belonging to the same sector. The securities are valued at par. For securities denominated in currencies other than the euro, the translation is made using the end-of-period exchange rate. Swaps are taken into consideration. The series includes securities issued in repayment of past debts, those issued by the former autonomous agencies, which are repaid from the budget, those issued in 1993 to set up the Treasury's current account with the central bank in accordance with Law 483/1993, and those issued in November 1994 in connection with the conversion of the temporary Treasury account pursuant to Ministerial Decree of 15/11/1994 (76,206 billion lire). The latter, which were initially held in the Bank of Italy's portfolio, were the subject of a bond conversion transaction in December 2002. Following Eurostat's decision of 23 May 2005, the series includes the securities issued by Infrastrutture S.p.A. to finance high-speed railway investments

S347911M - Central Government: short-term debt securities (consolidated within Central Government)

Securities with an original maturity of one year or less, issued by central government, excluding those taken up by entities belonging to the same sector. The securities are valued at par. For securities denominated in currencies other than the euro, the translation is made using the end-of-period exchange rate. Swaps are taken into consideration.

S590925M - Central Government: medium and long-term debt securities with payment due in less than one year

The sum of central government financial liabilities with an original maturity of more than one year and a residual maturity of one year or less, excluding those taken up by entities belonging to the same sector but including those that are assets of entities belonging to other sectors of general government. The aggregate is calculated in accordance with the methods laid down in Council Regulation (EC) No. 479/2009.

S602742M - Central Government: medium and long-term debt securities with payment due in more than one year

Securities with a residual maturity of more than one year issued by central government, excluding those taken up by entities belonging to the same sector. The securities are valued at par. For securities denominated in currencies other than the euro, the translation is made using the end-of-period exchange rate. Swaps are taken into consideration.

S626630M - Central Government: loans (consolidated within Central Government)

Loans granted to central government, excluding those that are assets of entities belonging to the same sector. For loans denominated in currencies other than the euro, the translation is made using the end-of-period exchange rate. The series includes loans granted by banks and monetary funds (see Table TCCE0225) and other residents, liabilities to the Bank of Italy, the proceeds of securitization transactions for the part considered as loans according to the Eurostat criteria, the liabilities in connection with loans to EMU countries via the European Financial Stability Facility and, from 1997 onwards, assignments without recourse to non-bank financial intermediaries in accordance with the Eurostat decision of 31 July 2012. As of December 2003, following the exit of Cassa Depositi e Prestiti from the general government sector, the series included, until August 2006, the loans granted by Cassa Depositi e Prestiti S.p.A. to central government net of the part of the specific-purpose loans not yet disbursed and included in the deposits in the supervisory reports. Following Eurostat's decision of 23 May 2005, the series includes the securities issued by Infrastrutture S.p.A. to finance high-speed railway investments.

S353217M - Central Government: short-term loans (consolidated within Central Government)

Loans granted to central government with an original maturity of one year or less. The series includes liabilities to the Bank of Italy and, from 1997 onwards, assignments without recourse to non-bank financial intermediaries in accordance with the Eurostat decision of 31 July 2012.

S594041M - Central Government: medium and long-term loans with payment due in less than a year

Loans granted to central government with an original maturity of more than one year and a residual maturity of one year or less.

S605777M - Central Government: medium and long-term loans with payment due in more than one year $\,$

Loans granted to central government with a residual maturity of more than one year. For loans denominated in currencies other than the euro, the translation is made using the end-of-period exchange rate.

S677552M - Central Government: gross debt held by non-residents

The portion of central government financial liabilities

held by non-residents.

S670895M - Central Government: gross debt held by residents The portion of central government financial liabilities held by residents.

S079329M - Central Government: unconsolidated gross debt

The sum of central government financial liabilities (excluding those held by that subsector), including those that are assets of entities belonging to the other subsectors of general government. The aggregate is calculated according to the methodological criteria established in European Council Regulation no. 479/2009.

S360152M - Central Government: medium and long-term gross debt $\,$

The sum of central government financial liabilities with an original maturity of more than one year, excluding those that are assets of entities belonging to the same sector but including those that are assets of entities belonging to other sectors of general government. The aggregate is calculated in accordance with the methods laid down in Council Regulation (EC) No. 479/2009.

 $\rm S664038M$ - Central Government: total unconsolidated debt in foreign currencies

The sum of central government financial liabilities denominated in foreign currency, excluding those that are assets of entities belonging to the same sector but including those that are assets of entities belonging to other sectors of general government. The aggregate is calculated in accordance with the methods laid down in Council Regulation (EC) No. 479/2009.

S654026M - Central Government: gross debt denominated in Euros

The sum of central government financial liabilities

denominated in euros, excluding those that are assets of entities belonging to the same sector but including those that are assets of entities belonging to other sectors of general government. The aggregate is calculated in accordance with the methods laid down in Council Regulation (EC) No. 479/2009.

S369718M - Central Government: long-term gross debt with payment due in less than one year

The sum of central government financial liabilities with an original maturity of more than one year and a residual maturity of one year or less, excluding those that are assets of entities belonging to the same sector but including those that are assets of entities belonging to other sectors of general government. The aggregate is calculated in accordance with the methods laid down in Council Regulation (EC) No. 479/2009.

S596223M - Central Government: medium and long-term gross debt with payment due in more than one year

The sum of central government financial liabilities with a residual maturity of more than one year, excluding those that are assets of entities belonging to the same sector but including those that are assets of entities belonging to other sectors of general government. The aggregate is calculated in accordance with the methods laid down in Council Regulation (EC) No. 479/2009.

S335556M - Central Government: short-term gross debt

The sum of general government financial liabilities with an original maturity of one year or less, excluding those that are assets of entities belonging to the same sector but including those that are assets of entities belonging to other sectors of central government. The aggregate is calculated in accordance with the methods laid down in Council Regulation (EC) No. 479/2009.

GENERAL INFORMATION

- I Unless indicated otherwise, figures have been computed by the Bank of Italy.
- II Symbols and Conventions:
 - the phenomenon in question does not occur;
 - the phenomenon occurs but its value is not known;
 - .. the value is known but is nil or less than half the final digit shown.

Figures in parentheses in roman type () are provisional. Those in parentheses in italics () are estimated.

- III The tables are identified both by a number and by an alphanumeric code that defines the content of the table in the database in the electronic archive in which information to be released to the public is held. A similar code identifies the different aggregates shown in each table.
- IV The methodological notes in the last part of the Supplement are identified by electronic codes that refer to the tables and, within each table, to the individual aggregates. Notes that refer to a single observation are also identified by the date of that observation.

SUPPLEMENTS TO THE STATISTICAL BULLETIN

Money and Banking (monthly)

The Financial Market (monthly)

The Public Finances. borrowing requirement and debt (monthly)

Balance of Payments and International Investment Position (monthly)

Financial Accounts (quarterly)

Payment System (half yearly)

Public Finance Statistics in the European Union (half yearly)

Local Government Debt (half yearly)

Household Wealth in Italy (annual)

Sample Surveys (irregular)

Methodological Notes (irregular)

All the supplements are available on the Bank of Italy's site:

 $Requests \ for \ clarifications \ \ concerning \ data \ contained \ in \ this \ publication \ can \ be \ sent \ by \ e-mail \ to \ statistiche@bancaditalia.it$

