

The Italian economy in brief

No. 94 - February 2015

	Gross domestic product (1)	Gross fixed investment	Households' and NPISH consumption (2)	Government consumption	Total national demand (3)	Exports of goods and services	Imports of goods and services
2010	1.7	-0.5	1.2	0.6	1.9	11.8	12.4
2011	0.6	-1.9	0.0	-1.8	-0.6	5.2	0.5
2012	-2.3	-7.4	-4.0	-1.5	-5.0	2.0	-8.0
2013	-1.9	-5.4	-2.8	-0.7	-2.9	0.6	-2.7
2014 I	-0.1	-4.2	0.5	-1.0	-1.1	0.8	-2.7
11	-0.9	-3.2	0.6	0.5	-1.5	5.3	3.6
Ш	-0.3	-3.9	0.3	-1.3	-1.2	0.9	-1.2
IV	-0.1						

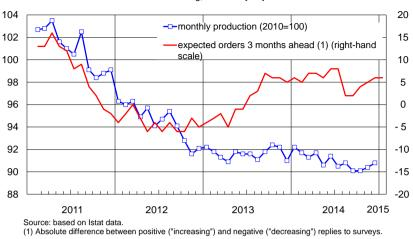
GDP, national demand, foreign trade

Chained linked volumes; annualized percentage changes on previous period; seasonally and working days adjusted for quarterly data.

Source: Istat.

(1) For GDP, preliminary estimates, not necessarily coherent with quarterly components and the whole annual accounts.
 (2) Consumption by general government and non-profit institution serving households.
 (3) Including changes in

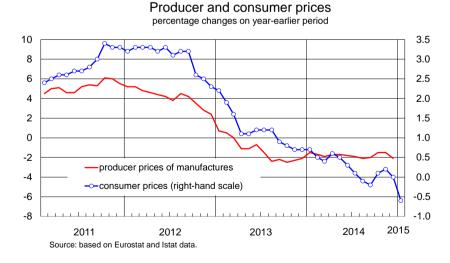
inventories and acquisition less disposals of valuables.

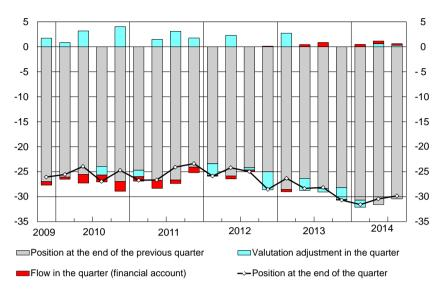


Industrial production and expected demand manufacturing; seasonally adjusted

Household confidence index (1) 2005=100; seasonally adjusted Source: based on Istat data.

(1) In June 2013 Istat lata. confidence index and of its components, without however reconstructing the previous historical series.



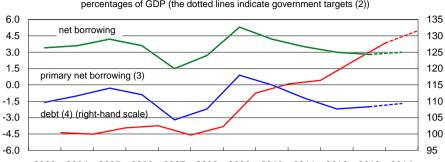


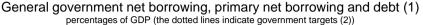
International investment position (1) percentages of GDP

Source for GDP: ISTAT. (1) The position at the end of the quarter is equal to the position at the end of the previous quarter adjusted for the flows on the financial account during the quarter and for valuation adjustments.

	Current account		Capital Net lending		Financial account			Errors
	Total	of which:	account	to the rest	Total	of which:		and
		Merchandise		of the world (A+B)		Portfolio investment	Change in reserve assets	omissions
	А		В		С			C-(A+B)
2010	-55.7	-21.7	0.0	-55.7	-87.8	42.5	1.0	-32.1
2011	-50.4	-18.6	1.0	-49.4	-70.1	9.7	0.9	-20.7
2012	-8.2	15.6	3.9	-4.3	-14.8	-25.9	1.5	-10.5
2013	16.6	36.8	-0.1	16.5	12.0	-14.6	1.5	-4.5
2013 JanNov.	13.5	32.9	-0.5	13.1	9.6	-39.7	1.4	-3.5
2014 JanNov.	24.7	44.6	1.9	26.6	41.8	-27.9	-0.7	15.2
2013 Nov.	3.0	3.3	0.8	3.8	0.2	-7.0	0.1	-3.6
Dec.	3.0	3.9	0.4	3.4	2.4	25.0	0.1	-1.0
2014 Jan.	-1.5	0.9	-0.1	-1.6	-6.0	-44.4	0.1	-4.4
Feb.	0.3	3.2	-0.1	0.1	8.3	4.4	-0.4	8.1
Mar.	0.3	4.4	-0.3	0.0	5.4	8.3	0.2	5.5
April	2.9	4.4	0.0	2.9	5.1	-17.6	0.2	2.2
May	1.0	4.5	0.0	0.9	-4.6	-23.2	-0.2	-5.5
June	2.3	3.9	0.3	2.6	8.3	-4.9	-0.1	5.6
July	7.5	7.6	0.2	7.7	4.9	-11.1	0.3	-2.8
Aug.	1.5	2.8	0.2	1.7	3.9	25.5	-0.1	2.2
Sept.	1.4	2.8	0.1	1.5	-3.6	11.7	-0.1	-5.1
Oct.	5.5	5.5	0.9	6.4	10.3	17.4	-0.7	3.9
Nov.	3.5	4.5	0.9	4.3	9.9	6.0	0.2	5.6

Balance of payments net balances; billions of euros

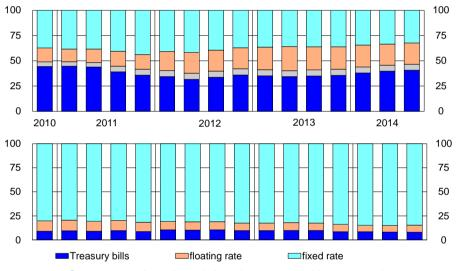




200320042005200620072008200920102011201220132014(1) The data are in accordance with ESA 2010. (2) Source: Update of the 2014 Economy and Finance Document
(October 2014). (3) Overall balance net of interest payments. (4) Calculated according to the EC Regulation no.
2009/479.2009/479.

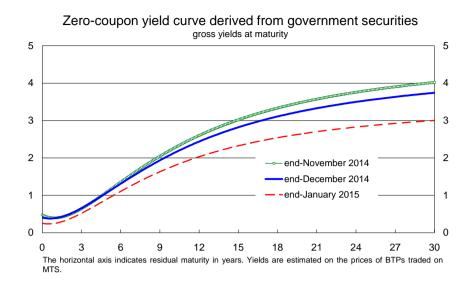
Stock of government securities by type of investor and security percentages

foreign holders Bank of Italy banking system other investors

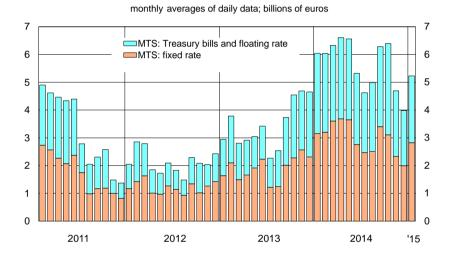


Government benchmark bonds: gross yields to maturity annual and monthly averages of daily data

	Fixed rate						
_	2 years	3 years	5 years	10 years	30 years	rate	
2010	3.80	4.19	4.68	5.43	6.04	4.29	
2011	3.15	3.63	4.53	5.51	6.01	5.11	
2012	1.61	2.21	3.11	4.32	5.03	2.54	
2013	0.70	0.96	1.57	2.90	4.03	1.36	
2014 Feb.	0.94	1.39	2.30	3.65	4.55	1.74	
Mar.	0.81	1.17	2.07	3.40	4.37	1.49	
April	0.77	1.00	1.82	3.23	4.22	1.28	
May	0.87	1.08	1.74	3.12	4.15	1.45	
June	0.68	0.94	1.46	2.92	4.04	1.33	
July	0.56	0.78	1.38	2.79	3.99	1.28	
Aug.	0.43	0.66	1.24	2.63	3.82	1.21	
Sept.	0.43	0.57	1.07	2.40	3.70	1.13	
Oct.	0.62	0.78	1.15	2.42	3.76	1.19	
Nov.	0.60	0.78	1.10	2.29	3.70	1.23	
Dec.	0.57	0.74	1.05	1.99	3.33	1.11	
2015 Jan.	0.42	0.58	0.89	1.70	3.02	0.93	



Turnover in government securities





THE ITALIAN ECONOMY IN BRIEF No. 94 - February 2015

Registration with the Court of Rome No. 70/2008, 26 February 2008
Director: EUGENIO GAIOTTI