Conditional exchange rate pass-through: evidence from Sweden

Vesna Corbo Paola Di Casola

Sveriges Riksbank¹

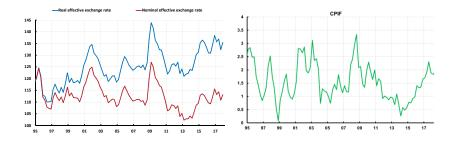
ESCB Research Cluster 1 on Monetary Economics Banca d'Italia, 11-12 October 2018

¹The views expressed are solely the responsibility of the authors and should not to be interpreted as reflecting the views of Sveriges Riksbank.

Introduction

WAR for consumer prices BVAR for import prices Robustness Conclusions Motivation - Question Contribution Literature

Weak exchange rate and low inflation in Sweden



- Exchange rate is crucial for Sweden, a small VERY open economy (trade openness index = 82%);
- The impact of the exchange rate on inflation is of first order importance for an inflation targeter like the Riksbank.

Motivation - Question Contribution Literature

Pass-through in DSGE models

- The Riksbank's open economy DSGE model (Ramses) identifies risk premium shocks as main drivers of the weak exchange rate of the last years, while mark-up shocks play a large role for the contemporaneous low inflation (since risk premium shocks feature high pass-through).
- Ramses, like many other open economy DSGE model, features the "exchange rate disconnect" (Obstfeld and Rogoff, 2000): the exchange rate is mostly driven by the risk premium shock (its own shock).

 \Rightarrow But a different class of models can tell us a different story...

Motivation - Question Contribution Literature

Pass-through in DSGE models

- The Riksbank's open economy DSGE model (Ramses) identifies risk premium shocks as main drivers of the weak exchange rate of the last years, while mark-up shocks play a large role for the contemporaneous low inflation (since risk premium shocks feature high pass-through).
- Ramses, like many other open economy DSGE model, features the "exchange rate disconnect" (Obstfeld and Rogoff, 2000): the exchange rate is mostly driven by the risk premium shock (its own shock).
- \Rightarrow But a different class of models can tell us a different story...

Motivation - Question Contribution Literature

Empirical estimation of exchange rate pass-through

 Empirically, ERPT usually derived through univariate regressions:
Gagnon and Ihrig (2004) for consumer prices in Sweden (2%), Campa and Goldberg (2005) for import prices in Sweden (38%).

BUT the exchange rate movements are due to different shocks and the small average ERPT may hide a different shock-specific picture.

For example, after a positive local demand shock:

- exchange rate appreciates
- import prices cheaper
- demand for goods increases \Rightarrow prices may go up or down
- central bank to respond with tighter or looser policy?

Motivation - Question Contribution Literature

Empirical estimation of exchange rate pass-through

 Empirically, ERPT usually derived through univariate regressions:
Gagnon and Ihrig (2004) for consumer prices in Sweden (2%), Campa and Goldberg (2005) for import prices in Sweden (38%).

BUT the exchange rate movements are due to different shocks and the small average ERPT may hide a different shock-specific picture.

For example, after a positive local demand shock:

- exchange rate appreciates
- import prices cheaper
- demand for goods increases \Rightarrow prices may go up or down
- central bank to respond with tighter or looser policy?

Motivation - Question Contribution Literature



What is the exchange rate pass-through to consumer and import prices in Sweden conditional on the shock hitting the economy?

Introduction

VAR for consumer prices BVAR for import prices Robustness Conclusions Motivation - Question Contribution Literature

Preview of results

We estimate 2 structural BVAR models to gauge the CERPT to consumer prices and import prices, using zero short and long-run restrictions and sign restrictions.

Main results:

- exogenous exchange rate shock is not the main driver of exchange rate, while demand shocks are;
- domestic and global demand shock features a "reverse-sign" CERPT to consumer prices.

Introduction

VAR for consumer prices BVAR for import prices Robustness Conclusions Motivation - Question Contribution Literature

Preview of results

We estimate 2 structural BVAR models to gauge the CERPT to consumer prices and import prices, using zero short and long-run restrictions and sign restrictions.

Main results:

- exogenous exchange rate shock is *not* the main driver of exchange rate, while demand shocks are;
- domestic and global demand shock features a "reverse-sign" CERPT to consumer prices.

Motivation - Question Contribution Literature

Related Literature on BVAR models

- Shambaugh (2008)
- Forbes et al. (2018), extended to Euro Area by Comunale and Kunovac (2017). Similar model estimated also for other economies, including Sweden, by Forbes et al. (2017).

 \longrightarrow we obtain better identified global shocks, due to the inclusion of foreign quantities;

 \longrightarrow we find negative ERPT also for global demand shocks, very important for a SOE.

Motivation - Question Contribution Literature

Related Literature on BVAR models

- Shambaugh (2008)
- Forbes et al. (2018), extended to Euro Area by Comunale and Kunovac (2017). Similar model estimated also for other economies, including Sweden, by Forbes et al. (2017).

 \longrightarrow we obtain better identified global shocks, due to the inclusion of foreign quantities;

 \longrightarrow we find negative ERPT also for global demand shocks, very important for a SOE.



We define the Conditional Exchange Rate Pass-Through as the ratio of the cumulative impulse response of prices to that of the exchange rate after an exogenous shock s in horizon k:

$$CERPT_{s,k} = \frac{\sum_{j=0}^{k} \Delta Price \, Index_j}{\sum_{j=0}^{k} \Delta NEER_j} \tag{1}$$

Data and Estimation

Sample: 1995q2 - 2017q2. Variables in first difference:

- Nominal Effective Exchange Rate of the Krona (KIX weights);
- CPIF;
- Repo rate minus neutral rate (Strid and Bonomolo, forthcoming);
- Relative GDP (SWE/Foreign);
- Foreign GDP (KIX weights);
- Foreign CPI (KIX weights).

BVAR model is written in deviation from steady state, as in Villani (2009), and restrictions are imposed with algorithm proposed by Arias et al. (2014).

Using the relative GDP

We assume that SWE GDP and KIX GDP are cointegrated

 \Rightarrow therefore we only need zero long-run restrictions for KIX GDP and they apply also to SWE GDP

 \Rightarrow only global supply shock affects GDPs in the long run

this corresponds to the assumption in many SOE DSGE models that permanent technology shocks are global (Adolfson et al. (2007), (Christiano et al., 2011)). Graph of Pelative GDP

Identification

	Exog	SWE	SWE	SWE	Global	Global
	ER	demand	mon pol	supply	demand	supply
	shock	shock	shock	shock	shock	shock
	onoon	onook		restriction		onoon
			Short-run	restriction	3	
SWE nom ER	+	-	-			
SWE CPI	+	+	-	-		
SWE int rate	+	+	+			
Relative GDP		+	-	+		
KIX GDP	0	0	0	0	+	-
KIX CPI	0	0	0	0		+
			Long-run	restriction	S	
SWE nom ER						
SWE CPI						
SWE int rate						
Relative GDP						
KIX GDP					0	
KIX CPI						

Note: The signs on the diagonal are included in the table for clarity, and are only there for normalization purposes. Only for the global supply shock, the (-) sign restriction is imposed for 2 quarters following the shock. KIX CPI and KIX GDP are set as exogenous.

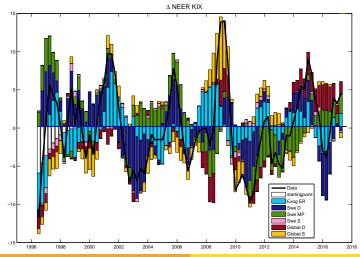
The role of demand shocks for NEER

Table: Forecast error variance decomposition of NEER

	Exog ER	SWE D	SWE MP	SWE S	Global D	Global S
NEER	22	32	13	13	9	11

Note: The numbers represent percentages of the forecast error variance due to each shock at the 1 year horizon.

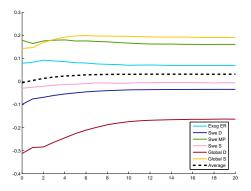
Historical Decomposition of NEER



Corbo, Di Casola

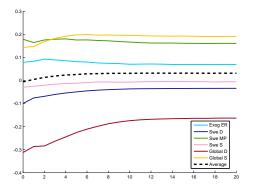
Conditional exchange rate pass-through: evidence from Sweden

CERPT to consumer prices after 1% depreciation



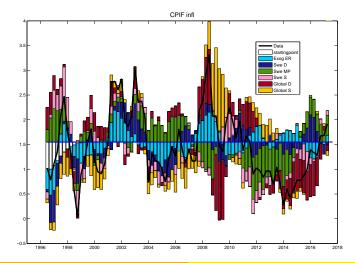
The exchange rate pass-through is negative after demand shocks: despite weaker Krona, firms decrease prices due to weak demand conditions, possibly due to pricing-to-market strategies.

CERPT to consumer prices after 1% depreciation



The exchange rate pass-through is negative after demand shocks: despite weaker Krona, firms decrease prices due to weak demand conditions, possibly due to pricing-to-market strategies.

Historical Decomposition of CPIF



ola Conditional exchange rate pass-through: evidence from Sweden

Corbo, Di Casola

Data and Estimation

Sample: 1995q2 - 2017q2. Variables in first difference:

- Nominal Effective Exchange Rate of the Krona (KIX weights)
- OPIF
- Repo rate minus neutral rate (Strid and Bonomolo, forthcoming)
- GDP
- Foreign CPI (KIX weights)
- import price index IMPI -> robustness: import price deflator

BVAR model is written in deviation from steady state, as in Villani (2009), and restrictions are imposed with algorithm proposed by Arias et al. (2014).

Identification

	Exog	SWE	SWE	SWE	Global	Global
	ER	demand	mon pol	supply	demand	supply
	shock	shock	shock	shock	shock	shock
	Short-run restrictions					
SWE nom ER	+	-	-			
SWE CPIF	+	+	-	-		
SWE int rate	+	+	+			
SWE GDP		+	-	+		-
KIX CPI	0	0	0	0	+	
SWE IM pr	+					+
	Long-run restrictions					
SWE nom ER						
SWE CPIF						
SWE int rate						
SWE GDP	0	0	0		0	
KIX CPI	0	0	0	0		
SWE IM pr						

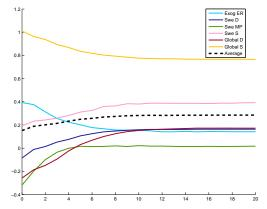
Note: The signs on the diagonal are included in the table for clarity, and are only there for normalization purposes.

FEVD of NEER

	Exog ER	SWE D	SWE MP	SWE S	Global D	Global S
NEER	16	21	8	10	27	18

Note: The numbers represent percentages of the forecast error variance due to each shock at the 2 year horizon (there is little variation across horizons).

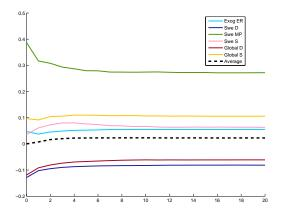
CERPT to import prices after 1% depreciation



Demand shocks feature low ERPT to import prices.



CERPT to consumer prices after 1% depreciation



Demand shocks feature a negative ERPT to consumer prices.

Robustness checks

Data

odomestic CPIF;



imported CPIF;



- shadow rate to take into account QE from 2015 (De Rezende and Ristiniemi, 2018);
- import price deflator and CPI index for imported goods.

Identifying restrictions:

- no restriction for response of exchange rate to domestic demand shock;
- first-year average (+) response of interest rate to domestic demand shock;
- first-year average (+) response of CPIF to monetary policy shock.

Conclusions

- Exogenous exchange rate shock is not the main driver of the exchange rate and CERPT following ER shocks is low (5–10%);
- Highest CERPT obtained after global supply shocks and monetary policy shocks;
- Local *and* global demand shock feature a negative CERPT to consumer prices.

 \Rightarrow This is very important since Sweden is a SOE and global shocks are main drivers of the business cycle (Lindé (2003), Bonomolo et al. (2018)).

Conclusions

- Exogenous exchange rate shock is not the main driver of the exchange rate and CERPT following ER shocks is low (5–10%);
- Highest CERPT obtained after global supply shocks and monetary policy shocks;
- Local *and* global demand shock feature a negative CERPT to consumer prices.

⇒ This is very important since Sweden is a SOE and global shocks are main drivers of the business cycle (Lindé (2003), Bonomolo et al. (2018)).

APPENDIX

SWE GDP and KIX GDP cointegrated

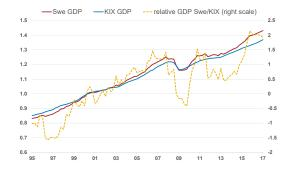
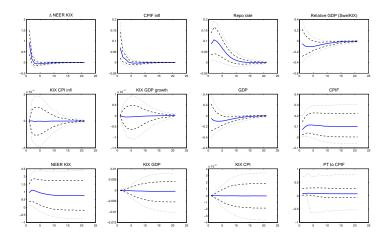


Figure: GDP series are rescaled to the same base year (2000). The relative GDP is in log difference (right scale).

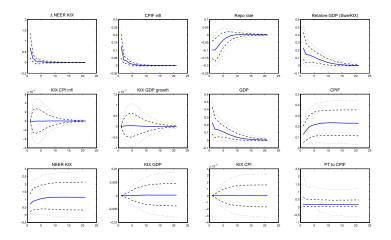
The series is filtered with a quadratic trend at the steady state.

Rescaled IRFs - Exchange rate shock



Corbo, Di Casola Conditional exchange rate pass-through: evidence from Sweden

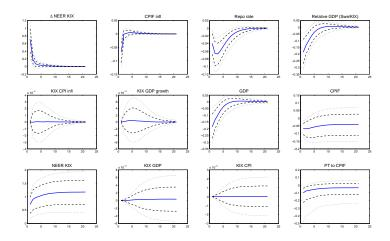
Rescaled IRFs - Swedish monetary policy shock



Corbo, Di Casola

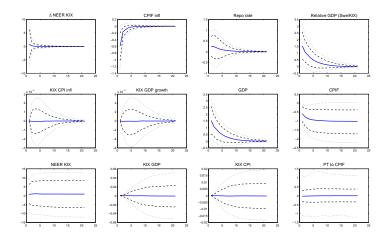
Conditional exchange rate pass-through: evidence from Sweden

Rescaled IRFs - Swedish demand shock



Corbo, Di Casola Conditional exchange rate pass-through: evidence from Sweden

Rescaled IRFs - Swedish supply shock

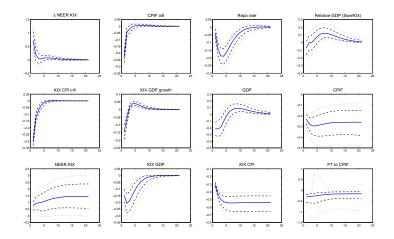


Corbo, Di Casola

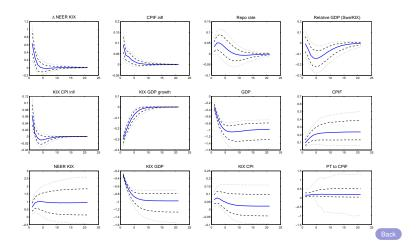
Conditional exchange rate pass-through: evidence from Sweden

Additional results - Benchmark model Additional results - Alternative model

Rescaled IRFs - Global demand shock

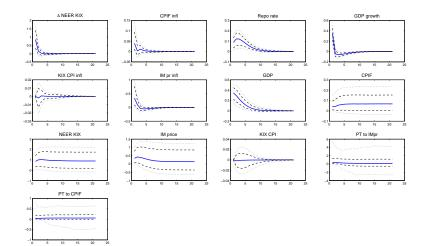


Rescaled IRFs - Global supply shock

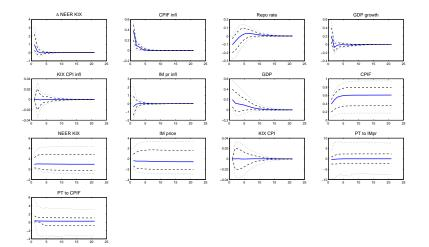


Corbo, Di Casola Conditional exchange rate pass-through: evidence from Sweden

Rescaled IRFs - Exchange rate shock

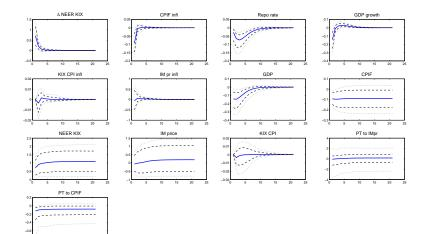


Rescaled IRFs - Swedish monetary policy shock



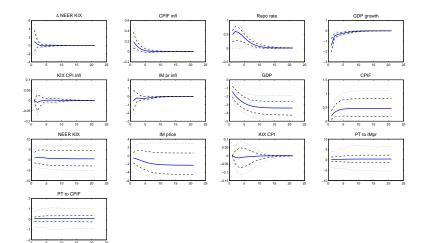
Additional results - Benchmark model Additional results - Alternative model

Rescaled IRFs - Swedish demand shock



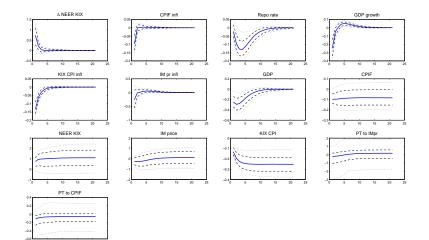
-0.0

Rescaled IRFs - Swedish supply shock

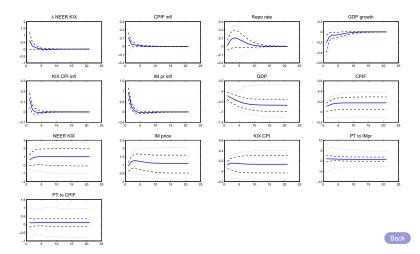


Corbo, Di Casola Conditional exchange rate pass-through: evidence from Sweden

Rescaled IRFs - Global demand shock

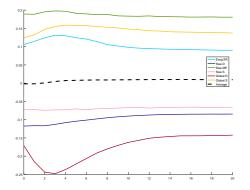


Rescaled IRFs - Global supply shock



Corbo, Di Casola Conditional exchange rate pass-through: evidence from Sweden

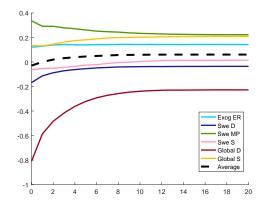
CERPT to domestic CPIF



The global demand shock features a less negative CERPT. The average pass-through is lower.

Back

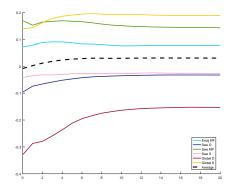
CERPT to imported CPIF



The global demand shock features a more negative CERPT. The average ERPT is higher.

Back

CERPT to CPIF without sign restriction for exchange rate following domestic demand shock



The domestic demand shock features a similar negative CERPT.

Back