

The impact of the Covid-19 pandemic on the financial situation of households in Germany

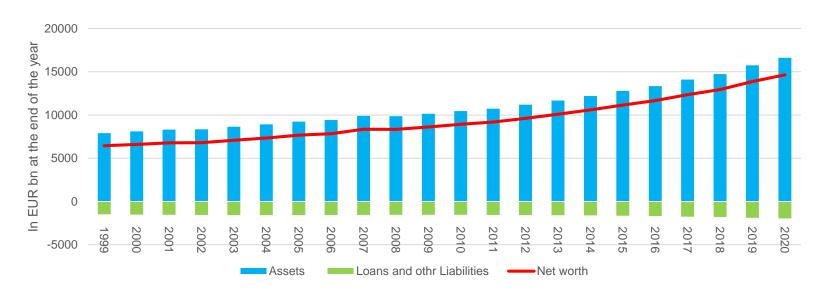
Tobias Schmidt – Deutsche Bundesbank – Research Centre

with Alexander Erler (DFA) and Geghetsik Afunts, Misina Cato, Susanne Helmschrott (all BOP-HH)

The views expressed in this presentations are those of the authors and do not necessarily reflect the views of the Deutsche Bundesbank or the Eurosystem.

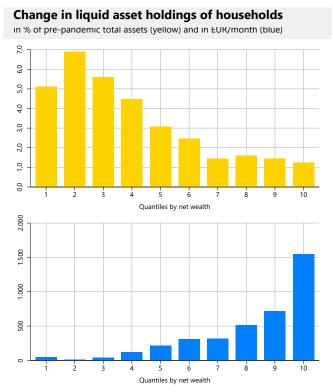
Balance sheet statistics: household sector net wealth increased in 2020

Assets, Liabilities and New Worth of private households and non-profit institutions serving private households



Deutsche Bundesbank and Destatis (2021) - Balance Sheets for institutional sectors and the total economy 1999-2020, https://www.bundesbank.de/en/statistics/macroeconomic-accounting-systems/balance-sheets/balance-sheets-792980

Increase of liquid asset holdings across the wealth distribution



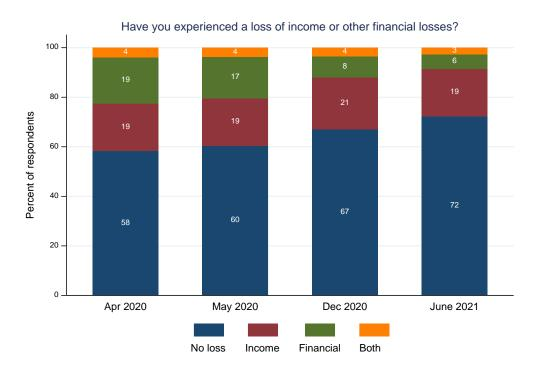
- Rise in savings through a direct pandemic effects.
- The bulk of the savings of households went into liquid assets (deposits, equities and investment funds).
- Experimental Distributional Financial Accounts show that ...
 - ... low-wealth households increased deposits relatively strongly compared to pre-pandemic levels, ...
 - ... but the increase in absolute terms is largely driven by high-wealth households.

Source: Experimental DWA. Change in deposit holdings between Q1 2020 und Q1 2021.

Survey Evidence – Bundesbank Online Panel Households (BOP-HH)

- Monthly online panel of individuals 16+ in Germany
- **Direct questions** on (perceived) effects of Corona on households' finances:
 - April 20, May 20, Dec 20, Jun 21: Have <u>you</u> experienced a loss of income or other financial losses (e.g. price losses, etc.) in connection with the coronavirus pandemic?
 - Nov 20: Why has your household's wage or salary income declined?
 - Nov 20: What would you say: Overall, how strongly has your household been affected financially by the coronavirus pandemic so far? (0-10)
 - April 20, May 20: Do you have or do you anticipate difficulties in covering your current expenditure in the near future due to the coronavirus pandemic?

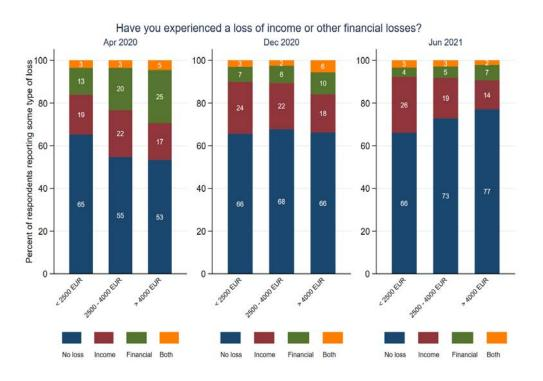
Some individuals experienced losses due to the pandemic



- At the onset of the pandemic in April 2020, about 42% of individuals reported experiencing some kind of income or financial losses
- The share decreased to about 28% in June 2021:
 - While the share of individuals reporting income losses was stable ...
 - ... the share of those reporting financial losses declined

Source: Bundesbank Online Panel Households (BOP-HH), several waves.

Particularly individuals from low income hhs are hit by income losses



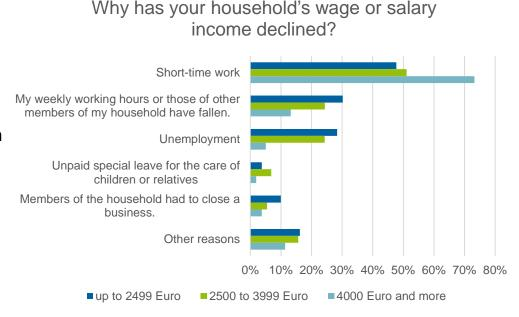
A break-down by income groups indicates:

- a. that **income losses** were particularly **concentrated** within low income households and accumulated over the crisis (April 2020: 19%; June 2021: 26%).
- that high income households have recovered some of the initial financial losses (April 2020: 25%; June 2021: 7%), e.g. because the stock market recovered.

Source: Bundesbank Online Panel Households (BOP-HH), several waves.

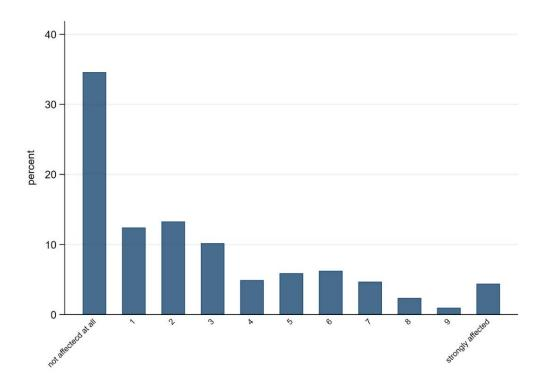
Why did <u>households</u> experience income losses as a result of the Corona pandemic?

- In November 2020 about 28% of households reported any loss due to Corona (low income: 28% middle: 29%, high: 26%)
- About 28% of low income households with income losses, report losing income due to becoming unemployed (only 7% of high income households).
- Income losses of most high income households attributable to "Kurzarbeit" and other reductions in working hours.



Source: Bundesbank Online Panel Households (BOP-HH), November 2020. Only collected from households with income losses. Multiple answers possible.

Financial impact of pandemic perceived as limited in 2020 by most hhs

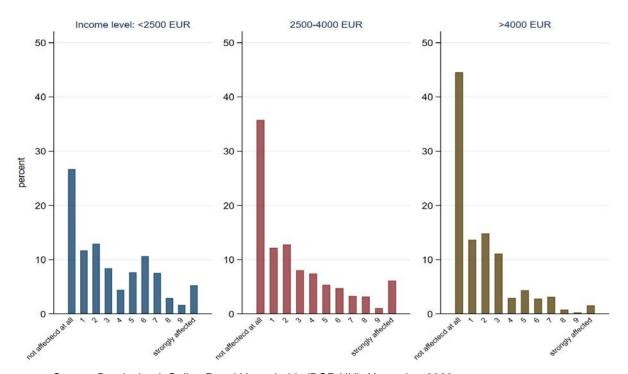


What would you say: Overall, how strongly has your household been affected financially by the coronavirus pandemic so far? (0-10)

- 35% of all households report no impact at all
- 40% report a small impact (1 to 4)
- **4%** very **severe impact** (10)

Source: Bundesbank Online Panel Households (BOP-HH), November 2020.

Financial impact differs by income level



Source: Bundesbank Online Panel Households (BOP-HH), November 2020.

A break-down by income groups indicates:

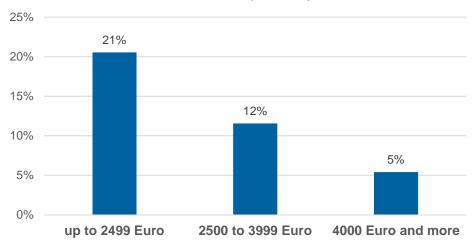
- a. A larger share of high income households reports no impact at all (45% vs 27%).
- b. The share of households that state to have been strongly affected by corona is larger in the low and medium income groups.

On impact in April and May 2020: 13% expect problems to cover their expenses in the next three months

Do you have or do you anticipate difficulties in covering your current expenditure in the near future due to the coronavirus pandemic?

- Only 13% of all households expecting problems to cover expenses
- Share decreases with income.

Share of individuals, anticipating difficulties in covering current expenditure of the next three months, April/May 2020



Source: Bundesbank Online Panel Households (BOP-HH), April and May 2020, pooled.

Summary and Conclusions

- Wealth and savings of households have overall increased during the pandemic, despite income and financial losses experienced by some households.
- The overall effect of the pandemic on inequality is still unclear, but we see differential effects on households with low and high income:
 - Wealthy households accumulated extra savings during the pandemic
 - High income households less affected by income losses than low income households
 - Income losses attributed to unemployment for low income households, and to "Kurzarbeit" for high income households
- With rising corona numbers and new "lockdown" measures it is unclear how these structures will evolve.

Thank you for your attention !